AGFA HEALTHCARE DICOM Conformance Statement

Workstation NX 2.0.8600 / 3.0.8600

Document No. 001355

Revision 1.0

Livelink NodeID: 32631858

When printed, this is NOT a controlled copy



Document Information

Service-related contact	All service-related contact information	http://www.agfa.com/en/he/support/support_service/index.jsp	
information worldwide	is available on this URL→		

Issued by: Agfa HealthCare SIV Connectivity Septestraat 27 B-2640 Mortsel Belgium

tel: 32 3 444 7588

email: connectivity@agfa.com

Agfa shall not be liable for errors contained herein or for incidental or consequential damages in connection with the furnishing, performance or use of this publication. Agfa reserves the right to revise this publication and to make changes to its content at any time, without obligation to notify any person or entity of such revisions and changes. This publication may only be used in connection with the promotion, sales, installation and use of Agfa equipment.

Copyright © May, 11 Agfa HealthCare All rights reserved



Conformance Statement Overview

NX 2.0.8600/3.0.8600 implements the necessary DICOM services to facilitate receiving of unprocessed images from an AGFA CR/DR Modality, performing image processing and sending the processed images to a remote storage or print device over a Medical Imaging Systems network. NX 2.0.8600/3.0.8600 may also acquire patient information from a Radiology Information System (RIS) for use in identifying processed images.

The table below provides an overview of the network services supported by NX 2.0.8600/3.0.8600.

Table 1.1-1: Network Services Supported

SOP Classes	User of Service (SCU)	Provider of Service (SCP)
Transfer		
Computed Radiography Image Storage	Yes	No
Digital X-Ray Image Storage – For Presentation	Option	No
Digital X-Ray Image Storage – For Processing	Option	No
Grayscale Softcopy Presentation State Storage SOP Class	Yes	No
Digital Mammography Image Storage – For Presentation	Option	No
Digital Mammography Image Storage – For Processing	Option	No
X-Ray Radiation Dose SR Storage	Yes	No
Workflow Management		
Storage Commitment Push Model SOP Class	Yes	No
Modality Performed Procedure Step SOP Class	Option	No
Modality Worklist Information Model – FIND	Option	No
Print Management		
Basic Grayscale Print Management Meta SOP Class	Yes	No
Basic Film Session SOP Class	Yes	No
Basic Film Box SOP Class	Yes	No
Basic Grayscale Image Box SOP Class	Yes	No
Printer SOP Class	Yes	No
Print Job SOP Class	Yes	No
Presentation LUT SOP Class	Yes	No

NX 2.0.8600/3.0.8600 supports Media Services.

Table 1.1-2: Media Services Supported

Media Storage Application Profile	Write Files (FSC or FSU)	Read Files (FSR)	
Compact Disk - Recordable			
General Purpose CD-R/DVD	Yes	No	



Table of Contents

1 Introduction	7
1.1 Revision Record	7
1.2 Purpose and Intended Audience of this Document	
1.3 General Remarks	
1.3.1 Integration and Validation Activities	7
1.3.2 Future Evolution	7
1.4 Acronyms and Abbreviations	8
1.5 Related Documents	8
2 Networking	9
2.1 Implementation Model	
2.1.1 Application Data Flow Diagram	9
2.1.2 Functional Definitions of AE's	10
2.1.2.1 Functional Definition of DICOM Store Application Entity	
2.1.2.2 Functional Definition of DICOM Print Application Entity	10
2.1.2.3 Functional Definition of RIS Application Entity	
2.1.2.3.1 DICOM Modality Worklist	
2.1.2.3.2 DICOM Modality Worklist query on Accession Number	10
2.1.2.4 Functional Definition of MPPS Application Entity	
2.1.3 Sequencing of Real World Activities	
2.2 AE Specifications	
2.2.1 DICOM Store Application Entity Specification	
2.2.1.1 SOP Classes Supported	
2.2.1.2 Association Establishment Policies	
2.2.1.2.1 General	
2.2.1.2.2 Number of Associations	
2.2.1.2.3 Asynchronous Nature	
2.2.1.2.4 Implementation Identifying Information	
2.2.1.3 Association Initiation Policies	
2.2.1.3.1 Activity – Send Images	
2.2.1.3.1.1 Description and Sequencing of Activity	
2.2.1.3.1.2 Proposed Presentation Contexts	
2.2.1.3.1.3 SOP Specific Conformance	
2.2.1.4 Association Acceptance Policies	
2.2.1.4.1 Receive Storage Commitment Response	
2.2.1.4.1.1 Description and Sequencing of Activity	
2.2.1.4.1.3 SOP Specific Conformance – Storage Commitment SOP Class	20
(1.2.840.10008.1.20.1)	20
2.2.1.4.1.4 SOP Specific Conformance – Verification SOP Class	0
(1.2.840.10008.1.1) 30	
2.2.2 DICOM Print Application Entity Specification	31
2.2.2.1 SOP Classes Supported	31
2.2.2.2 Association Establishment Policies	
2.2.2.2.1 General	
2.2.2.2.2 Number of Associations	31
2.2.2.2.3 Asynchronous Nature	
2.2.2.2.4 Implementation Identifying Information	32
2.2.2.3 Association Initiation Policies	32
2.2.2.3.1 Activity – Print Images	32



2.2.2.3.1.1	Description and Sequencing of Activity	
2.2.2.3.1.2	Proposed Presentation Contexts	34
2.2.2.3.1.3	SOP Specific Conformance - Basic Grayscale Print Management	
Meta SOP C		
2.2.2.3.1.4	SOP Specific Conformance Print Job SOP Class	
	008.5.1.1.14)	39
2.2.2.3.1.5	SOP Specific Conformance Presentation LUT SOP Class	
	008.5.1.1.23)	41
2.2.2.3.1.6	SOP Specific Conformance Verification SOP Class	
(1.2.840.100		
2.2.3	RIS Application Entity Specification	42
2.2.3.1	SOP Classes Supported	42
2.2.3.2	Association Establishment Policies	42
2.2.3.2.1	General	42
2.2.3.2.2	Number of Associations	
2.2.3.2.3	Asynchronous Nature	
2.2.3.2.4	Implementation Identifying Information	
2.2.3.3	Association Initiation Policies	
2.2.3.3.1	Activity – Query RIS	
2.2.3.3.1.1	Description and Sequencing of Activity	
2.2.3.3.1.2	Proposed Presentation Contexts	43
2.2.3.3.1.3	SOP Specific Conformance – Modality Worklist SOP Class	
	008.5.1.4.31)	
2.2.3.4	User defined fields	
2.2.4	MPPS Application Entity Specification	
2.2.4.1	SOP Classes Supported	
2.2.4.2	Association Establishment Policies	48
2.2.4.2.1	General	48
2.2.4.2.2	Number of Associations	
2.2.4.2.3	Asynchronous Nature	
2.2.4.2.4	Implementation Identifying Information	
	Association Initiation Policies	
2.2.4.3		
2.2.4.3.1	Activity – Acquire Images	
2.2.4.3.1.1	Description and Sequencing of Activity	
2.2.4.3.1.2	Proposed Presentation Contexts	
2.2.4.3.1.3	SOP Specific Conformance – MPPS (1.2.840.10008.3.1.2.3.3)	
	twork Interfaces	
2.3.1	Physical Medium Support	
2.3.2	Additional Protocols	54
2.4 Cc	nfiguration	
2.4.1	AE Title/ Presentation Address Mapping	55
2.4.1.1	Local AE Titles	
2.4.1.2	Remote AE Title/ Presentation Address Mapping	
2.4.1.2.1	Storage	
2.4.1.2.1.1	Archive options	
2.4.1.2.2	RIS	
2.4.1.2.2.1	Configuration of a RIS	
2.4.1.2.2.1	Configuration of RIS Mapping	
2.4.1.2.3	,, ,	
	MPPS	
2.4.1.2.4	Printing	
2.4.2	Queue Management & Job description	
2.4.2.1	DICOM Store AE	
2.4.2.1.1	Queue description	
2.4.2.1.2	Job description	60
2.4.2.2	DICOM Print AE	60
2.4.3	Parameters	60



3	Media Interchange	63
3.1	Implementation Model	63
3.1.2	Functional Definition of AEs	63
3.1.3	Sequencing of Real World Activities	63
3.1.4	File Meta Information for Implementation Class and Version	64
3.2	AE Specifications	
3.2.1	Offline-Media Application Entity Specification	64
3.2.1.		
3.2.1.	1.1 Real World Activity - Export to CD-R	64
3.2.1.	1.1.1 Media Storage Application Profile	65
3.3	Media Configuration	66
		07
4	Support for Extended Character Sets	67
5	Security	68
	,	
5.1	Security Profiles	
5.2	Association Level Security	
5.3	Application Level Security	68
6	Annexes	69
6.1	IOD Contents	69
6.1.1	Created SOP Instances	69
6.1.1.	1 Common Modules	69
6.1.1.2	2 CR	74
6.1.1.2	2.1 CR Image IOD	74
6.1.1.2	2.2 CR Modules	75
6.1.1.3	3 DX	76
6.1.1.3	3.1 DX Image IOD	76
6.1.1.3	3.2 DX Modules	77
6.1.1.4	4 MG	81
6.1.1.4	4.1 MG Image IOD	81
6.1.1.4	4.2 MG Modules	82
6.1.1.	5 GSPS	82
6.1.1.	5.1 GSPS IOD	82
6.1.1.	5.2 GSPS Modules	83
6.1.1.6	6 X-Ray Radiation Dose SR Storage	85
6.1.1.6		
6.1.1.0	6.2 X-Ray Radiation Dose SR Modules	86
6.2	Attribute Mapping	95
6.3	Grayscale Image Consistency	96
6.4	Veterinary Extensions	97



1 INTRODUCTION

1.1 Revision Record

Dicom Conformance Statement NX 2.0.8600/3.0.8600		
Revision Number Date		Reason for Change
0.1	2011-03-22	Draft version
1.0	2011-04-01	Initial version

1.2 Purpose and Intended Audience of this Document

This document is a DICOM Conformance Statement for the DICOM Services of the *NX* 2.0.8600/3.0.8600 product. It is written according to part PS 3.2 of Digital Imaging and Communications in Medicine (DICOM) 3.0, NEMA PS 3.1-3.16, 2008.

The user of this document is involved with system integration and/or software design. We assume that the reader is familiar with the terminology and concepts that are used in the DICOM 3.0 standard and the IHE Technical Framework.

Readers not familiar with DICOM 3.0 terminology should first read the appropriate parts of the DICOM standard itself, prior to reading this conformance statement.

Although the use of this conformance statement in conjunction with the DICOM 3.0 standard is intended to facilitate communication with Agfa ADC imaging equipment, it is not sufficient to guarantee, by itself, the inter-operation of the connection.

1.3 General Remarks

1.3.1 Integration and Validation Activities

The integration of any device into a system of interconnected devices goes beyond the scope of the DICOM 3.0 standard and this conformance statement when interoperability is desired. The responsibility for analyzing the applications requirements and developing a solution that integrates the Agfa equipment with other vendors' systems is the user's responsibility and should not be underestimated.

In some circumstances it might be necessary to perform a validation to make sure that functional interoperability between the Agfa equipment and non-Agfa devices works as expected. The user should ensure that any non-Agfa provider accepts responsibility for any validation required for their connection with the Agfa equipment.

1.3.2 Future Evolution

As the DICOM 3.0 standard evolves to meet the user's growing requirements and to incorporate new features and technologies, Agfa will follow the evolution of the standard. This evolution of the standard may require changes to devices that have implemented DICOM 3.0. The user should ensure that any non-Agfa provider, who connects with Agfa devices, also plans for future evolution of the DICOM standard. A refusal to do so may result in the loss of functionality and/or connectivity between the different products.



1.4 Acronyms and Abbreviations

Definitions, terms and abbreviations used in this document are defined within the different parts of the DICOM standard. Abbreviations and terms are as follows:

AE DICOM Application Entity
AET Application Entity Title

ACSE Association Control Service Element

CD-R Compact Disk Recordable

DICOM Digital Imaging and Communications in Medicine

FSC File-Set Creator
FSU File-Set Updater
FSR File-Set Reader

GSDF Grayscale Standard Display Function
GSPS Grayscale Softcopy Presentation State

IE Information Entity

IOD (DICOM) Information Object Definition
ISO International Standard Organization

LUT Lookup Table

MPPS Modality Performed Procedure Step
MSPS Modality Scheduled Procedure Step

PDU DICOM Protocol Data Unit

SCU DICOM Service Class User (DICOM client)
SCP DICOM Service Class Provider (DICOM server)

SOP DICOM Service-Object Pair

SR Structured Report
UID Unique Identifier

VR Value Representation

1.5 Related Documents

- > ACR-NEMA Digital Imaging and Communications in Medicine (DICOM) V3.0.2009.
- ➤ IHE Radiology Technical Framework Revision 10 Final Text, February 2011.



2 NETWORKING

2.1 Implementation Model

2.1.1 Application Data Flow Diagram

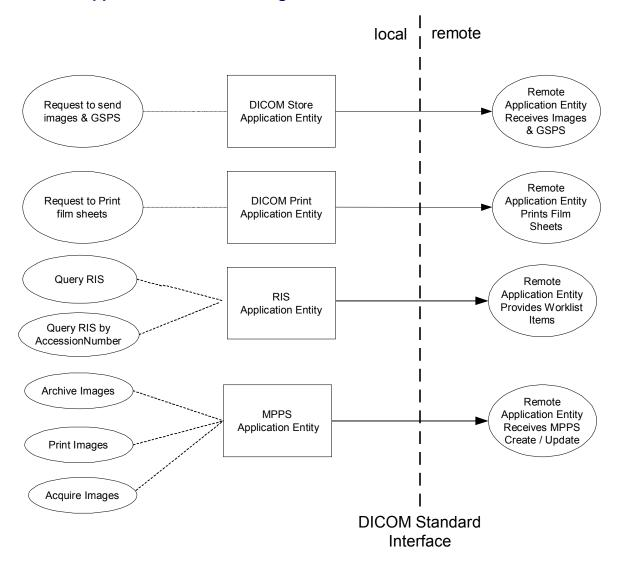


Figure 2.1-1: Functional Overview – Application Data Flow



2.1.2 Functional Definitions of AE's

2.1.2.1 Functional Definition of DICOM Store Application Entity

The DICOM Store Application Entity sends images and Presentation States to a remote AE (this can be a configured Archiving station, a diagnostic workstation ...). It is associated with the local real-world activity "Send Images & GSPS". If Storage Commitment is configured for the archive destination, the DICOM Store AE will request Storage Commitment and a job will only be marked as successful when the commitment is successfully obtained. An image that has been successfully sent to an archive cannot be sent to that archive again.

2.1.2.2 Functional Definition of DICOM Print Application Entity

The DICOM Print Application Entity prints images on a remote AE (a configured Printer). It is associated with the local real-world activity "Request to print film sheets". A job will only be marked as "successful" when the sheet is successfully printed.

2.1.2.3 Functional Definition of RIS Application Entity

The RIS Application Entity receives Worklist information from a remote AE. It is associated with the local real-world activity "Query RIS". This can be triggered manually by clicking the "Query RIS" button or triggered automatically at a specified interval. When properly configured, the RIS can also be gueried by Accession Number.

The RIS query can be configured in different ways (for the possible configurations, see § 2.4.1.2.2.1). The two that are relevant for DICOM are described in the following paragraphs:

2.1.2.3.1 DICOM Modality Worklist

The use of DICOM Modality Worklist (DMWL) queries the RIS by means of query keys. The query keys can be changed by the user in the configuration tool (see § $\underline{2.4.1.2.2.1}$). Based on these keys, the worklist will be populated during the next RIS query.

2.1.2.3.2 DICOM Modality Worklist guery on Accession Number

By querying by Accession Number, only the worklist items that contain the specified Accession Number are returned. These results are parsed, mapped and shown as a Worklist.

2.1.2.4 Functional Definition of MPPS Application Entity

The MPPS Application Entity sends MPPS information to a remote AE when MPPS reporting is configured. The local real-world activities "Acquire Images", "Archive Images" and "Print Images" can trigger the creation of an MPPS instance. This can also be done by adding a new SOP Instance UID to an MPPS, by adding a Dose to an MPPS or by adding a Print Sheet to a MPPS. The local real-world activity "Close Session" or the modification of the session's Accession Number will complete the MPPS. This happens completely automatically and no user intervention is possible.



2.1.3 Sequencing of Real World Activities

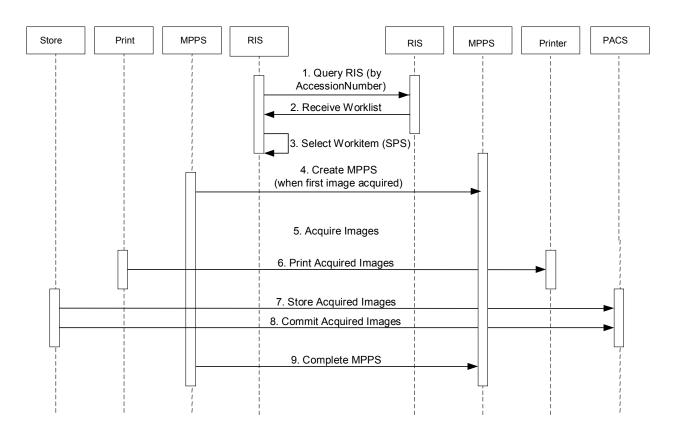


Figure 2.1-2: sequencing constraints

Under normal scheduled workflow conditions the sequencing constraints illustrated in Figure 2.1-2 apply:

- 1. Query RIS
- 2. Receive Worklist
- 3. Select Work item
- 4. Create MPPS
- 5. Acquire Images
- 6. Print Acquired Images
- 7. Store Acquired Images (+ GSPS)
- 8. Commit Acquired Images
- 9. Finalize MPPS



10 May, 2011

2.2 AE Specifications

Agfa HealthCare

2.2.1 DICOM Store Application Entity Specification

2.2.1.1 SOP Classes Supported

This Application Entity provides Standard Conformance to the following SOP Class(es):

Table 2.2-1: SOP Class(es) for the DICOM Store Application Entity

SOP Class Name	SOP Class UID	SCU	SCP
Computed Radiography Image Storage	1.2.840.10008.5.1.4.1.1.1	Yes	No
Digital X-ray Image Storage – for presentation	1.2.840.10008.5.1.4.1.1.1.1	Yes	No
Digital X-ray Image Storage – for processing	1.2.840.10008.5.1.4.1.1.1.1	Yes	No
Digital Mammography Image Storage – For Presentation	1.2.840.10008.5.1.4.1.1.1.2	Yes	No
Digital Mammography Image Storage – For Processing	1.2.840.10008.5.1.4.1.1.2.1	Yes	No
Grayscale Softcopy Presentation State Storage SOP Class	1.2.840.10008.5.1.4.1.1.11.1	Yes	No
X-Ray Radiation Dose SR Storage	1.2.840.10008.5.1.4.1.1.88.67	Yes	No
Storage Commitment Push Model SOP Class	1.2.840.10008.1.20.1	Yes	No
Verification SOP Class	1.2.840.10008.1.1	Yes	Yes

2.2.1.2 Association Establishment Policies

2.2.1.2.1 **General**

The DICOM standard Application context is always proposed:

Table 2.2-2: DICOM Application Context

Application Context Name	1.2.840.10008.3.1.1.1
--------------------------	-----------------------

2.2.1.2.2 Number of Associations

NX 2.0.8600/3.0.8600 initiates one association at a time for each destination to which a transfer request is being processed in the active job queue list. Only one job per destination will be active at a time, the other remains pending until the active job for that destination is completed or failed. There can however be several simultaneous associations to different destinations.

Table 2.2-3: Number of Associations as an Association Initiator for DICOM Store AE

Maximum number of simultaneous associations initiated	1 per destination (32 max)
---	-------------------------------

Table 2.2-4: Number of Associations as an Association Acceptor for DICOM Store AE



2.2.1.2.3 Asynchronous Nature

Table 2.2-5: Asynchronous Nature as an Association Initiator for DICOM Store AE

Maximum number of outstanding asynchronous transactions	1
---	---

The DICOM Store AE allows a single outstanding operation on any association. Therefore, it does not support asynchronous operations window negotiation, other than the default as specified by the DICOM specification.

2.2.1.2.4 Implementation Identifying Information

Table 2.2-6: DICOM implementation Class and Version for DICOM Store AE

Implementation Class UID	1.3.51.0.1.3
Implementation Version Name	AGFA DTF1.0.XX ¹

2.2.1.3 Association Initiation Policies

2.2.1.3.1 Activity – Send Images

2.2.1.3.1.1 Description and Sequencing of Activity

A user can select an image and request it to be sent to a destination. The request is forwarded to the job queue and then processed. An image can also be sent automatically when closing an exam.

Note:

An image can only be sent to an archiving destination if it hasn't been archived there yet.

The DICOM Store AE is then invoked by the queue that is responsible for processing network archival tasks for a specific destination. The DICOM Store AE will attempt to initiate a new Association in order to issue a C-STORE request. If the job contains multiple images, then multiple C-STORE requests will be issued over the same Association. The association will be closed when the last image (or GSPS) is sent.

If the association cannot be opened, the job is set to a retry state. If after a configurable number of retries the job still fails, it is set to an error state ("Failed"). It can then be restarted by the user through the job control interface. If three successive jobs to a same destination fail, the queue for that destination will be stalled. It will retry to process the job three (3) more times. If this fails, the queue for that destination will be stalled for a longer time, meaning that it will only retry jobs to that destination every five (5) minutes.

When the association was rejected by the device due to a configuration issue, the queue for that device will be stalled when three (3) successive jobs experience a device failure.

If the Remote AE is configured to support Storage Commit, the DICOM Store AE will send a Storage Commit request (N-ACTION) over a new association and will then wait for an N-EVENT-REPORT. If the N-EVENT-REPORT does not arrive within the waiting period, the AE closes the association and assumes that a separate association will be set up for the N-



¹ XX is the build version number.

EVENT-REPORT. If this report does not arrive within a (configurable) amount of time, the job will be marked as FAILED.

NX 2.0.8600/3.0.8600 does not foresee additional logic when the system is shut down, regarding storage commitment time outs. In other words: when a storage commit reply does not reach NX 2.0.8600/3.0.8600 successfully, because NX 2.0.8600/3.0.8600 was/is down at that point in time, the job will time out and go to FAILED.

A possible sequence of iterations between the DICOM Store AE and an Image Manager is illustrated in Figure 2.2-1.

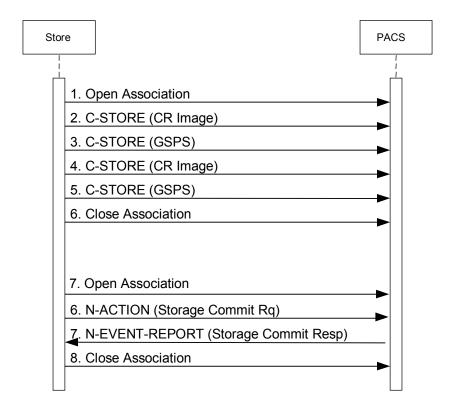


Figure 2.2-1: Example of a Storage AE Sequencing Diagram (with Storage Commit)



The DICOM Store AE may reject the association attempts as shown in the table below:

Table 2.2-7: Association Reject Reasons

Result	Response	Reason/Diag
The Dicom library refuses the association		SCU Device not known
The Dicom library refuses the association		Maximum number of association processing threads exceeded
The Dicom library refuses the association	A799	Dicom Library is not allowed to accept C-STORE commands from this device and therefore refuses the association.
The Dicom library refuses the association	A0102	SOP Class is not found back in the configuration.
The Dicom library refuses the association	A702	The Dicom library is unable to create the Dicom media file due to the fact that the disk is full.
The Dicom library refuses the association	A703	The Dicom library is unable to create the Dicom media file due to resource problems other than 'disk is full'.
The Dicom library refuses the association	A703	The Dicom library is unable to acquire the complete C-STORE request due to network problems.
The Dicom library refuses the association	A701	The Dicom library is unable to acquire the complete C-STORE request due to network problems (time-out while reading data from socket) ² .



² The time-out value is hard-coded in the Dicom library as being 60 seconds.

2.2.1.3.1.2 Proposed Presentation Contexts

Table 2.2-8: Presentation Contexts Proposed by DICOM Store AE

Presentation Context Table					
Abstract Syntax		Transfer Syntax		Role	Extended
Name	UID	Name List	UID List		Negotiation
CR Image Storage	1.2.840.10008. 5.1.4.1.1.1	JPEG LLNH1 Encoded (i.e. lossless)	1.2.840.10008.1.2.4.57	SCU	None
		JPEG LLNHF Encoded (i.e. lossless)	1.2.840.10008.1.2.4.70		
		JPEG Lossy 8 bit	1.2.840.10008.1.2.4. 50		
		JPEG Lossy 12 bit	1.2.840.10008.1.2.4.51		
		Implicit VR Little Endian	1.2.840.10008.1.2		
		Explicit VR Little Endian	1.2.840.10008.1.2.1		
Digital X-ray Image Storage –	1.2.840.10008. 5.1.4.1.1.1.1	JPEG LLNH1 Encoded (i.e. lossless)	1.2.840.10008.1.2.4.57	SCU	None
For Presentation		JPEG LLNHF Encoded (i.e. lossless)	1.2.840.10008.1.2.4.70		
		JPEG Lossy 8 bit	1.2.840.10008.1.2.4.50		
		JPEG Lossy 12 bit	1.2.840.10008.1.2.4.51		
		Implicit VR Little Endian	1.2.840.10008.1.2.1		
		Explicit VR Little Endian			
Digital X-ray Image Storage –	1.2.840.10008. 5.1.4.1.1.1.1	JPEG LLNH1 Encoded (i.e. lossless)	1.2.840.10008.1.2.4.57	SCU	None
For Processing		JPEG LLNHF Encoded (i.e. lossless)	1.2.840.10008.1.2.4.70		
		JPEG Lossy 8 bit	1.2.840.10008.1.2.4.50		
		JPEG Lossy 12 bit	1.2.840.10008.1.2.4.51		
		Implicit VR Little Endian	1.2.840.10008.1.2		
		Explicit VR Little Endian	1.2.840.10008.1.2.1		
Digital Mammography	1.2.840.10008. 5.1.4.1.1.1.2	JPEG LLNH1 Encoded (i.e. lossless)	1.2.840.10008.1.2.4.57	SCU	None
Image Storage – For Presentation		JPEG LLNHF Encoded (i.e. lossless)	1.2.840.10008.1.2.4.70		
		JPEG Lossy 8 bit	1.2.840.10008.1.2.4.50		
		JPEG Lossy 12 bit	1.2.840.10008.1.2.4.51		
		Implicit VR Little Endian	1.2.840.10008.1.2		
		Explicit VR Little Endian	1.2.840.10008.1.2.1		
Digital Mammography	1.2.840.10008. 5.1.4.1.1.2.1	JPEG LLNH1 Encoded (i.e. lossless)	1.2.840.10008.1.2.4.57	SCU	None
Image Storage – For Processing		JPEG LLNHF Encoded (i.e. lossless)	1.2.840.10008.1.2.4.70		
		JPEG Lossy 8 bit	1.2.840.10008.1.2.4. 50		
		JPEG Lossy 12 bit	1.2.840.10008.1.2.4.51		
		Implicit VR Little Endian	1.2.840.10008.1.2		
		Explicit VR Little Endian	1.2.840.10008.1.2.1		
X-Ray Radiation	1.2.840.10008.	Implicit VR Little Endian	1.2.840.10008.1.2	SCU	None
Dose SR Storage	5.1.4.1.1.88.67	Explicit VR Little Endian	1.2.840.10008.1.2.1		



10 May, 2011

Presentation Context Table					
Abstract Syntax		Transfer Syntax		Role	Extended
Name	UID	Name List	UID List		Negotiation
Grayscale Softcopy Presentation State Storage SOP Class	1.2.840.10008. 5.1.4.1.1.11.1	Implicit VR Little Endian Explicit VR Little Endian	1.2.840.10008.1.2 1.2.840.10008.1.2.1	SCU	None
Storage Commitment Push Model SOP Class	1.2.840.10008. 1.20.1	Implicit VR Little Endian	1.2.840.10008.1.2	SCU	None
Verification SOP Class	1.2.840.10008. 1.1	Implicit VR Little Endian	1.2.840.10008.1.2	SCU	None

Depending on the configuration of NX 2.0.8600/3.0.8600, either the CR Image Storage, the Digital X-ray Image Storage – for processing or the Digital X-ray Image Storage – for presentation, the Digital Mammography Image Storage – For Presentation or the Digital Mammography Image Storage – For Processing will be proposed.

The Grayscale Softcopy Presentation State Storage SOP Class and the Storage Commitment Push Model SOP Class will only be proposed if configured.

2.2.1.3.1.3 SOP Specific Conformance

2.2.1.3.1.3.1 Image & Presentation State Storage

2.2.1.3.1.3.1.1 Computed Radiography Image Storage SOP Class (1.2.840.10008.5.1.4.1.1.1)

The Computed Radiography Image Storage SOP class is a Storage Standard SOP Class that uses the CR IOD (§ 6.1.1.2.1).

2.2.1.3.1.3.1.2 Digital X-ray Image Storage – for presentation SOP Class (1.2.840.10008.5.1.4.1.1.1)

The Digital X-Ray Image Storage - For Presentation SOP Class uses the DX IOD ($\S6.1.1.3.1$) with an Enumerated Value of FOR PRESENTATION for Presentation Intent Type (0008, 0068).

2.2.1.3.1.3.1.3 Digital X-ray Image Storage – for processing SOP Class (1.2.840.10008.5.1.4.1.1.1)

The Digital X-Ray Image Storage - For Processing SOP Class uses the DX IOD (§6.1.1.3.1) with an Enumerated Value of FOR PROCESSING for Presentation Intent Type (0008, 0068).

As a SCU of the Digital X-Ray Image Storage - For Processing SOP Class, it also supports the Digital X-Ray Image Storage - For Presentation SOP Class.

2.2.1.3.1.3.1.4 Digital Mammography Image Storage – for presentation SOP Class (1.2.840.10008.5.1.4.1.1.1.2)

The Digital Mammography Image Storage - For Presentation SOP Class uses the MG IOD (§6.1.1.4.1) with an Enumerated Value of FOR PRESENTATION for Presentation Intent Type (0008, 0068).



2.2.1.3.1.3.1.5 Digital Mammography Image Storage – for processing SOP Class (1.2.840.10008.5.1.4.1.1.1.2.1)

The Digital Mammography Image Storage - For Processing SOP Class uses the MG IOD (§6.1.1.4.1) with an Enumerated Value of FOR PROCESSING for Presentation Intent Type (0008, 0068).

2.2.1.3.1.3.1.6 Grayscale Softcopy Presentation State Storage SOP Class (1.2.840.10008.5.1.4.1.1.11)

The Grayscale Softcopy Presentation State Storage SOP Class extends the functionality of the Storage Service class to add the ability to convey an intended presentation state or record an existing presentation state.

It includes capabilities for specifying:

- the output grayscale space in P-Values
- grayscale contrast transformations including modality and VOI LUT
- selection of the area of the image to display
- image and display relative annotations, including graphics, text and overlays

Note:

A GSPS always refers to exactly one (1) image. Since re-sending an image is prohibited in NX 2.0.8600/3.0.8600, an archived image can also have maximally one (1) GSPS that refers to it.

Depending on the configured SOP class to be used (CR (§ 2.2.1.3.1.3.1.1), DX for presentation (§2.2.1.3.1.3.1.2) or MG for presentation (§ 2.2.1.3.1.3.1.4) annotations and shutters are stored in the GSPS or burned in the image as described in the following table:

Table 2.2-9: Use of GSPS vs. Burning in the image

	CR	
	DX for presentation	DX for processing
	MG for presentation	
Image	Processed pixels	
(processing,W/L,collimation)	+	RAW pixels
	LUTs	
Annotations	GSPS or Burned in	
Shutters	GSPS or	
	when GSPS is not used:	
	In case of CR the shutter is burned into the Pixel data.	
	In case of DX and MG the shutter is described in the shutter module of the image header.	Ignored
Zoom	GSPS or discarded	
Markers	Always burned in	

The following paragraphs describe into detail how each annotation is embedded in the GSPS:



2.2.1.3.1.3.1.6.1 Text

Text text text text

Graphic Layer Module

(0070,0060)	Graphic Layer Sequence	
(0070,0002)	>Graphic Layer	ID123
(0070,0068)	>Graphic Layer Description	Text

Graphic Annotation Module

(0070,0001)	Graphic Annotation Sequence	
(0070,0002)	> Graphic Layer	ID123
(0070,0008)	> Text Object Sequence	
(0070,0003)	>> Bounding box annotation units	PIXEL
(0070,0004)	>> Anchor Point Annotation Units	-
(0070,0006)	>> Unformatted Text Value	[value]
(0070,0010)	>> Bounding Box Top Left Hand Corner	[value]
(0070,0011)	>> Bounding Box Top Right Hand Corner	[value]
(0070,0012)	>> Bounding Box Text Horizontal Justification	LEFT
(0070,0014)	>> Anchor Point	-
(0070,0015)	>> Anchor Point Visibility	-

2.2.1.3.1.3.1.6.2 Arrow

A text is foreseen for each arrow, but it may be an empty string. The arrow consists of two polylines.

Graphic Layer Module

(0070,0060)	Graphic Layer Sequence	
(0070,0002)	>Graphic Layer	ID
(0070,0068)	>Graphic Layer Description	Arrow

(0070,0001)	Graphic Annotation Sequence	
(0070,0002)	> Graphic Layer	[ID of the corresponding layer]
(0070,0008)	> Text Object Sequence	
(0070,0003)	>> Bounding box annotation units	PIXEL
(0070,0004)	>> Anchor Point Annotation Units	PIXEL
(0070,0006)	>> Unformatted Text Value	[value]
(0070,0010)	>> Bounding Box Top Left Hand Corner	[value]
(0070,0011)	>> Bounding Box Top Right Hand Corner	[value]
(0070,0012)	>> Bounding Box Text Horizontal Justification	LEFT
(0070,0014)	>> Anchor Point	[value of arrow point]
(0070,0015)	>> Anchor Point Visibility	N
(0070,0009)	> Graphic Object Sequence	
Arrow line		
(0070,0005)	>> Graphic Annotation Units	PIXEL
(0070,0020)	>> Graphic Dimensions	2
(0070,0021)	>> Number of Graphic Points	2
(0070,0022)	>> Graphic Data	[values]
(0070,0023)	>> Graphic Type	POLYLINE
(0070,0024)	>> Graphic Filled	-
Arrow point		
(0070,0005)	>> Graphic Annotation Units	PIXEL
(0070,0020)	>> Graphic Dimensions	2
(0070,0021)	>> Number of Graphic Points	3
(0070,0022)	>> Graphic Data	[values]
(0070,0023)	>> Graphic Type	POLYLINE
(0070,0024)	>> Graphic Filled	-



2.2.1.3.1.3.1.6.3 Rectangle

A rectangle is always provided with a corresponding text (for measurements). If the text is moved by the operator, an extra text object is added to the GSPS.

Graphic Layer Module

(0070,0060)	Graphic Layer Sequence	
(0070,0002)	>Graphic Layer	ID
(0070,0068)	>Graphic Layer Description	Rectangle or Rectangle_SAL

Graphic Annotation Module

(0070,0001)	Graphic Annotation Sequence	
(0070,0002)	> Graphic Layer	[ID of the corresponding layer]
(0070,0008)	> Text Object Sequence	
(0070,0003)	>> Bounding box annotation units	PIXEL
(0070,0004)	>> Anchor Point Annotation Units	-
(0070,0006)	>> Unformatted Text Value	[value]
(0070,0010)	>> Bounding Box Top Left Hand Corner	[value]
(0070,0011)	>> Bounding Box Top Right Hand Corner	[value]
(0070,0012)	>> Bounding Box Text Horizontal Justification	LEFT
(0070,0014)	>> Anchor Point	-
(0070,0015)	>> Anchor Point Visibility	-
(0070,0009)	> Graphic Object Sequence	
(0070,0005)	>> Graphic Annotation Units	PIXEL
(0070,0020)	>> Graphic Dimensions	2
(0070,0021)	>> Number of Graphic Points	5
(0070,0022)	>> Graphic Data	[values]
(0070,0023)	>> Graphic Type	POLYLINE
(0070,0024)	>> Graphic Filled	N

2.2.1.3.1.3.1.6.4 Circle

A circle is always provided with a corresponding text (for measurements). If the text is moved by the operator, an extra text object is added to the GSPS.

Graphic Layer Module

(0070,0060)	Graphic Layer Sequence	
(0070,0002)	>Graphic Layer	ID
(0070,0068)	>Graphic Layer Description	Circle

(0070,0001)	Graphic Annotation Sequence	
(0070,0002)	> Graphic Layer	[ID of the corresponding layer]
(0070,0008)	> Text Object Sequence	
(0070,0003)	>> Bounding box annotation units	PIXEL
(0070,0004)	>> Anchor Point Annotation Units	-
(0070,0006)	>> Unformatted Text Value	[value]
(0070,0010)	>> Bounding Box Top Left Hand Corner	[value]
(0070,0011)	>> Bounding Box Top Right Hand Corner	[value]
(0070,0012)	>> Bounding Box Text Horizontal Justification	LEFT
(0070,0014)	>> Anchor Point	-
(0070,0015)	>> Anchor Point Visibility	-
(0070,0009)	> Graphic Object Sequence	
(0070,0005)	>> Graphic Annotation Units	PIXEL
(0070,0020)	>> Graphic Dimensions	2
(0070,0021)	>> Number of Graphic Points	2
(0070,0022)	>> Graphic Data	[values]
(0070,0023)	>> Graphic Type	CIRCLE
(0070,0024)	>> Graphic Filled	N



2.2.1.3.1.3.1.6.5 Polygon

A polygon is always provided with a corresponding text (for measurements). If the text is moved by the operator, an extra text object is added to the GSPS.

Graphic Layer Module

(0070,0060)	Graphic Layer Sequence	
(0070,0002)	>Graphic Layer	ID
(0070,0068)	>Graphic Layer Description	Polygon

Graphic Annotation Module

(0070,0001)	Graphic Annotation Sequence	
(0070,0002)	> Graphic Layer	[ID of the corresponding layer]
(0070,0008)	> Text Object Sequence	
(0070,0003)	>> Bounding box annotation units	PIXEL
(0070,0004)	>> Anchor Point Annotation Units	-
(0070,0006)	>> Unformatted Text Value	[value]
(0070,0010)	>> Bounding Box Top Left Hand Corner	[value]
(0070,0011)	>> Bounding Box Top Right Hand Corner	[value]
(0070,0012)	>> Bounding Box Text Horizontal Justification	LEFT
(0070,0014)	>> Anchor Point	-
(0070,0015)	>> Anchor Point Visibility	-
(0070,0009)	> Graphic Object Sequence	
(0070,0005)	>> Graphic Annotation Units	PIXEL
(0070,0020)	>> Graphic Dimensions	2
(0070,0021)	>> Number of Graphic Points	[value]
(0070,0022)	>> Graphic Data	[values]
(0070,0023)	>> Graphic Type	POLYLINE
(0070,0024)	>> Graphic Filled	N

2.2.1.3.1.3.1.6.6 Freehand

Graphic Layer Module

(0070,0060)	Graphic Layer Sequence	
(0070,0002)	>Graphic Layer	ID
(0070,0068)	>Graphic Layer Description	Freehand

(0070,0001)	Graphic Annotation Sequence	
(0070,0002)	> Graphic Layer	[ID of the corresponding layer]
(0070,0008)	> Text Object Sequence	
(0070,0003)	>> Bounding box annotation units	PIXEL
(0070,0004)	>> Anchor Point Annotation Units	-
(0070,0006)	>> Unformatted Text Value	[value]
(0070,0010)	>> Bounding Box Top Left Hand Corner	[value]
(0070,0011)	>> Bounding Box Top Right Hand Corner	[value]
(0070,0012)	>> Bounding Box Text Horizontal Justification	LEFT
(0070,0014)	>> Anchor Point	-
(0070,0015)	>> Anchor Point Visibility	-
(0070,0009)	> Graphic Object Sequence	
(0070,0005)	>> Graphic Annotation Units	PIXEL
(0070,0020)	>> Graphic Dimensions	2
(0070,0021)	>> Number of Graphic Points	[value]
(0070,0022)	>> Graphic Data	[values]
(0070,0023)	>> Graphic Type	INTERPOLATED
(0070,0024)	>> Graphic Filled	N



2.2.1.3.1.3.1.6.7 Line

A line consists of two parts: the actual line, and a small line indicating the middle point of the line:



Graphic Layer Module

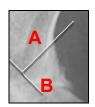
(0070,0060)	Graphic Layer Sequence	
(0070,0002)	>Graphic Layer	ID
(0070,0068)	>Graphic Layer Description	Line

Graphic Annotation Module

(0070,0001)	Graphic Annotation Sequence	
(0070,0002)	> Graphic Layer	[ID of the corresponding layer]
(0070,0009)	> Graphic Object Sequence	
Item for the actual lin	ne	
(0070,0005)	>> Graphic Annotation Units	PIXEL
(0070,0020)	>> Graphic Dimensions	2
(0070,0021)	>> Number of Graphic Points	2
(0070,0022)	>> Graphic Data	[values]
(0070,0023)	>> Graphic Type	POLYLINE
(0070,0024)	>> Graphic Filled	-
Item for the indication	n of the middle	
(0070,0005)	>> Graphic Annotation Units	PIXEL
(0070,0020)	>> Graphic Dimensions	2
(0070,0021)	>> Number of Graphic Points	2
(0070,0022)	>> Graphic Data	[values]
(0070,0023)	>> Graphic Type	POLYLINE
(0070,0024)	>> Graphic Filled	-

2.2.1.3.1.3.1.6.8 Perpendicular

A perpendicular also consists of two lines A and B, as illustrated in the example below:



Graphic Layer Module

(0070,0060)	Graphic Layer Sequence	
(0070,0002)	>Graphic Layer	ID
(0070,0068)	>Graphic Layer Description	Perpendicular

(0070,0001)	Graphic Annotation Sequence	
(0070,0002)	> Graphic Layer	[ID of the corresponding layer]
(0070,0009)	> Graphic Object Sequence	
Item for the first lin	e (A)	
(0070,0005)	>> Graphic Annotation Units	PIXEL
(0070,0020)	>> Graphic Dimensions	2
(0070,0021)	>> Number of Graphic Points	2
(0070,0022)	>> Graphic Data	[values]
(0070,0023)	>> Graphic Type	POLYLINE
(0070,0024)	>> Graphic Filled	-



(0070,0001)	Graphic Annotation Sequence		
Item for the second li	Item for the second line (B)		
(0070,0005)	>> Graphic Annotation Units	PIXEL	
(0070,0020)	>> Graphic Dimensions	2	
(0070,0021)	>> Number of Graphic Points	2	
(0070,0022)	>> Graphic Data	[values]	
(0070,0023)	>> Graphic Type	POLYLINE	
(0070,0024)	>> Graphic Filled	-	

2.2.1.3.1.3.1.6.9 Calibration ruler

The calibration ruler is displayed at the side of the image and is the result of a calibration action of the operator.

It consists out of a ruler (constructed using several lines) and some text.

Graphic Layer Module

(0070,0060)	Graphic Layer Sequence	
(0070,0002)	>Graphic Layer	ID
(0070,0068)	>Graphic Layer Description	Calibration Ruler

Graphic Annotation Module


(0070,0001) Graphic Annotation Sequence					
(0070,0002)	> Graphic Layer	[ID of the corresponding layer]			
(0070,0008)	> Text Object Sequence				
(0070,0003)	>> Bounding box annotation units	PIXEL			
(0070,0004)	>> Anchor Point Annotation Units	-			
(0070,0006)	>> Unformatted Text Value	[value]			
(0070,0010)	>> Bounding Box Top Left Hand Corner	[value]			
(0070,0011)	>> Bounding Box Top Right Hand Corner	[value]			
(0070,0012)	>> Bounding Box Text Horizontal Justification	LEFT			
(0070,0014)	>> Anchor Point	-			
(0070,0015)	>> Anchor Point Visibility	-			
(0070,0009)	> Graphic Object Sequence				
First ruler line					
(0070,0005)	>> Graphic Annotation Units	PIXEL			
(0070,0020)	>> Graphic Dimensions	2			
(0070,0021)	>> Number of Graphic Points	2			
(0070,0022)	>> Graphic Data	[values]			
(0070,0023)	>> Graphic Type	CIRCLE			
(0070,0024)	>> Graphic Filled	N			

2.2.1.3.1.3.1.6.10 Angle

An angle measurement is a combination of 2 lines and 2 short lines, with 2 angle texts.



Page 23 of 97



Graphic Layer Module

(0070,0060)	Graphic Layer Sequence	
(0070,0002)	>Graphic Layer	ID
(0070,0068)	>Graphic Layer Description	Angle

Graphic Annotation Module

(0070,0001)	Graphic Annotation Sequence	
(0070,0002)	> Graphic Layer	[ID of the corresponding layer]
(0070,0008)	> Text Object Sequence	-> 2 texts for the degrees
(0070,0009)	> Graphic Object Sequence	Long line 1
		Long line 2
		Small middle line 1
		Small middle line 2

2.2.1.3.1.3.1.6.11 Distance

A distance is composed of a line with a text value.

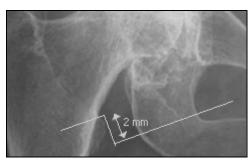
Graphic Layer Module

(0070,0060)	Graphic Layer Sequence	
(0070,0002)	>Graphic Layer	ID
(0070,0068)	>Graphic Layer Description	Distance

(0070,0001)	Graphic Annotation Sequence		
(0070,0002)	> Graphic Layer [ID of the corresponding		
(0070,0008)	> Text Object Sequence	-> used for the distance text	
(0070,0009)	> Graphic Object Sequence		
Item for the actual line	e		
(0070,0005)	>> Graphic Annotation Units	PIXEL	
(0070,0020)	>> Graphic Dimensions	2	
(0070,0021)	>> Number of Graphic Points	2	
(0070,0022)	>> Graphic Data	[values]	
(0070,0023)	>> Graphic Type	POLYLINE	
(0070,0024)	>> Graphic Filled	-	
Items for the ruler (cfr	. Calibration ruler)		
(0070,0005)	>> Graphic Annotation Units	PIXEL	
(0070,0020)	>> Graphic Dimensions	2	
(0070,0021)	>> Number of Graphic Points	2	
(0070,0022)	>> Graphic Data [values]		
(0070,0023)	>> Graphic Type	POLYLINE	
(0070,0024)	>> Graphic Filled	-	



2.2.1.3.1.3.1.6.12 Leg Length Difference



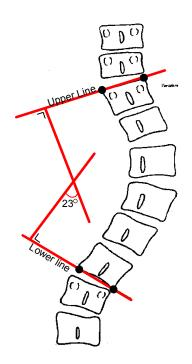
Graphic Layer Module

p		
(0070,0060)	Graphic Layer Sequence	
(0070,0002)	>Graphic Layer	ID
(0070,0068)	>Graphic Layer Description	Leg Length Difference

Graphic Annotation Module

(0070,0001)	Graphic Annotation Sequence	
(0070,0002)	> Graphic Layer	[ID of the corresponding layer]
(0070,0008)	> Text Object Sequence	Measurement text
(0070,0009)	> Graphic Object Sequence	First horizontal line
		Second horizontal line
		Vertical line
		Arrow point 1
		Arrow point 2
		Arrow line

2.2.1.3.1.3.1.6.13 Scoliosis



Graphic Layer Module

(0070,0060)	Graphic Layer Sequence	
(0070,0002)	>Graphic Layer	ID
(0070.0068)	>Graphic Laver Description	Scoliosis Measurement



Graphic Annotation Module

(0070,0001)	Graphic Annotation Sequence	
(0070,0002)	> Graphic Layer	[ID of the corresponding layer]
(0070,0008)	> Text Object Sequence	Measurement text
(0070,0009)	> Graphic Object Sequence	Upper line
		Upper line perpendicular
		Lower line
		Lower line perpendicular

2.2.1.3.1.3.1.6.14 Display Shutter

Display Shutter Module

(0018,1600)	Shutter Shape	RECTANGULAR	
(0018,1602)	Shutter Left Vertical Edge	[value]	
(0018,1604)	Shutter Right Vertical Edge	[value]	
(0018,1606)	Shutter Upper Horizontal Edge	[value]	
(0018,1608)	Shutter Lower Horizontal Edge	[value]	

The manner in which the display area occluded by the shutter is neutralized (black-out, gray, or other means) is defined by the Attribute Shutter Presentation Value (0018,1622). This attribute present in the Presentation LUT module is mandatory when a display shutter is present in the GSPS. The value can go from 0000xH (black) to FFFFxH (white).

2.2.1.3.1.3.1.6.15 Flipping/ rotating/ zooming

Flipping and rotating is always done on pixel level. The relevant DICOM tags can be found in the following table:

Table 2.2-10: DICOM spatial transformation module attributes.

attribute	tag	Actions		
		Rotate 90° clockwise	Rotate 90° counter clockwise	Flip horizontal
Image Rotation	(0070,0042)	If image is not flipped: increased with 90 (modulo 360)	If image is not flipped: decreased with 90 (modulo 360)	
		Otherwise : decreased with 90 (modulo 360)	Otherwise : increased with 90 (modulo 360)	
Image horizontal flip	(0070,0041)			inverted (true \leftrightarrow false)

Zoom/Pan is integrated in the Displayed Area module of the GSPS.

2.2.1.3.1.3.2 Storage Commitment Push Model SOP Class (1.2.840.10008.1.20.1)

When the Storage Commitment Push Model has been configured, the DICOM Store AE will request storage commitment for instances of the Image Storage SOP Class and Grayscale Softcopy Presentation State Storage SOP Class with each successfully completed "sent" job. The DICOM Store AE transmits the SOP Instances to the Remote AE. The request for storage commitment is transmitted to the Remote AE together with a list of references to one or more SOP Instances. If the Provider accepts the Storage Commitment with Success Status, the generated Transaction UID, together with study identification data and a time-stamp, is kept. Success or failure of storage commitment is subsequently indicated by a notification from the Remote AE to NX 2.0.8600/3.0.8600.



The DIMSE-N Services applicable to the Storage Commitment Push Model SOP Class are:

- N-EVENT_REPORT
- N-ACTION

The Storage Commitment Request operation allows a DICOM Store AE to request an SCP to commit to the safekeeping of a set of SOP Instances as described above. This operation is invoked through the N-ACTION primitive.

The N-ACTION is invoked by NX 2.0.8600/3.0.8600 and is sent by creating a new association.

The behavior of Storage AE when encountering status codes in an N-ACTION response is summarized in the Table below:

Table 2.2-11: Storage Commitment N-ACTION Information

Action Type Name	Action Type ID	Attribute	Tag	Requirement Type SCU
Request Storage	1	Transaction UID	(0008,1195)	1
Commitment		Storage Media File-Set ID	(0088,0130)	3
		Storage Media File-Set UID	(0088,0140)	3
		Referenced SOP Sequence	(0008,1199)	1
		>Referenced SOP Class UID	(0008,1150)	1
		>Referenced SOP Instance UID	(0008,1155)	1
		>Storage Media File-Set ID	(0088,0130)	3
		>Storage Media File-Set UID	(0088,0140)	3

Table 2.2-12: Storage Commitment N-ACTION Response Status Handling Behavior

Service Status	Further Meaning	Error Code	Behavior
Success		0000	successful Notification
Warning			
Error			

The behavior of the AE during communication failure is summarized in a table as follows:

Table 2.2-13: DICOM Command Communication Failure Behavior

Exception	Behavior
Timeout	e.g. The Association is aborted using A-ABORT and command marked as failed. The reason is logged and reported to the user.
Association aborted	e.g. The command is marked as failed. The reason is logged and reported to the user.

The DICOM Store AE does not wait for an N-EVENT-REPORT. It closes the association as soon as it receives the N-ACTION-RP from the Remote AE. So, NX does not support N-EVENT-REPORT within the same association as the N-ACTION.

2.2.1.3.1.3.3 Verification SOP Class (1.2.840.10008.1.1)

The Storage AE provides standard conformance to the Verification SOP Class as an SCU. This verification is accomplished on an established Association using the C-ECHO DIMSE-C service.



These tests can be executed in the "Workstation Service & Configuration Tool".

The Configuration Tool opens an association when testing of a remote application is requested during a configuration session. This can be done when entering new data for remote application configuration or to verify existing configuration data using the C-ECHO DIMSE-C service.

2.2.1.4 Association Acceptance Policies

2.2.1.4.1 Receive Storage Commitment Response

2.2.1.4.1.1 Description and Sequencing of Activity

Each Storage Commitment Request that NX sends, is uniquely identified by the Transaction UID Attribute (0008,1195) value that is generated by NX. After sending a Storage Commitment Request, NX expects an N-EVENT-REPORT from the SCP. NX will then respond with an N-EVENT-REPORT response primitive with a status code.

The NX DICOM Store AE will accept associations in order to receive responses to a Storage Commitment Request.

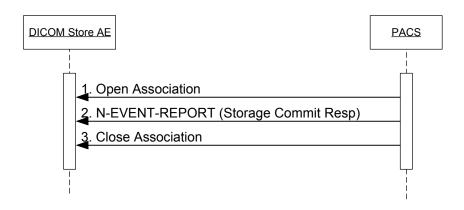


Figure 2.2-1: Sequencing of Receive Storage Commitment response

2.2.1.4.1.2 Accepted Presentation Contexts

Table 2.2-14: Acceptable Presentation Contexts for Receive Storage Commitment Response

Presentation Context Table						
Abstract Syntax	yntax Transfer Syntax		Role	Extended		
Name	UID	Name List UID List		Kole	Negotiation	
Storage Commitment	1.2.840.10008.1.20.1	Implicit VR Little Endian	1.2.840.10008.1.2	SCU	None	
Push Model		Explicit VR Little Endian	1.2.840.10008.1.2.1			
Verification	1.2.840.10008.1.1	Implicit VR Little Endian	1.2.840.10008.1.2	SCP	None	
		Explicit VR Little Endian	1.2.840.10008.1.2.1			



2.2.1.4.1.3 SOP Specific Conformance – Storage Commitment SOP Class (1.2.840.10008.1.20.1)

The AE will consider Storage Commitment FAILED if no N-EVENT-REPORT is received for a Transaction UID within a configurable time period.

Table 2.2-15: Storage Commitment N-EVENT-REPORT expected Information

Action Type Name	Action Type ID	Attribute	Тад	Requirement Type SCU
Storage Commitment	1	Transaction UID	(0008,1195)	1
Request Successful		Storage Media File-Set ID	(0088,0130)	3
		Storage Media File-Set UID	(0088,0140)	3
		Referenced SOP Sequence	(0008,1199)	1
		>Referenced SOP Class UID	(0008,1150)	1
		>Referenced SOP Instance UID	(0008,1155)	1
		>Storage Media File-Set ID	(0088,0130)	3
		>Storage Media File-Set UID	(0088,0140)	3
Storage Commitment	2	Transaction UID	(0008,1195)	1
Request Complete- Failures Exist	-	Referenced SOP Sequence	(0008,1199)	1
		>Referenced SOP Class UID	(0008,1150)	1
		>Referenced SOP Instance UID	(0008,1155)	1
		Failed SOP sequence	(0008,1198)	1
		>Referenced SOP Class UID	(0008,1150)	1
		>Referenced SOP Instance UID	(0008,1155)	1
		>Failure Reason	(0008,1197)	1

The behavior of Storage AE when receiving Event Types within the N-EVENT-REPORT is summarized in the Table below:

Table 2.2-16: Storage Commitment N-EVENT-REPORT Behavior

Event Type Name	Event Type ID	Behavior
Storage Commitment Request Successful	1	The job will be marked as SUCCESSFUL
Storage Commitment Request Complete – Failure exists	2	The job will be marked as FAILED.

The reasons for returning specific status codes in an N-EVENT-REPORT response are summarized in the table below:

Table 2.2-17: Storage Commitment N-EVENT-REPORT Response Status Reasons

Service Status	Further Meaning	status Code	Reasons
Success		0000	The SCP has successfully returned all matching information.

The behavior of the DICOM Store AE when receiving Event types over this association is the same as when receiving them over the same association as documented in section 2.2.1.3.1.3.2.



2.2.1.4.1.4 SOP Specific Conformance – Verification SOP Class (1.2.840.10008.1.1)

The Storage AE provides standard conformance to the Verification SOP Class as an SCP. This verification is accomplished on an established Association using the C-ECHO DIMSE-C service.



2.2.2 DICOM Print Application Entity Specification

2.2.2.1 SOP Classes Supported

This Application Entity provides Standard Conformance to the following SOP Class(es):

Table 2.2-18: SOP Class(es) for the DICOM Print Application Entity

SOP Class	SOP Class UID	SCU	SCP
Verification	1.2.840.10008.1.1	Yes	No
Basic Grayscale Print Management Meta SOP Class	1.2.840.10008.5.1.1.9	Yes	No
Basic Film Session SOP Class	1.2.840.10008.5.1.1.1	Yes	No
Basic Film Box SOP Class	1.2.840.10008.5.1.1.2	Yes	No
Basic Grayscale Image Box SOP Class	1.2.840.10008.5.1.1.4	Yes	No
Printer SOP Class	1.2.840.10008.5.1.1.16	Yes	No
Print Job SOP Class	1.2.840.10008.5.1.1.14	Yes	No
Presentation LUT SOP Class	1.2.840.10008.5.1.1.23	Yes	No

2.2.2.2 Association Establishment Policies

2.2.2.2.1 General

The DICOM standard Application context is always proposed:

Table 2.2-19: DICOM Application Context

2.2.2.2.2 Number of Associations

NX 2.0.8600/3.0.8600 initiates one association at a time for each destination to which a print request is being processed in the active job queue list. Only one job per destination will be active at a time, the others remain pending until the active job for that destination is completed or failed. There can however be several simultaneous associations to different destinations.

Table 2.2-20: Number of Associations as an Association Initiator for DICOM Print AE

Maximum number of simultaneous associations initiated	1 per destination (32 max)
---	-------------------------------

2.2.2.3 Asynchronous Nature

Table 2.2-21: Asynchronous Nature as an Association Initiator for DICOM Print AE

Maximum number of outstanding asynchronous transactions	None	
Maximum number of outstanding asynchronous transactions	None	

DICOM Print AE allows a single outstanding operation on any association. Therefore it does not support asynchronous operations window negotiation, other than the default as specified by the DICOM specification.



2.2.2.2.4 Implementation Identifying Information

Table 2.2-22: DICOM implementation Class and Version for DICOM Print AE

Implementation Class UID	1.3.51.0.1.3
Implementation Version Name	DPM1.XX ³

2.2.2.3 Association Initiation Policies

2.2.2.3.1 Activity – Print Images

2.2.2.3.1.1 Description and Sequencing of Activity

The user composes images into film sheets and requests them to be sent to a specific hardcopy device. A priori, the desired film format can be selected. Each sheet is internally processed, converted to a STANDARD/1,1 page and then one print job is forwarded to the job queue of the destination and processed individually.

The DICOM Print AE or NX 2.0.8600/3.0.8600 will initiate a separate Association for each Print Session.

If the Printer rejects the Association, then NX 2.0.8600/3.0.8600 issues a warning message. In case of a time-out (e.g. no answer from the Printer) or a warning message, the request will be retried after at least 20 seconds. In the mean time requests to other destinations will be handled.

After an association is established, the NX 2.0.8600/3.0.8600 will send one film session to the Printer. Each film session will contain one film box, which in turn contains one image box.

The N-ACTION DIMSE service on Film Session SOP class instructs the printer to print the film session.

The print job has finished printing when the job is transferred to the printer or when the printer has sent the N-EVENT-REPORT "Done" (in case print job sop class is supported by the printer).

The NX 2.0.8600/3.0.8600 releases the association. In case of N-EVENT-REPORT it will not wait for print job status "Done".

The default PDU size negotiated by the NX 2.0.8600/3.0.8600 is 65542 bytes.

It is possible to print up to 16 bit (see §2.4.1.2.4).

³ XX is the build version number






Figure 2.2-2: Sequencing of Print Images



2.2.2.3.1.2 Proposed Presentation Contexts

The DICOM Print AE is capable of proposing the Presentation Contexts shown in the following table:

Table 2.2-23: Presentation Contexts Proposed by DICOM Print AE

SOP Class	OP Class		Transfer Syntax		Extended Negotiation	
SOP Class	SOP Class UID	Name	UID			
Verification	1.2.840.10008.1.1	DICOM Implicit VR Little Endian	1.2.840.10008.1.2	SCU	None	
Basic Grayscale Print Management Meta SOP Class	1.2.840.10008.5.1.1.9	DICOM Implicit VR Little Endian	1.2.840.10008.1.2	SCU	None	
Print Job SOP Class	1.2.840.10008.5.1.1.14	DICOM Implicit VR Little Endian	1.2.840.10008.1.2	SCU	None	
Basic Annotation Box SOP Class	1.2.840.10008.5.1.1.15	DICOM Implicit VR Little Endian	1.2.840.10008.1.2	SCU	None	
Presentation LUT SOP Class	1.2.840.10008.5.1.1.23	DICOM Implicit VR Little Endian	1.2.840.10008.1.2	SCU	None	
Print Queue Management SOP Class	1.2.840.10008.5.1.1.26	DICOM Implicit VR Little Endian	1.2.840.10008.1.2	SCU	None	

Note:

The Presentation Context shall use Abstract Syntax IDs which correspond to the SOP Classes UID of the Meta SOP Class specified in the first column of the Transfer Syntax Table or included SOP Classes. None of the included SOP Classes supports extended negotiation.

2.2.2.3.1.3 SOP Specific Conformance - Basic Grayscale Print Management Meta SOP Class

NX 2.0.8600/3.0.8600 provides Standard conformance to the DICOM Basic Grayscale Print Management Class (1.2.840.10008.1.1.9) as SCU.

Support for Basic Grayscale Print Management as SCU also implies support for the following SOP Classes as SCU:

- 1. Basic Film Session SOP Class
- 2. Basic Film Box SOP Class
- Basic Grayscale Image Box SOP Class
- 4. Printer SOP Class

2.2.2.3.1.3.1 Basic Film Session SOP Class (1.2.840.10008.5.1.1.1)

The Basic Film Session IOD describes the presentation parameters which are common for all the films of a film session (e.g. number of films, film destination, ...)

The Basic Film Session SOP Instance refers to one or more Basic Film Box SOP Instance ($\S 2.2.2.3.1.3.2$).



10 May, 2011

NX 2.0.8600/3.0.8600(SCU) can send the following DIMSE services:

➤ N-CREATE

HE/001355

> N-ACTION

N-CREATE is issued by NX 2.0.8600/3.0.8600 (SCU) to create a Basic Film Session SOP instance, when an Association has been established. The N-CREATE causes the Basic Film Session (root element) to be created by the SCP AE and its attributes initialized. The following attributes are supported:

Table 2.2-24: Supported N-CREATE Attributes for a Basic Film Session

Attribute Name	Tag	Value
Number of Copies	(2000,0010)	Always set to 1
Print priority	(2000,0020)	Configurable
Medium Type	(2000,0030)	BLUE FILM ,CLEAR FILM, PAPER (configurable)
Film destination	(2000,0040)	MAGAZINE, BIN-i , PROCESSOR (configurable)

NX 2.0.8600/3.0.8600 (SCU) will process the N-CREATE confirmation and response Status codes. The following status codes are recognized:

Table 2.2-25: N-CREATE Status Codes

Code	Status	Meaning	
0000	Success	Film Session successfully created	
0116H Warning (or Failure,		The SCP AE returns the attribute "Value Out of Range". This may result in Image Quality Degradation.	
	depends on the selected Printer Profile)	NX 2.0.8600/3.0.8600 will continue when its destination is an AGFA printer, but stops (ABORT) when its destination is a non-AGFA printer (might lead to unacceptable image quality).	
0106H	Error	The SCP AE returns the attribute "Invalid Attribute Value" . This indicates that the requested memory allocation cannot be provided.	
0213H		Resource Limitation is returned by the SCP AE for the Basic Film Session SOP Class to indicate that the requested allocation can temporarily not be provided.	
*	Other Status codes	Other Dicom error codes result in the failure of the job. Other warnings are not communicated to the user.	

N-ACTION is issued by NX 2.0.8600/3.0.8600 (SCU) to print a Film Session. This means that all subordinate Basic Film Boxes will be assembled into a print job for printing (the job can therefore contain more than one film).

NX 2.0.8600/3.0.8600 (SCU) will process the N-ACTION confirmation and response Status codes. The following status codes in Table 2.2-26 are recognized:



Table 2.2-26: N-ACTION Status Codes

Code	Status	Meaning	
0000	Success	Normally returned by the SCP AE. Film(s) belonging to the film session are accepted for printing.	
B601	Warning	Film session printing (collation) is not supported.	
B602		Film Session SOP Instance hierarchy does not contain Image Box SOP Instances (empty page).	
B604		Image size is larger then Image Box size, the image has been magnified.	
C600	Error	Film Session SOP Instance hierarchy does not contain Film Box SOP instances.	
C601		Unable to create Film SOP Instance; The print queue is full (device failure).	
C603		Image size is larger then Image box size	
*	Other Status codes	Other Dicom error codes result in the failure of the job. Other warnings are not communicated to the user.	

N-DELETE is issued by NX 2.0.8600/3.0.8600 (SCU) to delete a Film Session. This means that the complete Film Session SOP Instance hierarchy will be deleted.

2.2.2.3.1.3.2 Basic Film Box SOP Class (1.2.840.10008.5.1.1.2)

The Basic Film Box IOD is an abstraction of the presentation of one film of the film session. The Basic Film Box IOD describes the presentation parameters which are common for all images on a given sheet of film.

The Basic Film Box SOP Instance refers to one or more Image Box SOP Instances, zero or more film related Annotation Box SOP Instances, and zero or one Presentation LUT SOP Instance.

NX 2.0.8600/3.0.8600 (SCU) can send the following DIMSE services:

➤ N-CREATE

N-CREATE is issued by NX 2.0.8600/3.0.8600 (SCU) to create a Basic Film Box under the created Film Session and initialize its attributes. (The creation of a Basic Film Box also causes the subordinate Basic Image Boxes to be created for each location in the film format.)

The supported Film Box N-CREATE attributes are listed in the table below:

Table 2.2-27: Supported N-CREATE Attributes for a Basic Film Box

Attribute Name	Tag	Value
Image Display Format	(2010,0010)	STANDARD\1,1
Film Orientation	(2010,0040)	PORTRAIT, LANDSCAPE
Film Size ID	(2010,0050)	8INX10IN, 10INX12IN, 10INX14IN, 11INX14IN, 14INX14IN, 14INX17IN, A4, A, 14INx36IN, 14INx51IN (configurable)
Magnification type	(2010,0060)	NONE, REPLICATE
Border Density	(2010,0100)	WHITE, BLACK or ODx100 (configurable)
Empty Image Density	(2010,0110)	WHITE, BLACK or ODx100 (configurable)
Min Density	(2010,0120)	Configurable
Max Density	(2010,0130)	Configurable



Attribute Name	Tag	Value
Trim	(2010,0140)	NO
Configuration Information	(2010,0150)	Configurable
Illumination	(2010,015E)	Configurable, only applicable for printing with P-Values
Reflective Ambient Light	(2010,0160)	Configurable, only applicable for printing with P-Values
Referenced Film Session Sequence	(2010,0500)	A sequence which provides references to a Film Session SOP Class/Instance pairs. Only a single item is permitted in this Sequence.
>Referenced SOP Class UID	(0008,1150)	Uniquely identifies the referenced SOP Class
>Referenced SOP Instance UID	(0008,1155)	Uniquely identifies the referenced SOP Instance.
Referenced Presentation LUT Sequence	(2050,0500)	A sequence which provides references to a Presentation LUT related SOP Class/Instance pairs. Only a single item shall be included in this sequence.
>Referenced SOP Class UID	(0008,1150)	Uniquely identifies the referenced SOP Class
>Referenced SOP Instance UID	(0008,1155)	Uniquely identifies the referenced SOP Instance.

NX 2.0.8600/3.0.8600 (SCU) will process the N-CREATE confirmation and response Status codes. The status codes below are recognized:

Table 2.2-28: N-CREATE Status Codes

Code	Status	Meaning
0000	Success	Normally returned by the SCP AE. Film Box successfully created.
B605	Warning	Requested Min Density or Max Density outside of printer's operating range. The printer will use its respective minimum or maximum density value instead.
*	Other Status codes	Other Dicom error codes result in the failure of the job. Other warnings are not communicated to the user.

2.2.2.3.1.3.3 Basic Grayscale Image Box SOP Class (1.2.840.10008.5.1.1.4)

The Basic Image Box IOD is an abstraction of the presentation of an image and image related data in the image area of a film. The Basic Image Box IOD describes the presentation parameters and image pixel data which apply to a single image of a sheet of film.

The Basic Grayscale Image Box SOP Instance is created by the SCP at the time as the Basic Film Box SOP Instance (§ 2.2.2.3.1.3.2) is created, based on the value of the Basic Film Box Attribute Image Display Format (2010, 0010).

The Basic Grayscale Image Box SOP Instance refers to zero or one Image Overlay Box SOP Instance and zero or one Presentation LUT SOP Instance.

NX 2.0.8600/3.0.8600 (SCU) can send the following DIMSE services:

➤ N-SET

N-SET is issued by NX 2.0.8600/3.0.8600 (SCU) to update an instance of the Grayscale Image Box SOP Class.

When all needed Basic Grayscale Image Boxes have been set, NX 2.0.8600/3.0.8600 (SCU) issues a print command. There can be empty image positions. By using N-SET, NX 2.0.8600/3.0.8600 (SCU) can instruct the SCP to erase the image in the image position by setting a zero length and no value in the attribute Basic Grayscale Image Sequence. The N-Set attributes for the Basic Grayscale Image Box are listed below:



Table 2.2-29: Supported N-SET Attributes for a Basic Grayscale Image Box

Attribute Name	Tag	Value
Image Position	(2020,0010)	1
Polarity	(2020,0020)	NORMAL
Basic Grayscale Image Sequence	(2020,0110)	
>Samples Per Pixel	(0028,0002)	1
>Photometric Interpretation	(0028,0004)	MONOCHROME2
>Rows	(0028,0010)	larger than 0
>Columns	(0028,0011)	larger than 0
>Bits Allocated	(0028,0100)	8 – 16
>Bits Stored	(0028,0101)	8 – 16
>High Bit	(0028,0102)	7 to 15
>Pixel Representation	(0028,0103)	0
>Pixel Data	(7FE0,0010)	A data stream of the pixel samples that comprise the Image.

NX 2.0.8600/3.0.8600 (SCU) will process the N-SET confirmation and response Status codes. The status codes listed below in Table 2.2-30 are recognized:

Table 2.2-30: N-SET Status Codes

Code	Status	Meaning
0000	Success	Normally returned by the SCP AE. Image successfully stored in Image Box
B604	Warning	Image size is larger then Image Box size, the image has been magnified.
B605		Requested Min Density or Max Density outside of printer's operating range. The printer will use its respective minimum or maximum density value instead.
C603	Error	Image size is larger then Image box size
C605		Insufficient memory in printer to store the image.
*	Other Status codes	Other Dicom error codes result in the failure of the job. Other warnings are not communicated to the user.

2.2.2.3.1.3.4 Printer SOP Class (1.2.840.10008.5.1.1.16)

The Printer IOD is an abstraction of the hard copy printer and is the basic Information Entity to monitor the status of the printer. The Printer SOP Instance is created by the SCP during start-up of the hard copy printer and has a well-known SOP Instance UID.

The Printer SOP Class is used to monitor the status of the printer.

NX 2.0.8600/3.0.8600 (SCU) will accept the following DIMSE services:

▶ N-EVENT-REPORT

NX 2.0.8600/3.0.8600 (SCU) can send the following DIMSE services:

➤ N-GET

N-EVENT-REPORT is used to report the changes of the printer status in an asynchronous way. The SCP uses the N-EVENT-REPORT to inform NX 2.0.8600/3.0.8600 about each execution change. NX 2.0.8600/3.0.8600 will return the confirmation of the N-EVENT-REPORT operation.



Table 2.2-31: Notification Event Information

Event Type Name	Event Type ID	Attribute	Tag
Normal	1	Printer Status Info	(2110,0020)
		Film Destination	(2000,0040)
		Printer Name	(2110,0030)
Warning	2	Printer Status Info	(2110,0020)
		Film Destination	(2000,0040)
		Printer Name	(2110,0030)
Failure	3	Printer Status Info	(2110,0020)
		Film Destination	(2000,0040)
		Printer Name	(2110,0030)

Note:

If the Event Type Name = Warning or Failure then the warning/failure condition can be stored by the SCP Printer Status Info argument.

N-GET is issued by NX 2.0.8600/3.0.8600 (SCU) to retrieve an instance of the Printer SOP class. NX 2.0.8600/3.0.8600 specifies the UID of the SOP Instance to be retrieved. The supported N-GET attributes are listed in the table below:

Table 2.2-32: Supported Attributes for N-GET on a Printer

Attribute Name	Tag	Value
Printer Status	(2110,0010)	NORMAL, WARNING, FAILURE
Printer Status Info	(2110,0020)	Printer dependent
Printer Name	(2110,0030)	User defined name identifying the printer.
Manufacturer	(0008,0070)	Manufacturer of the printer
Manufacturer Model Name	(0008,1090)	Manufacturer's model number of the printer
Device Serial Number	(0018,1000)	Manufacturer's serial number of the printer
Software Versions	(0018,1020)	Manufacturer's designation of software version of the printer.
Date Last Calibration	(0018,1200)	Date when the printer was last calibrated.
Time Last Calibration	(0018,1201)	Time when the printer was last calibrated.

2.2.2.3.1.4 SOP Specific Conformance Print Job SOP Class (1.2.840.10008.5.1.1.14)

The Print Job IOD is an abstraction of the Print Job transaction and is the basic information entity to monitor the execution of the Print Process. A Print Job contains one film or multiple films, all belonging to the same film session.

The Print Job SOP Class is created by N-ACTION operation of the Film Session SOP Class ($\S 2.2.2.3.1.3.1$), Film Box SOP Class ($\S 2.2.2.3.1.3.2$), or Pull Print Request SOP Class. The Print Job SOP Instance is deleted after the films are printed or after a failure condition.

NX 2.0.8600/3.0.8600 (SCU) will accept the following DIMSE services:

➤ N-EVENT-REPORT

NX 2.0.8600/3.0.8600 (SCU) can send the following DIMSE services:

➤ N-GET



N-EVENT-REPORT is used by the SCP to report execution status changes to NX 2.0.8600/3.0.8600 (SCU) in an asynchronous way.

N-EVENT-REPORT has the following arguments

Table 2.2-33: Notification Event Information

Event Type Name	Event Type ID	Attribute	Tag
Pending	1	Execution Status Info	(2100,0030)
		Print Job ID	(2100,0010)
		Film Session Label	(2000,0050)
		Printer Name	(2110,0030)
Printing	2	Execution Status Info	(2100,0030)
		Print Job ID	(2100,0010)
		Film Session Label	(2000,0050)
		Printer Name	(2110,0030)
Done	3	Execution Status Info	(2100,0030)
		Print Job ID	(2100,0010)
		Film Session Label	(2000,0050)
		Printer Name	(2110,0030)
Failure	4	Execution Status Info	(2100,0030)
		Print Job ID	(2100,0010)
		Film Session Label	(2000,0050)
		Printer Name	(2110,0030)

Note:

The SCU only releases the Association after the receipt of the event type Done or Failure, if the print job sop class is supported.

NX 2.0.8600/3.0.8600 (SCU) returns the confirmation from the N-EVENT-REPORT operation.

N-GET is used to retrieve an instance of the Print Job SOP Class. NX 2.0.8600/3.0.8600 (SCU) uses the N-GET to request the SCP to get a Print Job SOP Instance. NX 2.0.8600/3.0.8600 specifies the UID of the SOP Instance to be retrieved.

Table 2.2-34: Supported N-GET Attributes for a Print Job

Attribute Name	Tag	Value
Execution Status	(2100,0020)	PENDING, PRINTING, DONE, FAILURE
Execution State Info	(2100,0030)	Printer dependent
Print Priority	(2000,0020)	HIGH, MED, LOW
Creation Date	(2100,0040)	Date of print job creation.
Creation Time	(2100,0050)	Time of print job creation
Printer Name	(2110,0030)	User defined name identifying the printer
Originator	(2100,0070)	DICOM AE title that issued the print operation



2.2.2.3.1.5 SOP Specific Conformance Presentation LUT SOP Class (1.2.840.10008.5.1.1.23)

The Presentation LUT Information Object is an abstraction of a Presentation LUT. The objective of the Presentation LUT is to realize image display tailored for specific modalities, applications, and user preferences. It is used to prepare image pixel data for display on devices that conform to the Grayscale Standard Display Function.

The output of the Presentation LUT is Presentation Values (P-Values).

An **N-CREATE** is issued by NX 2.0.8600/3.0.8600 (SCU) to create a Presentation LUT SOP Instance. The supported Presentation LUT attributes are listed below:

Table 2.2-35: Supported Attributes for Presentation LUT

Tag	Name	Supported	Default
(2050,0020)	Presentation LUT Shape	IDENTITY (Note)	IDENTITY

Note:

'Presentation LUT Sequence' is not supported.

NX 2.0.8600/3.0.8600 (SCU) will process the N-CREATE confirmation and response Status codes. The status codes listed below are recognized:

Table 2.2-36: N-CREATE confirmation and response Status codes

Code	Status	Meaning
0000	Success	Presentation LUT successfully created
B605	Warning	Requested Min or Max Density outside of printer's operating range. The printer will use its respective minimum or maximum value instead.

Note:

NX 2.0.8600/3.0.8600 (SCU) uses the N-CREATE Service Element to request the SCP to create a Presentation LUT SOP Instance. NX 2.0.8600/3.0.8600 shall initialize the Attributes of the SOP Class.

The Presentation LUT persists in the SCP as long as the Association in which it was created is open or an explicit N-DELETE is issued by the SCU.

2.2.2.3.1.6 SOP Specific Conformance Verification SOP Class (1.2.840.10008.1.1)

See § 2.2.1.4.1.4.



2.2.3 RIS Application Entity Specification

2.2.3.1 SOP Classes Supported

This Application Entity provides Standard Conformance to the following SOP Class(es):

Table 2.2-37: SOP Class(es) for the DICOM Store Application Entity

SOP Class Name	SOP Class UID	SCU	SCP
Modality Worklist Information Model – FIND	1.2.840.10008.5.1.4.31	Yes	No

2.2.3.2 Association Establishment Policies

2.2.3.2.1 General

The DICOM standard Application context is always proposed:

Table 2.2-38: DICOM Application Context

Application Context Name	1.2.840.10008.3.1.1.1
--------------------------	-----------------------

2.2.3.2.2 Number of Associations

NX 2.0.8600/3.0.8600 initiates one association at a time to guery the worklist.

Table 2.2-39: Number of Associations as an Association Initiator for RIS AE

2.2.3.2.3 Asynchronous Nature

Table 2.2-40: Asynchronous Nature as an Association Initiator for RIS AE

Maximum number of outstanding asynchronous transactions	1
---	---

NX 2.0.8600/3.0.8600 does not support asynchronous communication (multiple outstanding transactions over a single connection).

2.2.3.2.4 Implementation Identifying Information

Table 2.2-41: DICOM implementation Class and Version for DICOM RIS AE

Implementation Class UID	1.3.51.0.1.3
Implementation Version Name	AGFA DTF1.0.XX⁴

⁴ XX is the build version number



2.2.3.3 Association Initiation Policies

2.2.3.3.1 Activity - Query RIS

HE/001355

2.2.3.3.1.1 Description and Sequencing of Activity

The request for Query RIS is initiated by user interaction (pressing the "Query RIS" button) or automatically at specific time intervals (configurable by the user). Depending on the configuration this can either be a query based on a user provided accession number or be a complete worklist update based on date, modality and Scheduled Station AE title.

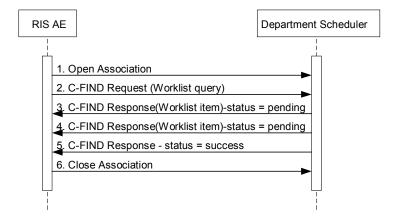


Figure 2.2-3: Sample Sequencing Diagram for Refresh Worklist

2.2.3.3.1.2 Proposed Presentation Contexts

The RIS Application Entity is capable of proposing the Presentation Contexts shown in the following table:

Table 2.2-42: Presentation Contexts Proposed by DICOM Store AE

Presentation Context Table					
Abstract Syntax		Transfer Syntax		Role	Extended Negotiation
Name	UID	Name List	UID List	Role	
Modality Worklist Information Model – FIND	1.2.840.10008.5.1.4.31	Implicit VR Little Endian	1.2.840.10008.1.2	SCU	None

2.2.3.3.1.3 SOP Specific Conformance – Modality Worklist SOP Class (1.2.840.10008.5.1.4.31)

The Modality Worklist SOP class, defined within the Basic Worklist Management Service Class, defines an application-level class of service which facilitates the communication of information to the imaging modality about Scheduled Procedure Steps, and entities related to the Scheduled Procedure Steps.



Page 43 of 97

This worklist is structured according to Scheduled Procedure Steps. A procedure step is a unit of service in the context of a requested imaging procedure.

The behavior of a RIS AE when encountering status codes in a C-FIND response is summarized in the Table below:

Table 2.2-43: C-Find Response Status Handling Behavior

Service Status	Status Code	Status Code
Success	0000	Matching is complete
Refused	A700	Out of resources
Failed	A900	Identifier does not match SOP Class
	C000-CFFF	Unable to Process
Cancel	FE00	Matching terminated due to Cancel request
Pending	FF00	Matches are continuing – Current Match is supplied and any Optional Keys were supported in the same manner as Required Keys.
	FF01	Matches are continuing – Warning that one or more Optional Keys were not supported
*	Other Status codes	Other Dicom error codes result in the failure of the job. Other warnings are not communicated to the user.

The behavior of the AE during communication failure is summarized in a table as follows:

Table 2.2-44: DICOM Command Communication Failure Behavior

Exception	Behavior
Timeout	
Association aborted	

The table below provides a description of the Worklist Request Identifier. Unexpected attributes returned in a C-FIND response are ignored.

Table 2.2-45: Worklist request identifiers

Attribute name	Tag	Broad Query	Accession number query
Sc	heduled Proced	ure Step	
Scheduled Station AE Title	(0040,0001)	Single Value Matching	
Scheduled Procedure Step Start Date	(0040,0002)	Range Matching	
Scheduled Procedure Step Start Time	(0040,0003)		
Scheduled Procedure Step Location	(0040,0011)		
Modality	(0008,0060)	Single Value Matching	
Scheduled Procedure Step Description	(0040,0007)		
Scheduled Performing Physician's Name	(0040,0006)		
Scheduled Performing Physician's ID Sequence	(0040,000B)		
Scheduled Station Name	(0040,0010)		
Scheduled Protocol Code Sequence	(0040,0008)		
Pre-Medication	(0040,0012)		
Scheduled Procedure Step ID	(0040,0009)		
Request Contrast Agent	(0032,1070)		
Scheduled Procedure Step Status	(0040,0020)		
Scheduled Procedure Step Comment	(0040,0400)		



HE/001355 Page 45 of 97

Agfa HealthCare	10 May, 2011

Attribute name	Tag	Broad Query	Accession number query			
Requested Procedure						
Requested Procedure Description	(0032,1060)					
Requested Procedure Code Sequence	(0032,1064)					
Requested Procedure ID	(0040,1001)					
Study Instance UID	(0020,000D)					
Referenced Study Sequence	(0008,1110)					
Reason for the Requested Procedure	(0040,1002)					
Requested Procedure Priority	(0040,1003)					
Patient Transport Arrangement	(0040,1004)					
Requested Procedure Location	(0040,1005)					
Requested Procedure Comments	(0040,1400)					
Confidentiality Code	(0040,1008)					
Reporting Priority	(0040,1009)					
Names of Intended Recipients of Results	(0040,1010)					
Intended Recipients of Results Identification	(0040,1011)					
Sequence						
Im	aging Service R	equest				
Accession Number	(0008,0050)		Wildcard matching			
Requesting Physician	(0032,1032)					
Requesting Physician Identification Sequence	(0032,1031)					
Referring Physician's Name	(0008,0090)					
Referring Physician Identification Sequence	(0008,0096)					
Requesting Service	(0032,1033)					
Placer Order Number	(0040,2016)					
Filler Order Number	(0040,2017)					
Imaging Service Request Comments	(0040,2400)					
Issue Date of Imaging Service Request	(0040,2004)					
Issue Time of Imaging Service Request	(0040,2005)					
Order Entered by	(0040,2008)					
Order Enterer's Location	(0040,2009)					
Order Callback Phone Number	(0040,2010)					
Reason for imaging service	(0040,2001)					
	Visit Identificat	tion				
Admission ID	(0038,0010)					
Institution Name	(0008,0080)					
Institution Address	(0008,0081)					
Institution Code Sequence	(0008,0082)					
Issuer of Admission ID	(0038,0011)					
	Visit Status					
Current Patient Location	(0038,0300)					
Visit Status ID	(0038,0008)					
Patient's Institution Residence	(0038,0400)					
Visit Comments	(0038,4000)					
	Visit Relations	hip				
Referenced Patient Sequence	(0008,1120)					
	Visit Admission	on				
Route of Admissions	(0038,0016)					
Admitting Date	(0038,0020)					
Admitting Time	(0038,0021)					



Augh to some			
Attribute name	Tag	Broad Query	Accession number query
Scheduled Admission Date	(0038,001A)		
Scheduled Admission Time	(0038,001B)		
Admitting Diagnosis Description	(0008,1080)		
Admitting Diagnosis Code Sequence	(0008,1084)		
	Patient Identific	ation	
Patient's Name	(0010,0010)		
Patient ID	(0010,0020)		
Other Patient IDs	(0010,1000)		
Issuer of Patient ID	(0010,0021)		
Other Patient Names	(0010,1001)		
Patient's Birth Name	(0010,1005)		
Patient's Mother's Birth Name	(0010,1060)		
Medical Record Locator	(0010,1090)		
Referenced Patient Alias Sequence	(0038,0004)		
	Patient Demogra	aphic	
Patients Birth Date	(0010,0030)		
Patient's Sex	(0010,0040)		
Patient's Birth Time	(0010,0032)		
Patient's Primary Language Code Sequence	(0010,0101)		
>Patient's Primary Language Code Modifier Sequence	(0010,0102)		
Patient's Weight	(0010,1030)		
Patient's Size	(0010,1020)		
Patient's Age	(0010,1010)		
Military Rank	(0010,1080)		
Branch of Service	(0010,1081)		
Ethnic Group	(0010,2160)		
Occupation	(0010,2180)		
Patient Comment	(0010,4000)		
Confidentiality constraint on patient data	(0040,3001)		
Patient's Insurance Plan Code Sequence	(0010,0050)		
Patient's Address	(0010,1040)		
Country of Residence	(0010,2150)		
Region of Residence	(0010,2152)		
Patient's Telephone Numbers	(0010,2154)		
Patient's Religious Preference	(0010,21F0)		
	Patient Medic	cal	
Patient State	(0038,0500)		
Pregnancy Status	(0010,21C0)		
Medical Alerts	(0010,2000)		
Contrast Allergies	(0010,2110)		
Special Needs	(0038,0050)		
Additional Patient History	(0010,21B0)		
Last Menstrual Date	(0010,21D0)		
Smoking Status	(0010,21A0)		



2.2.3.4 User defined fields

There are five (5) optional (type 3) user defined fields that can be mapped from the RIS and which can be sent out during archiving and exporting.

These fields can be found in the following Table:

Table 2.2-46: List of User defined DICOM fields

Tag	Description	VR
(0019,0010)	"Agfa ADC NX"	LO
(0019,10F0)	User Defined field 1	LO
(0019,10F1)	User Defined field 2	LO
(0019,10F2)	User Defined field 3	LO
(0019,10F3)	User Defined field 4	LO
(0019,10F4)	User Defined field 5	LO



2.2.4 MPPS Application Entity Specification

2.2.4.1 SOP Classes Supported

This Application Entity provides Standard Conformance to the following SOP Class(es):

Table 2.2-47: SOP Class(es) for the DICOM Store Application Entity

SOP Class Name	SOP Class UID	SCU	SCP
Modality Performed Procedure Step	1.2.840.10008.3.1.2.3.3	Yes	No

2.2.4.2 Association Establishment Policies

2.2.4.2.1 General

The DICOM standard Application context is always proposed:

Table 2.2-48: DICOM Application Context

Application Context Name	1.2.840.10008.3.1.1.1
--------------------------	-----------------------

2.2.4.2.2 Number of Associations

NX 2.0.8600/3.0.8600 initiates one association at a time to query the worklist.

Table 2.2-49: Number of Associations as an Association Initiator for MPPS AE

2.2.4.2.3 Asynchronous Nature

Table 2.2-50: Asynchronous Nature as an Association Initiator for MPPS AE

Maximum number of outstanding asynchronous transactions	1
---	---

NX 2.0.8600/3.0.8600 does not support asynchronous communication (multiple outstanding transactions over a single connection)

2.2.4.2.4 Implementation Identifying Information

Table 2.2-51: DICOM implementation Class and Version for DICOM MPPS AE

Implementation Class UID	1.3.51.0.1.3
Implementation Version Name	AGFA DTF1.0.XX ⁵

⁵ XX is the build version number



2.2.4.3 Association Initiation Policies

2.2.4.3.1 Activity – Acquire Images

2.2.4.3.1.1 Description and Sequencing of Activity

When the first image of a session arrives, an association will be opened to create an MPPS instance (via N-CREATE) on the MPPS manager. NX 2.0.8600/3.0.8600 will wait for an N-CREATE response from the Department Scheduler (status success). When the N-CREATE response is received, the association with the Department Scheduler will be closed. When the session is closed on NX 2.0.8600/3.0.8600, an association will be opened to complete the MPPS instance (via N-SET). Again NX 2.0.8600/3.0.8600 will wait for an N-SET response from the Department Scheduler (status success). Once the response is received, the association will be closed.

When all images of a study are transferred to another study and no new images are acquired before the session is closed, an N-SET MPPS discontinued will be sent in stead of the normal N-SET response.

When no images are available for 1 of 2 selected SPS, N-SET MPPS discontinued will be sent with discontinue reason code: "Incorrect Worklist Entry Selected".

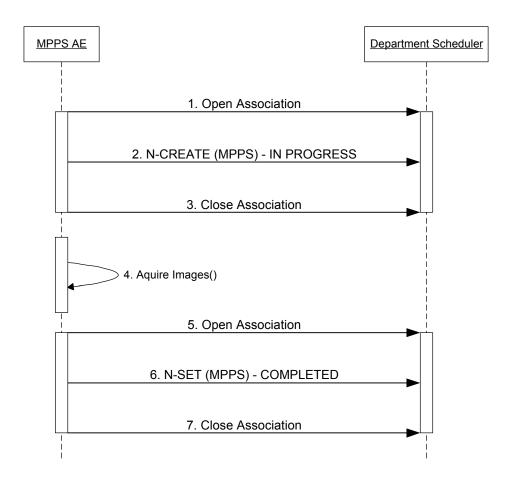


Figure 2.2-4: Sample Sequencing Diagram for MPPS



2.2.4.3.1.2 Proposed Presentation Contexts

The MPPS Application Entity is capable of proposing the Presentation Contexts shown in the following table:

Table 2.2-52: Presentation Contexts Proposed by DICOM Store AE

Presentation Context Table							
Abstract Syntax		Transfer Syntax	Role	Extended Negotiation			
Name	UID	Name List					
Modality Performed Procedure Step	1.2.840.10008.3.1.2.3.3	Implicit VR Little Endian Explicit VR Little Endian	1.2.840.10008.1.2 1.2.840.10008.1.2.1	SCU	None		

2.2.4.3.1.3 SOP Specific Conformance – MPPS (1.2.840.10008.3.1.2.3.3)

NX 2.0.8600/3.0.8600 (SCU) can send the following DIMSE services:

- N-CREATE
- ➤ N-SET

An **N-CREATE** allows NX 2.0.8600/3.0.8600 to create an instance of the Modality Performed Procedure Step SOP Class and provide information about a specific real-world Performed Procedure Step that is under control of NX 2.0.8600/3.0.8600.

An **N-SET** allows NX 2.0.8600/3.0.8600 to set Attribute Values of an instance of the Modality Performed Procedure Step SOP Class and provide information about a specific real-world Modality Performed Procedure Step that is under control of NX 2.0.8600/3.0.8600.

Note:

NX 2.0.8600/3.0.8600 informs the Information System as soon as possible that the performance of the Procedure Step has been started by sending the N-CREATE Service Request. This allows an SCP of the Modality Worklist SOP Class (if supported) to update the Modality Worklist. Some of the attribute values are already known at the beginning of the Procedure Step, they are sent in the N-CREATE command. Other mandatory attributes are known only at the end of the Performed Procedure Step, they are assigned a value in the N-SET command.

The behavior of MPPS AE when encountering status codes in an MPPS N-CREATE or N-SET response is summarized in the Table below:

Table 2.2-53: N-CREATE/N-SET Response Status Handling Behavior

Service Status	Further Meaning	Status Code	Behavior
Success	Matching is complete	0000	The SCP has completed the operation successfully
Failure	Processing Failure – Performed Procedure Step Object may no longer be updated	0110H	
*	Other Status codes	*	Other Dicom error codes result in the failure of the job. Other warnings are not communicated to the user.



HE/001355

The behavior of the AE during communication failure is summarized in a table as follows:

Table 2.2-54: DICOM Command Communication Failure Behavior

Exception	Behavior
Timeout	If the sending fails, the system will retry automatically until the session is cleaned up.
Association aborted	If the sending fails, the system will retry automatically until the session is cleaned up.

The following table provides a description of the MPPS N-CREATE and N-SET request identifiers sent by the MPPS AE. Empty cells in the N-CREATE and N-SET columns indicate that the attribute is not sent. An "X" indicates that an appropriate value will be sent.

Table 2.2-55: MPPS N-CREATE/N-SET Request Identifier

Attribute	Tag	N-CREATE	N-SET
Specific Character Set	(0008,0005)	Х	Х
Performed	Procedure Step	Relationship	-
Scheduled Step Attribute Sequence	(0040,0270)		
>Study Instance UID	(0020,000D)	X	
>Referenced Study Sequence	(0008,1110)	From MWL or user input	
>>Referenced SOP Class UID	(0008,1150)	From MWL or user input	
>>Referenced SOP Instance UID	(0008,1155)	From MWL or user input	
>Accession Number	(0008,0050)	From MWL or user input	N/A
>Placer Order Number/Imaging Service Request	(0040,2016)	From MWL or user input	
>Filler Order Number/Imaging Service Request	(0040,2017)	From MWL or user input	
>Requested Procedure ID	(0040,1001)	From MWL or user input	
>Requested Procedure Description	(0032,1060)	From MWL or user input	
>Scheduled Procedure Step ID	(0040,0009)	From MWL or user input	
>Scheduled Procedure Step Description	(0040,0007)	From MWL or user input	
>Scheduled Protocol Code Sequence	(0040,0008)	From MWL or user input	
>>Code Value	(0008,0100)	From MWL or user input	
>>Coding Scheme designator	(0008,0102)	From MWL or user input	
>>Coding Scheme Version	(0008,0103)	From MWL or user input	
>>Code Meaning	(0008,0104)	From MWL or user input	
>>All other Attributes from Scheduled Protocol Code Sequence			
Patient's Name	(0010,0010)	From MWL or user input	
Patient ID	(0010,0020)	From MWL or user input	
Patient's Birth Date	(0010,0030)	From MWL or user input	
Patient's Sex	(0010,0040)	From MWL or user input	
Referenced Patient Sequence	(0008,1120)	From MWL or user input	
>Referenced SOP Class UID	(0008,1150)	From MWL or user input	
>Referenced Instance UID	(0008,1155)	From MWL or user input	
Performed	d Procedure Step	Information	
Performed Procedure Step ID	(0040,0253)	X	
Performed Station AE Title	(0040,0241)	X	
Performed Station Name	(0040,0242)	X	
Performed Location	(0040,0243)	X	
Performed Procedure Step Start Date	(0040,0244)	X	
Performed Procedure Step Start Time	(0040,0245)	X	



Attribute	Tag	N-CREATE	N-SET
Performed Procedure Step Status	(0040,0252)	"IN PROGRESS"	"COMPLETED"
Performed Procedure Step Description	(0040,0254)	Exam group names of the exposures in the study	x
		set to the Requested Procedure Description from the SPS	
Performed Procedure Type Description Procedure Code Sequence	(0040,0255)		X Zero length
Performed Procedure Step End Date	(0006, 1032)	Zero length	close session date
·	(0040,0250)	Empty	
Performed Procedure Step End Time	(0040,0251)	Empty	close session time only if user provided
Comments on the Performed Procedure Step	(0040,0280)	Empty	this information
Performed Procedure Step Discontinuation Reason Code Sequence	(0040,0281)	Empty	Available if discontinued
>Code Value	(0008,0100)	Empty	6677
>Coding Scheme Designator	(0008,0102)	Empty	<i>ω</i>
>Coding Scheme Version	(0008,0103)	Empty	un
>Code Meaning	(0008,0104)	Empty	un
lma	ge Acquisition Re	esults	
Modality	(0008,0060)	CR or DX	
Study ID	(0020,0010)	set to Requested Procedure ID or automatically generated for unscheduled case	
· · · · · · · · · · · · · · · · · · ·	` '		
Performed Protocol Code Sequence >Code Value	(0040,0260)	Empty	Empty
	(0008,0100)	Empty	Empty
>Coding Scheme Version	(0008,0102)	Empty	Empty
>Coding Scheme Version >Code Meaning	(0008,0103)	Empty	Empty
>All other Attributes from Performed Protocol Code Sequence	(0008,0104)	Empty	Empty
Performed Series Sequence	(0040,0340)	Empty	
>Performing Physician's Name	(0008,1050)	Empty	If user provided this information. Otherwise empty.
>Protocol Name	(0018,1030)	Empty	concatenation of "CR " or "DX " plus all exam groups of the exposures, taken in this MPPS
>Operator's Name	(0008,1070)	Empty	Operator who was logged in at the Create of this MPPS
>Series Instance UID	(0020,000E)	Empty	X
>Series Description	(0008,103E)	Empty	BODY PART [space] VIEW POSITION
>Retrieve AE Title	(0008,0054)	Empty	Blank
>Referenced Image Sequence	(0008,1140)	Empty	X
>>Referenced SOP Class UID	(0008,1150)	Empty	X
>>Referenced SOP Instance UID	(0008,1155)	Empty	Х
>Referenced Non-Image Composite SOP Instance Sequence	(0040,0220)	Empty	X
>>Referenced SOP Class UID	(0008,1150)	Empty	X
>>Referenced SOP Instance UID	(0008,1155)	Empty	Х



Attribute	Tag	N-CREATE	N-SET					
Billing And Material Management Code Module								
Film Consumption Sequence (0040,0321) Empty X								
>Number of Films	(2100,0170)	Empty	X					
>Medium Type	(2000,0030)	Empty	X					
>Film Size ID	(2010,0050)	Empty	X					
	Radiation Dose Mo	odule						
Total Number of Exposures	(0040,0301)	Empty	X					
Exposure Dose Sequence	(0040,030E)	Empty	X					
>KVp	(0018,0060)	Empty	X					
>X-ray Tube Current in μA	(0018,8151)	Empty	X					
>Exposure Time	(0018,1150)	Empty	X					
>Filter Type	(0018,1160)	Empty	X					
>Filter Material	(0018,7050)	Empty	X					

Note:

- The requirement for the final state is that which applies at the time that the Performed Procedure Step Status (0040,0252) is N-SET to a value of COMPLETED or DISCONTINUED. It is only described if it is different from the SCP requirement for the N-CREATE.
- The Performed Series Sequence (0040,0340) may not be empty (zero length) at the time that the Performed Procedure Step Status (0040,0252) is N-SET to a value of COMPLETED or DISCONTINUED. In other words a Series must exist for every Performed Procedure Step, though it may contain no Images or Non-Image Composite objects, if none were created.
- Only attributes that are specified in a SOP Instance at N-CREATE may later be updated through the N-SET. If NX 2.0.8600/3.0.8600 wishes to use the PPS Discontinuation Reason Code Sequence (0040,0281), it creates that attribute (zero-length) during MPPS N-CREATE.



2.3 Network Interfaces

NX 2.0.8600/3.0.8600 provides DICOM V3.0 TCP/IP Network Communication Support as defined in PS 3.8 of the DICOM Standard (2009). NX 2.0.8600/3.0.8600 inherits its TCP/IP stack from the computer system upon which it executes.

2.3.1 Physical Medium Support

NX 2.0.8600/3.0.8600 is indifferent to the physical medium over which TCP/IP executes; it inherits the medium from the computer system upon which it is being executed.

2.3.2 Additional Protocols

NX 2.0.8600/3.0.8600 can use DNS to resolve hostnames. It will use the TCP/IP stack from the Windows System it runs on.

For audit trailing the NX 2.0.8600/3.0.8600 will query an NTP server as time reference. This NTP Server can be configured in the "Workstation Service & Configuration Tool". For all other cases the local system clock will be used as a time reference.



2.4 Configuration

2.4.1 AE Title/ Presentation Address Mapping

2.4.1.1 Local AE Titles

NX 2.0.8600/3.0.8600 uses the AE Titles and TCP/IP Ports configured by means of the "Workstation Service & Configuration Tool". The Field Service Engineer can configure the TCP Port via the "Workstation Service & Configuration Tool". No Default AE Titles are provided. The AE Titles must be configured during installation. The local AE Title used by each individual application can be configured independently of the AE Title used by other local applications.

Table 2.4-1: AE Title Configuration Table

Application Entity	Default AE Title	Default TCP/IP Port
Storage	No Default	104
Hardcopy	No Default	Not Applicable
RIS	No Default	Not Applicable
MPPS	No Default	Not Applicable

2.4.1.2 Remote AE Title/ Presentation Address Mapping

The AE title, host names and port numbers of remote applications are configured using the "Workstation Service & Configuration Tool".

2.4.1.2.1 Storage

The "Workstation Service & Configuration Tool" must be used to set the AE Titles, portnumbers, host-names and capabilities for the remote Storage SCPs. Associations will only be accepted from known AE Titles while associations from unknown AE Titles will be rejected (an AE Title is known if it can be selected within the "Workstation Service & Configuration Tool"). Multiple remote Storage SCPs can be defined. Any Storage SCP can be configured to be an "Archive" device causing storage commitment to be requested for images or presentation states transmitted to the device.

Storage Commit can be enabled or disabled.

The Archive Connection can be tested by means of a DICOM Ping (C-echo) test to the archive.

2.4.1.2.1.1 Archive options

Sending images to an archive can be done by means of the following SOP classes: CR, DX and MG for presentation or DX and MG for processing. The latter is a RAW image, without any annotations or measurements burned in.

Image pixels can be sent in the requested output type (configurable) depending on the used SOP class and whether GSPS is supported or not⁶.



 $^{^{\}rm 6}$ anonymous archiving (i.e. without patient demographics) is not supported

CR image, WITHOUT GSPS:

- 8 bit OD
- 8 bit OD Gamma correction
- 8 bit P-Value
- 12-bit OD
- 12-bit OD Gamma correction
- 12 bit P-Value
- 12-bit OD REL
- 12-bit Image + VOI Lut OD REL
- 12-bit Image + VOI Lut Gamma
- 15-bit Image + VOI Lut P-Value

Note: it is possible to send P-values even in CR images, using the (2050,0020) Presentation Lut Shape = "Identity" in the General Image Module.

CR image, GSPS ENABLED:

- → Only P-value output formats are allowed, since the output of GSPS has to be P-values anyway:
- 8 bit P-Value
- 12 bit P-Value
- 15-bit Image + VOI Lut P-Value

<u>Note:</u> when GSPS is enabled, the LUT tables in the GSPS are a copy of the LUTs in the image object.

<u>DX image "for presentation" and/or MG image "for presentation", both with or without GSPS:</u>

- 8 bit P-Value
- 12 bit P-Value
- 15-bit Image + VOI Lut P-Value

DX image "for processing" or MG image "for processing"

- → this is always without GSPS, as it is the raw image.
- → the output type cannot be chosen either.



Livelink NodeID 32631858

Agfa HealthCare 10 May, 2011

Table 2.4-2: Overview of the PACS DICOM CR-Image Types supported by NX 2.0.8600/3.0.8600.

	PI	M-Lut Rescale		VOI-Lut			P-LUT	MU1	MU2	
				_				LUT-		
	(1)	Intercept	Slope	Туре	Explanation	WinCenter	WinWidth	Shape	(2)	(3)
Description	28,0004	28,1052	28,1053	28,1054	28,3003	28,1050	28,1051	2050,0020		
0 1:4 00	T	I	1	T	ı	ı	I	1	ı	
8-bit OD	M1	200	10.9804	OD	-	1600	2800	-	Х	Х
	M2	3000	-10.9804	OD	-	1600	2800	-	Х	Х
8-bit ODGAMMA	M1	200	10.9804	OD	-	1600	2800	-	Χ	Х
	M2	3000	-10.9804	OD	-	1600	2800	-	Х	Х
8-bit P-Value	M1	0.0	1.0	P-VALUES	-	128	256	INVERSE	Х	Х
	M2	0.0	1.0	P-VALUES	-	128	256	IDENTITY	Х	Х
12-bit OD	M1	200	0.684	OD	-	1600	2800	-	Х	Х
	M2	3000	-0.684	OD	_	1600	2800	-	Х	Х
12-bit ODGAMMA	M1	200	0.684	OD	-	1600	2800	-	Х	Х
	M2	3000	-0.684	OD	_	1600	2800	-	Х	Х
12-bit P-Value	M1	0.0	1.0	P-VALUES	_	2048	4096	INVERSE	Х	Х
	M2	0.0	1.0	P-VALUES	_	2048	4096	IDENTITY	Х	X
	1112	0.0	1.0	1 77.2020		2010	1000	I DEITHILL		
12-bit OD REL	M1	0.0	1.0	OD REL	Ī_	2048	4096	Ī_	Х	Х
	M2	0.0	1.0	OD REL	_	2048	4096	_	Х	X
	IVIZ	0.0	1.0	OBTREE		2040	1 4000			
12-bit Image> VOI Lut OD REL	M1	0.0	1.0	LOG_E REL	E25, NK5	- (7)	- (7)	Ī_	Х	
(12)	M2	0.0	1.0	LOG_E REL	E25, NK5	- (7)	- (7)	-	X	
12-bit image> VOI Lut	M1	0.0	1.0	LOG_E REL	E25, NK5	- (7)	- (7)	-	X	
ODGamma (12)	M2	0.0	1.0			` '	` '	-	X	
15-bit Image> VOI Lut P-Value				LOG_E REL	E25, NK5	- (7)	- (7)	-		
(15)	M1	0.0	1.0	P-VALUES	E25, NK5	- (7)	- (7)	INVERSE	Х	
	M2	0.0	1.0	P-VALUES	E25, NK5	- (7)	- (7)	IDENTITY	X	
42 hit leases > VOLUM OD DEL	1	I	I	1	1	I	I	ı	T	
12-bit Image> VOI Lut OD REL (12)	M1	0.0	1.0	LOG_E REL	-	- (7)	- (7)	-		Х
,	M2	0.0	1.0	LOG_E REL	-	- (7)	- (7)	-		Х
12-bit Image> VOI Lut ODGamma (12)	M1	0.0	1.0	LOG_E REL	-	- (7)	- (7)	-		Х
, ,	M2	0.0	1.0	LOG_E REL	-	- (7)	- (7)	-		Х
15-bit Image> VOI Lut P-Value Lin	M1	0.0	1.0	P-VALUES	-	WC (9)	WW (9)	INVERSE		Х
	M2	0.0	1.0	P-VALUES	-	WC (9)	WW (9)	IDENTITY		Х
15-bit Image> VOI Lut P-Value	M1	0.0	1.0	P-VALUES	-	WC (7)	WW (7)	INVERSE		Х
(15)	M2	0.0	1.0	P-VALUES	_	WC (7)	WW (7)	IDENTITY		Х

- (1) Photometric Interpretation : MONOCHROME1 (M1) or MONOCHROME2 (M2)
- (2) Formats supported by Musica1 processing
- (3) Formats supported by Musica2 processing
- (7) WinCenter/WinWidth are not present. Instead LUT Data (0028,3006) in VOI LUT sequence is present.
- (9) Values are in pixel values (e.g. 16384, 16384). LUT Data (0028,3006) is not present (no VOI LUT sequence).
- (12) After application of the VOI Lut, the bit depth will be equal to the bit depth before application of the VOI Lut, i.e. 12 bit
- (15) After application of the VOI Lut, the bit depth will be equal to the bit depth before application of the VOI Lut, i.e. 15 bit

The above table should be read as follows:

- This table contains the properties for each DICOM CR-Image Type. The relevant DICOM tags are shown in the column headers and the values that define a specific DICOM CR-Image Type can be found below the corresponding tag.
- The PACS DICOM CR-Image Types supported by NX 2.0.8600/3.0.8600 are marked with an "X".



2.4.1.2.2 RIS

The "Workstation Service & Configuration Tool" must be used to set the AE Title, port-number, host-name and capabilities of the remote Modality Worklist SCP.

Only one single remote Modality Worklist SCP can be defined at the same time.

2.4.1.2.2.1 Configuration of a RIS

2.4.1.2.2.1.1 Query keys

Query keys are used when the RIS connection is configured for DICOM Modality Worklist. In the configuration Tool, the user is allowed to enter and/or modify certain query keys. Based on these keys, the worklist will be populated at the next RIS query.

See Table 2.2-45.

2.4.1.2.2.1.2 **Protocol Codes**

Note on Japanese Protocol Codes

In Japan, the use of protocol codes is slightly different. See the guidelines of the JIRA and JAHIS [JAPAN].

Each Scheduled Protocol Code Sequence consists of the following information:

Table 2.4-3: Information in a Japanese Scheduled Protocol Code Sequence.

Item	Coding Scheme Designator	No. of items	Code Value/Code Meaning
Procedure content	JJ1017T	1	Specified in Section 5.3 ⁷
Target region	JJ1017P	1	Specified in Section 5.4 ⁷
Imaging direction	JJ1017D	0-N	Specified in Section 5.5 ⁷

(Table copied from [JAPAN], p.9)

Each item mentioned in the table is wrapped in a scheduled protocol code sequence item. As shown in the table, for each item a different coding scheme designator is used.

In practice, a triplet (with the imaging direction possibly omitted) refers to a single Exposure Type in the NX 2.0.8600/3.0.8600 exposure tree.

Example of a Japanese SPS

Example of a Scheduled Protocol Code Sequence in a Japanese SPS:

Coding Scheme Designator	Coding Scheme Version	Code Value	Code Meaning
JJ1017T	1.0	GX.01.00	Radiography – General Radiography – NOS
JJ1017P	1.0	25.6.201	Chest – Respiratory System – Lung
JJ1017D	1.0	G-5200	Anterior to posterior
JJ1017D	1.0	G-A101	Left lateral

This SPS schedules 2 exposures: Chest AP and Chest LL

NX 2.0.8600/3.0.8600 can be configured for the use of the Japanese system of Protocol Codes (JJ1017) by means of the "Workstation Service & Configuration Tool".

⁷ See guidelines of the JIRA and JAHIS [JAPAN].



2.4.1.2.2.2 Configuration of RIS Mapping

RIS mapping defines how incoming worklist attributes from the RIS are mapped to the SPS elements.

With RIS mapping, the incoming SPS attributes of the RIS are mapped to the internal data structure of NX 2.0.8600/3.0.8600. Standard the system will provide a default (1:1) mapping. However in cases where the RIS sends out the RIS data in a non DICOM conformant way, the customization of the mapping needs to be done by the operator. This can be done in the "Workstation Service & Configuration Tool".

2.4.1.2.3 MPPS

MPPS reporting can be enabled/ disabled by the operator.

The "Workstation Service & Configuration Tool" must be used to set the AE Title, portnumber, host-name and capabilities of the remote MPPS SCP. Only one single remote MPPS SCP can be defined at a time.

2.4.1.2.4 **Printing**

The "Workstation Service & Configuration Tool" must be used to set the AE Titles, portnumbers, host-names and capabilities for the printers. Only the supported printers can be configured. Multiple printers can be defined.

The DICOM attributes per printer that are configurable are defined in Table 2.2-24, Table 2.2-27 and Table 2.2-29.

Additionally, the following parameters can be configured:

Table 2.4-4: Configurable Printer parameters.

Parameter	Configurable (yes/no)
Name	Yes
Description	Yes
Use N-Events	Yes
IP Address	Yes
Port Number	Yes
AE Title	Yes
SSL Enabled	Yes

2.4.2 Queue Management & Job description

2.4.2.1 DICOM Store AE

2.4.2.1.1 Queue description

Each Remote Store AE destination has its own configuration (as described in § 2.4.1.2.1) and queue. For each destination, a different retry policy can be configured.

It is possible to configure the rerouting of a DICOM Store queue. A typical example for when this is needed is a PACS that is temporarily down. The queue can be rerouted to a web server. This web server will then later on forward the images to the PACS. A DICOM Store queue can only be rerouted to another DICOM Store queue with:



- The same output type configured (this includes the SOP class to be used)
- The same GSPS support

If the new destination is configured for Storage Commitment, the storage commit request will be sent to the new destination when processing the job.

By means of a SENT-flag, an image that has already been successfully sent to a specific archive cannot be sent to that archive twice. The SENT-flag can be applied to all DICOM store destinations, including both the archive and the other softcopy destinations (e.g. viewing stations).

2.4.2.1.2 Job description

One archive job can contain multiple images. All these images and their GSPS's will be sent to the archive through a single association.

The user can perform the following actions on existing jobs: "Delete job" and "Expedite job".

When an image in the archive job does not reach its destination, or when the storage commit replies "time out", the job is FAILED.

2.4.2.2 DICOM Print AE

There is only one entry per print job (with possible multiple sheets) in the queue.

All queue actions are done on one print job: retry, reprint, expedite ...

2.4.3 Parameters

The specification of important operational parameters, and if configurable, their default value and range, are specified in the table below.

The parameters that apply to all Application Entities are specified in the "General Parameters" section. Those specific to particular Applications are specified in separate sections specific to each AE.

Table 2.4-5: Configurable Parameters for NX 2.0.8600/3.0.8600.

Parameter	Configurable (yes/no)	Default value
General Parameters		
Max PDU Receive Size	No	65542
Max PDU Send Size (larger PDUs will never be sent, even if the receiver supports a larger Max PDU Receive Size. If the receiver supports a smaller Max PDU Receive Size then the Max PDU Send Size will be reduced accordingly for the duration of the Association. Max PDU Receive Size information is exchanged during DICOM Association Negotiation in the Maximum Length Sub-Item of the A-ASSOCIATION-RQ and A-ASSOCIATE-AC)	No	65542
Time-out waiting for an acceptance or rejection response to an Association Request (Application Level Timeout)	No	15 minutes
Time-out waiting for a response to an Association release request (Application Level Timeout)	No	15 minutes
Time-out waiting for completion of a TCP/IP connect request (Low-level timeout)	No	100 seconds
Time-out awaiting a Response to a DIMSE Request (Low-Level Timeout)	No	100 seconds



Parameter	Configurable (yes/no)	Default value
Time-out for waiting for data between TCP/IP-packets (Low Level Timeout)	No	100 seconds
Storage parameters		
Storage SCU time-out waiting for a response to a C-STORE-RQ	No	15 minutes
Number of times a failed send job may be retried	No	Manually: There's no restriction of the number of retries of failed jobs as long as they aren't deleted.
Delay between retrying failed send jobs	No	N/A
Supported Transfer Syntaxes (separately configurable for each remote AE)	Yes	
Secure DICOM (SSL)	Yes	
Is Archive? ⁸	Yes	
Storage Commit Parameters		
Enable Storage Commit	Yes	
Enable secure DICOM Connection	Yes	
Timeout waiting for a Storage Commitment Notification (maximum duration of applicability for a Storage Commitment Transaction UID).	Yes	
Modality Worklist Parameters		
Modality Worklist SCU time-out waiting for the final response to a C-FIND-RQ	No	15 minutes
Maximum number of Worklist Items	No	400
Supported Transfer Syntaxes for Modality Worklist	No	Implicit VR Little Endian Explicit VR Little Endian
Delay between automatic Worklist Updates	Yes	
MPPS Parameters		
Enable MPPS Reporting	Yes	
MPPS SCU time-out waiting for a response to a N-CREATE-RQ	No	15 minutes
MPPS SCU time-out waiting for a response to a N-SET-RQ	No	15 minutes
Supported Transfer Syntaxes for MPPS	No	Implicit VR Little Endian Explicit VR Little Endian
Print Parameters		
Print SCU time-out waiting for a response to a N-CREATE-RQ	No	10 minutes
Print SCU time-out waiting for a response to a N-SET-RQ	No	10 minutes
Print SCU time-out waiting for a response to a N-ACTION-RQ	No	10 minutes
Supported Transfer Syntaxes (separately configurable for each remote printer)	No	Taken from printer device model provided by Agfa.
Number of times a failed print-job may be retried	No	Automatically : 8 times



⁸ If yes, images sent to this destination will be referenced in the MPPS.

Parameter	Configurable (yes/no)	Default value
Delay between retrying failed print-jobs	No	2 times immediately, then the job gets parked for 3 minutes and retried 3 times again. In case the job still fails, it is parked for 5 minutes and retried 3 times.
Print SCU time-out waiting for a response to a N-CREATE-RQ	No	10 minutes



3 MEDIA INTERCHANGE

NX 2.0.8600/3.0.8600 is able to create or read DICOM Interchange media. The related capabilities are described in the following sections.

3.1 Implementation Model

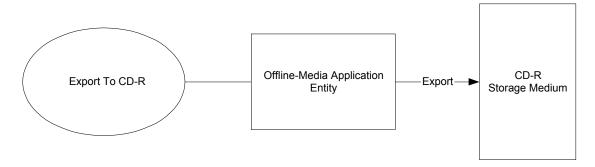


Figure 3.1-1: Application Data Flow Diagram for Media Storage

The Offline-Media Application Entity exports DICOM images and Presentation States to a CD-R Storage medium. It is associated with the local real-world activity "Export Images". "Export Images" is performed upon user request.

3.1.2 Functional Definition of AEs

3.1.3 Sequencing of Real World Activities

At least one image or presentation state must exist and be selected before the Offline-Media Application Entity can be invoked. The Offline-Media Application Entity is invoked through the local real-world activity "Export Images".

The operator must insert a new (blank) CD-R media before invocation of the Offline-Media Application Entity. If no CD-R is inserted, the Offline-Media Application Entity will prompt for a media to be inserted before starting to write to the CD-R device. The export job can be canceled from the job queue by clicking "Cancel" on this prompt.

Processed Images are exported in standard DICOM format. A Dicom Viewer is burned with the images on the CD, to view these images later on. The images can be read by any Dicom Compatible application.

Export to a hard disk is NOT supported by NX 2.0.8600/3.0.8600.



Page 64 of 97

Agfa HealthCare 10 May, 2011

3.1.4 File Meta Information for Implementation Class and Version

The implementation information written to the File Meta Header in each file is:

Table 3.1-1: File Meta Implementation Class and Version Name

Implementation Class UID	1.3.51.0.1.3
Implementation Version Name	AGFA DTF1.0.XX ⁹

3.2 **AE Specifications**

3.2.1 Offline-Media Application Entity Specification

The Offline-Media Application Entity provides standard conformance to the DICOM Interchange Option of the Media Storage Service Class. The Application Profiles and roles are listed below:

Table 3.2-1: AE Related Application Profiles, Real World Activities and Roles

Application Profile Supported	Real-World Activity	Roles	SC Option
Portable data for imaging	Export to CD-R	FSC	Interchange
		(creation of a File-Set)	

3.2.1.1 Real World Activities

3.2.1.1.1 Real World Activity - Export to CD-R

The Offline-Media Application Entity acts as an FSC using the interchange option when requested to export SOP Instances from the local database to a CD-R medium. If the current contents selection does not fit on a single media, an error message is displayed and the export will fail. The user will be prompted to insert an empty CD-R for each export job. The contents of the export job will be written together with a corresponding DICOMDIR, which is placed in the root directory, to a single-session CD-R. Writing in multi-session mode is supported. The user can cancel an export job in the job queue.

The file names and directory names may reflect the patient name or ID if necessary, but in case the operator selects "anonymous export" these names and IDs should not refer to the actual patient. The aim of anonymous export is that any data, which could be used to derive the identity of the patient, is removed from the image. This includes all dates, UID and other ID's, patient related information and all related physician's names. All attributes from the following modules are therefore blanked:

- Patient
- Patient Study
- Patient Medical
- General Study
- General Series
- DX Series
- SOP Common
- General Image

⁹ XX is the build version number.



Exceptions exist for attributes which are necessary to correctly import or interpret the image. Therefore the following values are kept or replaced by generated values:

Table 3.2-2: Necessary Values when performing an Anonymous Export.

Attribute	Tag	Set to
Patient's Name	(0010,0010)	"Anonymous"
Study Instance UID	(0020,000D)	Keep value
Modality	(0008,0060)	Keep value
Series Instance UID	(0020,000E)	Keep value
Laterality	(0020,0060)	Keep value
Series description	(0008,103E)	Keep value
Protocol name	(0018,1030)	Keep value
Body Part Examined	(0018,0015)	Keep value
Smallest Pixel Value in Series	(0028,0108)	Keep value
Largest Pixel Value in Series	(0028,0109)	Keep value
Presentation Intent Type	(0008,0068)	Keep value
SOP Instance UID	(0008,0018)	Keep value
SOP Class UID	(0008,0016)	Keep value
Specific character set	(0008,0005)	Keep value
Patient Orientation	(0020,0020)	Keep value
Image type	(0008,0008)	Keep value
Image comments	(0020,4000)	Keep value
Presentation LUT shape	(2050,0020)	Keep value

3.2.1.1.1.1 Media Storage Application Profile

The Offline-Media Application Entity supports the STD-GEN-CD Application Profile.

3.2.1.1.1.1 Options

The Offline-Media Application Entity supports the SOP Classes and Transfer Syntaxes listed in the Table below:

Table 3.2-3: IOD'S, SOP Classes and Transfer syntaxes for offline media

IOD	SOP Class UID	Transfer Syntax	Transfer Syntax UID	
CR Image Storage	1.2.840.10008.5.1.4.1.1.1	Explicit VR Little Endian	1.2.840.10008.1.2.1	
Digital X-Ray Image Storage – For Presentation	1.2.840.10008.5.1.4.1.1.1.1	Explicit VR Little Endian	1.2.840.10008.1.2.1	
Digital X-Ray Image Storage – For Processing	1.2.840.10008.5.1.4.1.1.1.1	Explicit VR Little Endian	1.2.840.10008.1.2.1	
Grayscale Softcopy Presentation State Storage	1.2.840.10008.5.1.4.1.1.11.1	Explicit VR Little Endian	1.2.840.10008.1.2.1	
Digital Mammography Image Storage – For Presentation	1.2.840.10008.5.1.4.1.1.1.2	Implicit VR Little Endian	1.2.840.10008.1.2	
Digital Mammography Image Storage – For Processing	1.2.840.10008.5.1.4.1.1.1.2.1	Implicit VR Little Endian	1.2.840.10008.1.2	



3.3 Media Configuration

The Source AE Title in the File Meta Information is the AE Title that can be configured in the General Settings in the "Workstation Service & Configuration Tool".



4 SUPPORT FOR EXTENDED CHARACTER SETS

NX 2.0.8600/3.0.8600 supports the following character sets:

	100 100 (1 (10)	Dania CO Cat
•	ISO-IR 6 (default)	Basic G0 Set
•	ISO-IR 100	Latin Alphabet No. 1
•	ISO-IR 101	Latin Alphabet No. 2
•	ISO-IR 109	Latin Alphabet No. 3
•	ISO-IR 110	Latin Alphabet No. 4
•	ISO-IR 148	Latin Alphabet No. 5
•	ISO-IR 126	Greek
•	ISO-IR 144	Cyrillic
•	ISO-IR 127	Arabic
•	ISO-IR 13	Japanese
•	ISO-IR 138	Hebrew
Chines	e Character Sets	
•	GB18030	GB18030-2000
•	ISO 2022 B5	Big 5
•	ISO 2022 GBK	GB 2313-80
Japane	se Character Sets	
•	ISO 2022 IR 87	ASCII and Kanji
•	ISO 2022 IR 13 ISO 2022 IR 87	Katakana, Roman and Kanji
•	ISO 2022 IR 159	Japanese suppl. Kanji
Other C	Character Sets	
•	ISO 2022 IR 126	Greek
•	ISO 2022 IR 144	Cyrillic
•	ISO 2022 IR 138	Hebrew
•	ISO 2022 IR 149	Korean
•	ISO 2022 IR 127	Arabic
•	ISO 2022 IR 100	Latin alphabet No 1
•	ISO 2022 IR 101	Latin alphabet No 2
•	ISO 2022 IR 109	Latin alphabet No 3
•	ISO 2022 IR 110	Latin alphabet No 4
•	ISO 2022 IR 148	Latin alphabet No 5
•	UTF-8	Unicode



5 SECURITY

5.1 Security Profiles

NX 2.0.8600/3.0.8600 supports the following profiles:

- Basic TLS Secure Transport Connection Profile
- Basic Network Address Management Profile
- > Basic Time synchronization Profile

5.2 Association Level Security

NX 2.0.8600/3.0.8600 supports secure associations using TLS. Associations are only allowed to be opened when they are received from an AE title that is known to the Workstation (i.e. the specific AE title has been configured in the "Workstation Service & Configuration Tool").

5.3 Application Level Security

NX 2.0.8600/3.0.8600 supports application level security by means of role based access control. These user roles are associated to the Windows XP users. In the "Workstation Service & Configuration Tool", user roles can be assigned to certain accounts. Some of the user roles can be modified or new ones can be created by a user with the appropriate rights.

By default the workstation will be configured to automatically log the current user out after a certain period of non-activity.

Audit logging to an external repository is supported.

NX 2.0.8600/3.0.8600 can be configured to get its time from an NTP-server.



6 ANNEXES

6.1 IOD Contents

6.1.1 Created SOP Instances

The following tables use a number of abbreviations. The abbreviations used in the "Presence of Value"- column, are:

- > VNAP Value Not Always Present (attribute sent zero length if no value is present)
- > ANAP Attribute Not Always Present
- > ALWAYS Always Present with a value
- > EMPTY Attribute is sent without a value

The abbreviations used in the "Source"-column:

- > USER the attribute value source is from User input
- > AUTO the attribute value is generated automatically
- > MWL the attribute value is the value received from the Modality Worklist
- CONFIG the attribute value source is a configurable parameter

6.1.1.1 Common Modules

Table 6.1-1: Common Modules

Attribute Name	Tag	VR	Value	Presence of Value	Source			
	Patient							
	Patient Identification							
Patient's Name	(0010,0010)	PN		VNAP	User / MWL			
Patient ID	(0010,0020)	LO		VNAP	User / MWL			
Issuer of Patient ID	(0010,0021)	LO		ANAP	MWL			
Other Patient IDs	(0010,1000)	LO		ANAP	MWL / MWL			
Other Patient Names	(0010,1001)	PN		ANAP	MWL			
Patient's Birth Name	(0010,1005)	PN		ANAP	MWL			
Patient's Mother's Birth Name	(0010,1060)	PN		ANAP	MWL			
Medical Record Locator	(0010,1090)	LO		ANAP	MWL			
	Pa	atient [Demographic					
Patient's Age	(0010,1010)	AS		ANAP	User / MWL			
Occupation	(0010,2180)	SH		ANAP	MWL			
Confidentiality Constraint on Patient Data Description	(0040,3001)	LO		ANAP	MWL			
Patient's Birth Date	(0010,0030)	DA		VNAP	User / MWL			
Patient's Birth Time	(0010,0032)	TM		VNAP	User / MWL			
Patient's Sex	(0010,0040)	CS		VNAP	User / MWL			
Patient's Insurance Plan Code Sequence	(0010,0050)	SQ		ANAP	MWL			
> Code Sequence								
> Patient's Primary Language Code	(0010,0102)	SQ		ANAP	MWL			



10 May, 2011

Attribute Name	Tag	VR	Value	Presence of Value	Source			
Modifier Sequence								
>> Code Sequence								
Patient's Size	(0010,1020)	DS		ANAP	User / MWL			
Patient's Weight	(0010,1030)	DS		ANAP	User / MWL			
Patient's Address	(0010,1040)	LO		ANAP	MWL			
Military Rank	(0010,1080)	LO		ANAP	User / MWL			
Branch of Service	(0010,1081)	LO		ANAP	User / MWL			
Country of Residence	(0010,2150)	LO		ANAP	MWL			
Region of Residence	(0010,2152)	LO		ANAP	MWL			
Patient's Telephone Numbers	(0010,2154)	SH		ANAP	MWL			
Ethnic Group	(0010,2160)	SH		ANAP	User / MWL			
Patient's Religious Preference	(0010,21F0)	LO		ANAP	MWL			
Patient Comments	(0010,4000)	LT		ANAP	User / MWL			
Visit Status								
Referenced Patient Sequence	(0008,1120)	SQ		ANAP	MWL			
>Referenced SOP Class UID	(0008,1150)	UI		ANAP	MWL			
>Referenced SOP Instance UID	(0008,1155)	UI		ANAP	MWL			
Visit Status ID	(0038,0008)	CS		ANAP	MWL			
Current Patient Location	(0038,0300)	LO		ANAP	MWL			
Patient's Institution Residence	(0038,0400)	LO		ANAP	MWL			
Visit Comments	(0038,4000)	LT		ANAP	Auto			
		Patier	it Medical	<u> </u>				
Medical Alerts	(0010,2000)	LO		ANAP	MWL			
Contrast Allergies	(0010,2110)	LO		ANAP	MWL			
Smoking Status	(0010,21A0)	CS		ANAP	User / MWL			
Pregnancy Status	(0010,21C0)	US		ANAP	User / MWL			
Last Menstrual Date	(0010,21D0)	DA		ANAP	User / MWL			
Special Needs	(0038,0050)	LO		ANAP	MWL			
Patient State	(0038,0500)	LO		ANAP	MWL			
Additional Patient's History	(0010,21B0)	LT		ANAP	MWL			
Study								
General Study								
Study Instance UID	(0020,000D)	UI		ALWAYS	MWL / Auto			
Study Date	(0008,0020)	DA		ALWAYS	Auto			
Study Time	(0008,0030)	TM		ALWAYS	Auto			
Referring Physician's Name	(0008,0090)	PN		VNAP	User / MWL			
Referring Physician Identification	(0000 0000)							
Sequence	(0008,0096)	SQ	Requested Procedure	ANAP	MWL			
			ID or generated for unscheduled (app A					
Study ID	(0020,0010)	SH	IHE note 5)	ALWAYS	Auto / MWL			
Accession Number	(0008,0050)	SH		VNAP	User / MWL			
Study Description	(0008,1030)	LO	Performed Procedure step Description	ANAP	Auto			
Physician(s) of Record	(0008,1048)	PN		ANAP	MWL			
Physician(s) of Record	(0000 4040)	00		ANIAD	N 4\ A / I			
Identification Sequence Name of Physician(s) Reading	(0008,1049)	SQ		ANAP	MWL			
Study Physician(s) Reading Study	(0008,1060)	PN		ANAP	MWL			
Identification Sequence	(0008,1062)			ANAP	User			



Attribute Name	Tag	VR	Value	Presence of Value	Source			
Referenced Patient Sequence	(0008,1120)	SQ		ANAP	MWL			
>Referenced SOP Class UID	(0008,1150)	UI		ANAP	MWL			
>Referenced SOP Instance UID	(0008,1155)	UI		ANAP	MWL			
Procedure Code Sequence	(0008,1032)	SQ		ANAP	MWL			
Patient Study								
Admitting Diagnoses Description	(0008,1080)	LO	The Olday	ANAP	MWL			
Admitting Diagnoses Code	(0000,1000)	LO		AINAI	IVIVVL			
Sequence	(0008,1084)	SQ		ANAP	MWL			
Patient's Age	(0010,1010)	AS		ANAP	User / MWL			
Patient's Size	(0010,1020)	DS		ANAP	User / MWL			
Patient's Weight	(0010,1030)	DS		ANAP	User / MWL			
Occupation	(0010,1030)	SH		ANAP	MWL			
•	,							
Additional Patient's History	(0010,21B0)	LT		ANAP	MWL			
Series								
General Series								
Modality	(0008,0060)	CS		ALWAYS	Config, >Archive settings SOP Class			
			Different for each					
Series Instance UID	(0020,000E)	UI	image	ALWAYS	Auto			
Series Number	(0020,0011)	IS		ALWAYS	Auto			
Laterality	(0020,0060)	cs	Based on protocol code	ALWAYS	User / Auto			
Performing Physicians' Name	(0008,1050)	PN		ANAP	User			
Performing Physician's Identification Sequence	(0008,1050)	SQ		ANAP	MWL			
Protocol Name	(0018,1030)	LO		ANAP	Auto			
Series Description	(0008,103E)	LO	Exposure Type Name	ALWAYS	Auto			
Operators' Name	(0008,1070)	PN	Depending on security setting either auto filled in with login	ALWAYS	User / Auto			
Referenced Performed Procedure Step Sequence	(0008,1111)	SQ		ANAP	Auto			
>Referenced SOP Class UID	(0008,1150)	UI		ANAP	Auto			
>Referenced SOP Instance UID	(0008,1155)	UI		ANAP	Auto			
Patient Position	(0018,5100)	CS	Empty	ANAP				
Smallest Pixel Value in Series	(0028,0108)	US	Lilipty	NEVER				
Largest Pixel Value in Series	, ,	US		NEVER				
•	(0028,0109)				N 43 4 / 1			
Request Attributes Sequence	(0040,0275)	SQ		ANAP	MWL			
>Requested Procedure ID	(0040,1001)	SH		ANAP	MWL			
>Reason for the Requested Procedure	(0040,1002)	LO						
>Reason for Requested Procedure	(0070,1002)	10						
Code Sequence	(0040,100A)	SQ	Screening/Diagnostic					
>Scheduled Procedure Step ID	(0040,0009)	SH	5 5 5 2 13 13 1 2 2 1 1 G	ANAP	MWL			
>Scheduled Procedure Step	(30.0,000)							
Description	(0040,0007)	LO		ANAP	MWL			
>Scheduled Protocol Code Sequence	(0040,0008)	SQ	10	ANAP	MWL			

¹⁰ The following rules are applicable for DICOM:



⁻ When 0008,102 was not supplied by the RIS, its value will be "UNKNOWN".

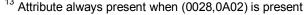
⁻ When 0008,103 was not supplied by the RIS, its value will be "UNKNOWN". - When 0008,104 was not supplied by the RIS, its value will be "UNKNOWN".

Attribute Name	Tag	VR	Value	Presence of Value	Source
>> Protocol Context Sequence	(0040,0440)	SQ			
>>>Content Item Modifier					
Sequence	(0040,0441)	SQ			
Performed Procedure Step ID	(0040,0253)	SH		ANAP	Auto
				Exam group	
Performed Procedure Step				names of exposures in	
Description	(0040,0254)	LO		the study	Auto
Performed Procedure Step Start	,			j	
Date	(0040,0244)	DA			Auto
Performed Procedure Step Start Time	(0040,0245)	TM			Auto
Comments on the Performed	(0040,0243)	I IVI			Auto
Procedure Step	(0040,0280)	LO		ANAP	Auto
·		Equ	ipment		
	G		Equipment		
Station Name	(0008,1010)	SH			Auto
Institution Name	(0008,0080)	LO		ANAP	MWL/ Config
Institution Address	(0008,0081)	ST		ANAP	MWL /Config
Institutional Department Name	(0008,1040)	LO		ANAP	MWL/ Config
Manufacturer	(0008,0070)	LO		ALWAYS	Auto (from digitizer)
Manufacturer's Model Name	(0008,0070)	LO		ALWAYS	Auto (from digitizer)
	, ,	LO		ALWAYS	Auto (Irom digitizer)
Device Serial Number	(0018,1000)	1			
Gantry ID	(0018,1008)	LO		ALWAYS	Auto
Software Versions	(0018,1020)	LO		ANAP	Auto
			nage		
	(0000 0040)	1	ral Image	41344346	
Instance Number	(0020,0013)	CS		ALWAYS	Auto
Patient Orientation	(0020,0020)	IS		ALWAYS	Auto
Content Date	(0008,0023)	DT		VNAP	Auto
Content Time	(0008,0033)	TM		VNAP	Auto
Image Type	(0008,0008)	CS		ALWAYS	Auto
Acquisition Number	(0020,0012)	IS		ANAP	Auto
Acquisition Date	(0008,0022)	DA		ALWAYS	Auto / User
Acquisition Time	(0008,0032)	TM		ALWAYS	Auto / User
Acquisition Datetime	(0008,002A)	DT		ALWAYS	Auto
Referenced Image Sequence	(0008,1140)	SQ		ANAP	
> Referenced SOP Class UID	(0008,1150)	UI		ANAP	
> Referenced SOP Instance UID	(0008,1155)	UI		ANAP	
> Referenced Frame Number	(0008,1160)	IS		ANAP	
> Purpose of Reference Code					
Sequence	(0040,A170)	SQ		ANAP	
Derivation description	(0008,2111)	ST		ANAP	Auto
Source Image Sequence	(0008,2112)	SQ		ANAP	Auto
> Referenced SOP Class UID	(0008,1150)	UI			
> Referenced SOP Instance UID	(0008,1155)	UI			
> Referenced Frame Number	(0008,1160)	IS			
> Purpose of Reference Code	(00.40.4.470)	0.0			
Sequence	(0040,A170)	SQ			
> Purpose of Reference Code Sequence	(0040,A170)	SQ		ANAP	Auto
Image Comments	(0020,4000)	LT		ANAP	User



Attribute Name	Tag	VR	Value	Presence of Value	Source
			When exposure is defined as QC in		
Quality Control Image	(0028,0300)	cs	study tree	ANAP	Auto
Burned in Annotation	(0028,0301)	CS	No	ALWAYS	Fixed
Lossy Image Compression	(0028,2110)	CS		EMPTY	Empty
Lossy Image Compression Ratio	(0028,2112)	DS		ANAP	Auto
Lossy Image Compression Method	(0028,2114)	CS		ANAP	Auto
Presentation LUT Shape	(2050,0020)	CS		ALWAYS	Config
Irradiation Event UID	(0008,3010)	CS		ALWAYS	Auto
	, , ,	Ima	ge Pixel		
Samples per Pixel	(0028,0002)	US	1	ALWAYS	Fixed
Photometric Interpretation ¹¹	(0028,0004)	CS	M1 or M2	ALWAYS	Auto
Rows	(0028,0010)	US		ALWAYS	Auto
Columns	(0028,0011)	US		ALWAYS	Auto
Pixel Aspect Ratio	(0028,0034)	IS		ANAP	Auto
Bits Allocated	(0028,0100)	US		ALWAYS	Auto
Bits Stored	(0028,0101)	US		ALWAYS	Auto
High Bit	(0028,0102)	US		ALWAYS	Auto
Pixel Representation ¹²	(0028,0103)	US		ALWAYS	Auto
Pixel Spacing Calibration Type	(0028,0A02)	CS	FIDUCIAL GEOMETRY	ANAP	Auto
Pixel Spacing Calibration	(0028 0404)	10	stitched image: "Stitching grid, 5x5cm" In case of ERMF tool: "Manually entered distance in cm" In case of calibration tool: "Manually entered size in cm of an	ALWAYS ¹³	Auto
Description	(0028,0A04)	LO	object in the image"		Auto
Pixel Data	(7FE0,0010)	OB	Common	ALWAYS	Auto
SOR Class LIID	(0009 0016)		Common	ALWAYS	Fived
SOP Class UID SOP Instance UID	(0008,0016)	UI		ALWAYS ALWAYS	Fixed Auto
	(0008,0018)			ANAP	
Specific Character Set	(0008,0005)	CS			Config
Instance Creation Date	(0008,0012)	DA		ALWAYS	Auto
Instance Creation Time	(0008,0013)	TM		ALWAYS	Auto
Instance Number	(0020,0013)	IS	attributos	ALWAYS	Auto
		rivate	LEFT_TOP_HO LEFT_TOP_VE RIGHT_TOP_VE RIGHT_TOP_VE LEFT_BOTTOM_HO LEFT_BOTTOM_VE RIGHT_BOTTOM_HO		
Scan direction	(0019,100E)	CS	RIGHT BOTTOM VE		

Fixed M1 when using DX for Processing
Depends on digitizer type. In case of DX for Processing, the pixel representation is fixed 0
Attribute always present when (0028,0A02) is present





10 May, 2011

Agfa HealthCare

Attribute Name	Тад	VR	Value	Presence of Value	Source
			Quality label for every		
			stitch zone :		
			G N		
Stitch Zone Parameters	(0019,1026)	LO	A 14	ANAP	Auto
			YES		_
Is IP gain calibration applied	(0019,1028)	CS	NO	ANAP	Auto
			Only available in case		
			that the image was scanned using a non-		
			Compact family		
Plate sensitivity	(0019,10F6)	DS	digitizer.	ANAP	Auto
•			Only available in case		
			that the image was		
			scanned using a non-		
Plate erasability	(0019,10F7)	DS	Compact family digitizer.	ANAP	Auto
Exposure Index	(0019,10FA)	IS	aigiti2011	ANAP ¹⁵	Auto
Deviation Index	(0019,10FB)	FL		ANAP ¹⁶	Auto
Target Exposure Index	(0019,10FC)	IS		ANAP ¹⁷	Auto
- J p	(2.2. 2).22. 2)		HIGH		
			MED (=default)		
	(00.40.40==		LOW		
Study Priority ID	(0019,10FE)	CS	NULL	ALWAYS	MWL / Config
Requested Procedure Description	(0032,1060)	LO		ANAP	Manual / MWL

6.1.1.2 **CR**

6.1.1.2.1 **CR Image IOD**

Table 6.1-2: IOD of Created CR Image SOP Instances

IE	Module	Reference	Presence of Module
Patient	Patient Identification	Table 6.1-1	ALWAYS
	Extended Patient	Table 6.1-1	If received from MWL
Study	General Study	Table 6.1-1	ALWAYS
	Patient Study	Table 6.1-1	ALWAYS
Series	General Series	Table 6.1-1	ALWAYS
	CR Series	Table 6.1-3	ALWAYS
Equipment	General Equipment	Table 6.1-1	ALWAYS
Image	General Image	Table 6.1-1	ALWAYS
	Image Pixel	Table 6.1-1	ALWAYS
	CR Image	Table 6.1-3	ALWAYS
	Modality LUT	Table 6.1-3	ALWAYS
	VOI LUT	Table 6.1-3	ALWAYS

¹⁴ Where:



Vxx.x Hxx.x: the deviation in cm from grid only stitched position in Vertical / Horizontal direction.

M G A: indicates the way the images are stitched: Manually corrected or manipulated / GRID auto stitched / Anatomical auto stitched.

Y N: result of patient movement estimation: Yes or No.

¹⁵ Present when NX is configured for EI and not for Igm

Present when NX is configured for EI and not for Igm and when the dose statistic is complete or fixed Present when NX is configured for EI and not for Igm and when the dose statistic is complete or fixed

IE	Module	Reference	Presence of Module
	SOP Common	Table 6.1-1	ALWAYS

6.1.1.2.2 **CR Modules**

HE/001355

Table 6.1-3: CR Modules of Created SOP Instances

Attribute Name	Tag	VR	Value	Presence of Value	Source				
		Serie	es						
CR Series									
View Position	(0018,5101)	CS	Based on protocol code	ALWAYS	Auto / User				
Focal Spot	(0018,1190)	DS	0 to 1 (mm), 0 = small focus, 1 = large focus		Auto/XRDI ⁽¹⁾				
Filter Type	(0018,1160)	SH			Auto				
Body Part Examined	(0018,0015)	CS	Based on protocol code	ALWAYS	Auto / User				
Collimator/ Grid Name	(0018,1180)	SH							
Plate Type	(0018,1260)	SH		ALWAYS	Auto				
Phosphor Type	(0018,1261)	LO		ANAP	Auto				
		lmag	је						
		CR Im	age						
Photometric Interpretation	(0028,0004)	cs		ALWAYS	Fixed per archive model				
KVP	(0018,0060)	DS		ANAP (1)	Auto				
Plate ID	(0018,1004)	LO		ALWAYS	Auto				
Distance Source to Detector	(0018,1110)	DS		ANAP (1)	Auto				
Distance Source to Patient	(0018,1111)	DS		ANAP (1)	Auto				
Exposure Time	(0018,1150)	IS		ANAP (1)	Auto				
X-Ray Tube Current	(0018,1151)	IS		ANAP (1)	Auto				
Exposure	(0018,1152)	IS		ANAP (1)	Auto				
Exposure in µAs	(0018,1153)	IS		ANAP (1)	Auto				
Imager Pixel Spacing	(0018,1164)	DS		ALWAYS	Auto				
Pixel Spacing	(0028,0030)	DS		ALWAYS	Auto				
Generator Power	(0018,1170)	IS		ANAP (1)	Auto				
Acquisition Device Processing Description	(0018,1400)	LO		ANAP	Auto				
Acquisition Device Processing Code	(0018,1401)	LO		ANAP	Auto				
Cassette Orientation	(0018,1402)	CS		ALWAYS	Auto / User				
Cassette Size	(0018,1403)	CS		ALWAYS	Auto				
Relative X-Ray Exposure	(0018,1405)	IS	Lgm value multiplied by 100	ANAP	Auto				
Exposure Index	(0018,1411)	DS		ANAP ¹⁸	Auto				
Target Exposure Index	(0018,1412)	DS		ANAP ¹⁹	Auto				
Deviation Index	(0018,1413)	DS		ANAP ²⁰	Auto				
Sensitivity	(0018,6000)	DS		ALWAYS	Config / User				
	N	/lodality	LUT						
Modality LUT Sequence	(0028,3000)	SQ		ANAP	Auto				
> LUT Descriptor	(0028,3002)	SS		ANAP	Auto				
> LUT Explanation	(0028,3003)	LO		ANAP	Auto				



Page 75 of 97

Present when NX is configured for EI and not for Igm

Present when NX is configured for EI and not for Igm and when the dose statistic is complete or fixed

Present when NX is configured for EI and not for Igm and when the dose statistic is complete or fixed

Attribute Name	Тад	VR	Value	Presence of Value	Source		
> Modality LUT Type	(0028,3004)	LO					
> LUT Data	(0028,3006)	SS		ANAP	Auto		
Rescale Intercept	(0028,1052)	DS		ANAP	Auto		
Rescale Slope	(0028,1053)	DS		ANAP	Auto		
Rescale Type	(0028,1054)	LO		ANAP	Auto		
VOILUT							
VOI LUT Sequence	(0028,3010)	SQ		ANAP	Config		
> LUT Descriptor	(0028,3002)	SS		ANAP	Auto		
> LUT Explanation	(0028,3003)	LO		ANAP	Auto		
> LUT Data	(0028,3006)	SS		ANAP	Auto		
Window Center	(0028,1050)	DS		ANAP	Auto		
Window Width	(0028,1051)	DS		ANAP	Auto		
Window Center & Width Explanation	(0028,1055)	LO		ANAP	Auto		

6.1.1.3 DX

6.1.1.3.1 DX Image IOD

Table 6.1-4: IOD of Created DX Image SOP Instances

IE	Module	Reference	Presence of Module
Patient	Patient Identification	Table 6.1-1	ALWAYS
	Extended Patient	Table 6.1-1	If received from MWL
Study	General Study	Table 6.1-1	ALWAYS
	Patient Study	Table 6.1-1	ALWAYS
Series	General Series	Table 6.1-1	ALWAYS
	DX Series	Table 6.1-5	ALWAYS
Equipment	General Equipment	Table 6.1-1	ALWAYS
Image	General Image	Table 6.1-1	ALWAYS
	Image Pixel	Table 6.1-1	ALWAYS
	Display Shutter	Table 6.1-5	When shutter is applied
	DX Anatomy	Table 6.1-5	ALWAYS
	DX Image	Table 6.1-5	ALWAYS
	DX Detector	Table 6.1-5	ALWAYS
	X-Ray acquisition dose	Table 6.1-5	When the XRDI Module is installed
	X-Ray Collimator	Table 6.1-5	When the XRDI Module is installed
	DX Positioning	Table 6.1-5	
	VOI LUT	Table 6.1-5	ALWAYS
	Acquisition Context	Table 6.1-5	ALWAYS
	SOP Common	Table 6.1-1	ALWAYS



6.1.1.3.2 DX Modules

Table 6.1-5: DX Module of Created SOP Instances

Attribute Name	Tag	VR	Value	Presence of Value	Source
			Series		
		D	X Series		
Modality	(0008,0060)	CS	DX	ALWAYS	Config
Referenced Performed Procedure Step Sequence	(0008,1111)	SQ		ANAP	Auto
> Referenced SOP Class UID	(0008,1150)	UI		ANAP	Auto
> Referenced SOP Instance UID	(0008,1155)	UI		ANAP	Auto
Presentation Intent Type	(0008,0068)	CS	For Processing/For Presentation	ALWAYS	Config
			Image		
		1	lay Shutter	T	T
Shutter Shape	(0018,1600)	CS		ANAP	User
Shutter Left Vertical Edge	(0018,1602)	IS		ANAP	User
Shutter Right Vertical Edge	(0018,1604)	IS		ANAP	User
Shutter Upper Horizontal Edge	(0018,1606)	IS		ANAP	User
Shutter Lower Horizontal Edge	(0018,1608)	IS		ANAP	User
Shutter Presentation Value	(0018,1622)	US		ANAP	User
	(0000 0040)		Anatomy	L ANIA D	
Anatomic Region Sequence > Anatomic Region Modifier	(0008,2218)	SQ		ANAP	Config / User
Sequence	(0008,2220)	SQ		ANAP	Config
Image Laterality	(0020,0062)	CS		ALWAYS	Config / User
			X Image ORIGINAL when coming from a digitizer, DERIVED when the image comes from a Save as new The sub-attribute IOD Specific Characteristics is filled in with the exposure type name for QA images		
Image Type	(8000,8000)	CS	(used by Auto-QC2)	ALWAYS	Auto
Samples per Pixel	(0028,0002)	US		ALWAYS	Auto
Photometric Interpretation	(0028,0004)	CS		ALWAYS	Config
Bits Allocated	(0028,0100)	US		ALWAYS	Auto
Bits Stored	(0028,0101)	US		ALWAYS	Auto
High Bit	(0028,0102)	US		ALWAYS	Auto
Pixel Representation	(0028,0103)	US		ALWAYS	Auto
Pixel Intensity Relationship	(0028,1040)	CS		ALWAYS	Auto
Pixel Intensity Relationship Sign	(0028,1041)	SS		ALWAYS	Auto
Rescale Intercept ²¹	(0028,1052)	DS	0 and 1	ALWAYS	Config
Rescale Slope 21	(0028,1053)	DS	0 and 1	ALWAYS	Config
Rescale Type	(0028,1054)	LO		ALWAYS	Config
Presentation LUT Shape	(2050,0020)	CS	IDENTITY	ALWAYS	Fixed
Lossy Image Compression	(0028,2110)	CS	00	ALWAYS	Fixed

²¹ Fixed when using DX for Processing



Attribute Name	Tag	VR	Value	Presence of Value	Source
Lossy Image Compression Ratio	(0028,2112)	DS		ANAP	Auto
Derivation Description	(0008,2111)	ST		ANAP	Auto
Acquisition Device Processing Description	(0018,1400)	LO		ANAP	Auto
Acquisition Device Processing Code	(0018,1401)	LO		ANAP	Auto
Patient Orientation	(0020,0020)	CS		ALWAYS	Auto
Calibration Image	(0050,0004)	CS		ANAP	Config
Burned in Annotation	(0028,0301)	CS	YES	ALWAYS	Fixed
VOI LUT Sequence	(0028,3010)	SQ		ANAP	Auto
>LUT Descriptor	(0028,3002)	SS		ANAP	Auto
>LUT Explanation	(0028,3003)	LO		ANAP	Auto
>LUT Data	(0028,3006)	SS		ANAP	Auto
Window Center	(0028,1050)	DS		ANAP	Auto
Window Width	(0028,1051)	DS		ANAP	Auto
Window Center & Width Explanation	(0028,1055)	LO		ANAP	Auto
		DX	Detector		
Detector Type	(0018,7004)	CS		ANAP	Auto
Detector Configuration	(0018,7005)	CS		ANAP ⁽¹⁾	Auto
Detector Description Detector Mode	(0018,7006) (0018,7008)	LT LT	0 = Phosphor IP 1 = Needle IP For the ADC Compact family of digitizers: - Label of the type of storage phosphor plates (e.g. MD10) For the DX/S family of digitizers, this is the Image plate ID. For the ADC Compact family	ALWAYS ANAP ⁽¹⁾	Auto Auto
			of digitizers, this is the		
Detector ID	(0018,700A)	SH	cassette ID.	ALWAYS	Auto
Date of Last Detector Calibration	(0018,700C)	DA		ANAP	Auto
Exposures on Detector Since Last Calibration Exposures on Detector Since	(0018,7010)	IS		ANAP	Auto
Manufactured Detector Time Since Last	(0018,1404)	IS		ANAP	Auto
Exposure	(0018,7012)	DS		ANAP ⁽¹⁾	Auto
Detector Active Time	(0018,7014)	DS		ANAP ⁽¹⁾	Auto
Detector Activation Offset From Exposure	(0018,7016)	DS		ANAP ⁽¹⁾	Auto
Detector Binning	(0018,701A)	DS		ANAP (1)	Auto
Detector Manufacturer Name Detector Manufacturer's Model	(0018,702A)	LO		ANAP (1)	Auto
Name	(0018,702B)	LO		ANAP (1)	Auto
Detector Conditions Nominal Flag	(0018,7000)	CS		ANAP (1)	Auto
Detector temperature	(0018,7001)	DS		ANAP (1)	Auto
Sensitivity	(0018,6000)	DS		ALWAYS	Config / User
Field of View Shape	(0018,1147)	CS		ANAP (1)	Auto



Agfa HealthCare

10 May, 2011

Attribute Name	Tag	VR	Value	Presence of Value	Source
Field of view Dimension(s)	(0018,1149)	IS		ANAP (1)	Auto
Field of View Origin	(0018,7030)	DS		ANAP (1)	Auto
Field of View Rotation	(0018,7032)	DS		ANAP	User
Field of View Horizontal Flip	(0018,7034)	CS		ANAP	User
mager Pixel Spacing	(0018,1164)	DS		ALWAYS	Auto
Pixel Spacing	(0028,0030)	DS		ALWAYS	Auto
Detector Element Physical Size	(0018,7020)	DS		ANAP	Auto
Detector Element Spacing	(0018,7022)	DS		ANAP	Auto
Detector Active Shape	(0018,7024)	CS	RECTANGLE	ALWAYS	Fixed
Detector Active Dimension(s)	(0018,7026)	DS	Cassette size translated into MM	ALWAYS	Auto
Detector Active Origin	(0018,7028)	DS		ANAP	Auto
Second receive origin	(0010,1020)		y Collimator	7 11 07 11	71010
Collimator Shape	(0018,1700)	CS	y commuter	ANAP	Auto / User
Collimator Left Vertical Edge	(0018,1702)	IS		ANAP	Auto / User
Collimator Right Vertical Edge	(0018,1704)	IS		ANAP	Auto / User
Collimator Upper Horizontal Edge	(0018,1704)	IS		ANAP	Auto / User
Collimator Lower Horizontal Edge	(0018,1708)	IS		ANAP	Auto / User
Center of Circular Collimator	(0018,1710)	IS		ANAP	Auto / User
Radius of Circular Collimator	(0018,1710)	IS		ANAP	Auto / User
Vertices of the Polygonal Collimator	(0018,1712)	IS		ANAP	Auto / User
Commator	(0018,1720)		 	ANAP	Auto / User
Projection Eponymous Name			Positioning I		
Code Sequence	(0018,5104)	SQ		ANAP	Auto
Patient Position	(0018,5100)	CS		ANAP	User
View Position	(0018,5101)	CS	Based on protocol code	ALWAYS	Auto / User
View Code Sequence	(0054,0220)	SQ	·	ANAP	Auto
Patient Orientation Code				(4)	
Sequence	(0054,0410)	SQ		ANAP (1)	Auto
Patient Orientation Modifier Code Sequence	(0054,0412)	SQ		ANAP (1)	Auto
Patient Gantry Relationship Code Sequence	(0054,0414)	SQ		ANAP (1)	Auto
Distance Source to Patient	(0018,1111)	DS		ANAP (1)	Auto
Distance Source to Detector	(0018,1111)	DS		ANAP (1)	Auto
Estimated Radiographic	(0010,1110)	100		AINAI	
Magnification Factor	(0018,1114)	DS	0.00 to 9.99	ANAP (1)	User/XRDI ⁽¹⁾
Positioner Type	(0018,1508)	CS		ANAP (1)	Auto
Positioner Primary Angle	(0018,1510)	DS	-180 to +180 (Degree)	ANAP (1)	Auto/XRDI ⁽¹⁾
Positioner Secondary Angle	(0018,1511)	DS		ANAP (1)	Auto
Detector Primary Angle	(0018,1530)	DS		ANAP (1)	Auto
Detector Secondary Angle	(0018,1531)	DS		ANAP (1)	Auto
Body Part Thickness	(0018,11A0)	DS	0 to 999 (mm)	ANAP	User/XRDI ⁽¹⁾
Compression Force	(0018,11A2)	DS	0 to 99 (kg)	ANAP	User/XRDI ⁽¹⁾
		-	cquisition dose		
(VP	(0018,0060)	DS	0 to 99	ANAP (1)	User/XRDI ⁽¹⁾
K-Ray Tube Current	(0018,1151)	IS		ANAP (1)	User/XRDI ⁽¹⁾
X-Ray Tube Current in μA	(0018,8151)	IS		ANAP (1)	User/XRDI ⁽¹⁾
,	•		0.45.00000 (***5)	ANAP (1)	User/XRDI ⁽¹⁾
Exposure Time	1 (0018.1150)	115	1 U to 99999 (ms)	I ANAP ` ′	I USEI/ARIJI
Exposure Time Exposure Time in µs	(0018,1150)	IS IS	0 to 99999 (ms)	ANAP (1)	User/XRDI ⁽¹⁾



Agfa HealthCare	10 May, 2011
-----------------	--------------

Attribute Name	Tag	VR	Value	Presence of Value	Source
Exposure in µAs	(0018,1153)	IS	0 to 999	ANAP (1)	Auto/XRDI ⁽¹⁾
Distance Source to Detector	(0018,1110)	DS		ANAP (1)	User/XRDI ⁽¹⁾
Distance Source to Patient	(0018,1111)	DS		ANAP (1)	Auto
Image Area Dose Product	(0018,115E)	DS		ANAP (1)	Auto
Body Part Thickness	(0018,11A0)	DS	0 to 999	ANAP (1)	User/XRDI ⁽¹⁾
Relative X-Ray Exposure	(0018,1405)	IS	Lgm value multiplied by 100	ANAP	Auto
Entrance Dose	(0040,0302)	US		ANAP (1)	User/XRDI ⁽¹⁾
Entrance Dose in mGy	(0040,8302)	US		ANAP (1)	User/XRDI ⁽¹⁾
Exposed Area	(0040,0303)	US		ANAP (1)	Auto
Distance Source to Entrance	(0040,0306)	DS		ANAP (1)	Auto
Comments on Radiation Dose	(0040,0310)	ST		ANAP (1)	Auto
X-Ray Output	(0040,0312)	DS		ANAP (1)	Auto
Half Value Layer	(0040,0314)	DS		ANAP (1)	Auto
Organ Dose	(0040,0316)	DS	0.0 to 99.9, 100 to 999, Calculation error = "" (4 blanks), >999mGy = "" (4 blanks)	ANAP (1)	User/XRDI ⁽¹⁾
Organ Exposed	(0040,0318)	CS		ANAP (1)	Auto
Exposure Index	(0018,1411)	DS		ANAP ²²	Auto
Target Exposure Index	(0018,1412)	DS		ANAP ²³	Auto
Deviation Index	(0018,1413)	DS		ANAP ²⁴	Auto
Anode target Material	(0018,1191)	CS	0 to 1, 0 = W, 1= Mo	ANAP (1)	User/XRDI ⁽¹⁾
Filter Material	(0018,7050)	CS	0 to 1, 0 = Rh, 1= Mo	ANAP (1)	User/XRDI ⁽¹⁾
Filter Thickness Minimum	(0018,7052)	DS		ANAP (1)	Auto
Filter Thickness Maximum	(0018,7054)	DS		ANAP (1)	Auto
Grid	(0018,1166)	CS	0 to 1, 0 = Grid, 1 = No Grid	ANAP (1)	User/XRDI ⁽¹⁾
Grid Absorbing Material	(0018,7040)	LT		ANAP (1)	User/XRDI ⁽¹⁾
Grid Pitch	(0018,7044)	DS		ANAP (1)	User/XRDI ⁽¹⁾
Grid Thickness	(0018,7042)	DS		ANAP (1)	User/XRDI ⁽¹⁾
Exposure Control Mode	(0018,7060)	cs	- Manual - Automatic	ANAP (1)	User/XRDI ⁽¹⁾
Exposure Control Mode Description	(0018,7062)	LT		ANAP (1)	User/XRDI ⁽¹⁾
Phototimer Setting	(0018,7065)	DS		ANAP (1)	User/XRDI ⁽¹⁾
Image and Fluoroscopy Area Dose Product	(0018,115E)	DS		ANAP (1)	User/XRDI ⁽¹⁾
Grid Focal Distance	(0018,704C)	DS		ANAP (1)	User/XRDI ⁽¹⁾
Rectification Type	(0018,1156)	CS		ANAP (1)	Auto
		\	OI LUT		
VOI LUT Sequence	(0028,3010)	SQ		ANAP	Auto
>LUT Descriptor	(0028,3002)	SS		ANAP	Auto
>LUT Explanation	(0028,3003)	LO		ANAP	Auto
>LUT Data	(0028,3006)	SS		ANAP	Auto
Window Center	(0028,1050)	DS		ANAP	Auto
Window Width	(0028,1051)	DS		ANAP	Auto
Window Center & Width Explanation	(0028,1055)	LO		ANAP	Auto

Present when NX is configured for EI and not for Igm
Present when NX is configured for EI and not for Igm and when the dose statistic is complete or fixed
Present when NX is configured for EI and not for Igm and when the dose statistic is complete or fixed



HE/001355

Attribute Name	Tag	VR	Value	Presence of Value	Source		
Acquisition Context Sequence	(0040,0555)	SQ		EMPTY	Fixed		
> Value Type	(0040,A040)	CS		EMPTY	Fixed		
> Concept Name Code Sequence	(0040,A043)	SQ		EMPTY	Fixed		
> Referenced Frame numbers	(0040,A136)	US		EMPTY	Fixed		
> Numeric Value	(0040,A30A)	DS		EMPTY	Fixed		
> Measurement Units Code Sequence	(0040,08EA)	SQ		EMPTY	Fixed		
> Date	(0040,A121)	DT		EMPTY	Fixed		
> Time	(0040,A122)	TM		EMPTY	Fixed		
> Person Name	(0040,A123)	PN		EMPTY	Fixed		
> Text Value	(0040,A160)	UT		EMPTY	Fixed		
> Concept Code Sequence	(0040,A168)	SQ		EMPTY	Fixed		
Acquisition Context Description	(0040,0556)	ST		ANAP ⁽²⁾	Auto		
Private attributes							
Cassette orientation	(0019,10F5)	CS	LANDSCAPE or PORTRAIT	ALWAYS	Auto		

 $^{^{(1)}}$: Can only be available in case of XRDI. For details on the actual content, please refer to the XRDI Dicom Conformance statement.

6.1.1.4 MG

6.1.1.4.1 MG Image IOD

Table 6.1-6: IOD of Created MG Image SOP Instances

IE	Module	Reference	Presence of Module
Patient	Patient Identification	Table 6.1-1	ALWAYS
	Extended Patient	Table 6.1-1	If received from MWL
Study	General Study	Table 6.1-1	ALWAYS
	Patient Study	Table 6.1-1	ALWAYS
Series	General Series	Table 6.1-1	ALWAYS
	DX Series	Table 6.1-5	ALWAYS
	Mammography Series	Table 6.1-7	ALWAYS
Equipment	General Equipment	Table 6.1-1	ALWAYS
Image	General Image	Table 6.1-1	ALWAYS
	Image Pixel	Table 6.1-1	ALWAYS
	Display Shutter	Table 6.1-5	When shutter is applied
	DX Anatomy	Table 6.1-5	ALWAYS
	DX Image	Table 6.1-5	ALWAYS
	DX Detector	Table 6.1-5	ALWAYS
	X-Ray acquisition dose	Table 6.1-5	When the XRDI Module is installed
	X-Ray Collimator	Table 6.1-5	When the XRDI Module is installed
	DX Positioning	Table 6.1-5	
	Mammography Image	Table 6.1-7	ALWAYS
	VOI LUT	Table 6.1-5	ALWAYS
	Acquisition Context	Table 6.1-5	ALWAYS
	SOP Common	Table 6.1-1	ALWAYS



^{(2):} Never present

Page 82 of 97

Agfa HealthCare 10 May, 2011

6.1.1.4.2 MG Modules

Table 6.1-7: MG Module of Created SOP Instances

Attribute Name	Tag	VR	Value	Presence of Value	Source
		•	Series		
		Mammo	ography Series		
Modality	(0008,0060)	CS	MG	ALWAYS	Config
5	(00.40.00==)		Sequence that contains attributes from the		
Request Attributes Sequence	(0040,0275)	DS_	Imaging Service Request	ANAP	MWL
			uipment		
		Gener	al Equipment		
		or			
Pixel Padding Value	(0028,0120)	SS		ANAP	Auto
			Image		
		Mammo	ography Image		
B ***	(0040.4500)	00	Mammographic		
Positioner Type	(0018,1508)	CS	None	Always	Auto
Distance Source to detector	(0018,1110)	DS		ANAP	Auto
Distance Source to patient	(0018,1111)	DS		ANAP	Auto
Positioner Primary Angle	(0018,1510)	DS		ANAP	User/XRDI ²⁵
Positioner Secondary Angle	(0018,1511)	DS	R = right	ANAP	User/XRDI
			L = left		
Image Laterality	(0020,0062)	CS	B = both (e.g. cleavage)	ALWAYS	Auto
Organ Exposed	(0040,0318)	CS	BREAST	ALWAYS	Auto
Implant Present	(0028,1300)	DS	YES NO	ANAP	Config
View Code Sequence	(0054,0220)	CS		Always	Config / User
View Modifier Code Sequence	(0054,0222)	SQ		ANAP	Config / User
			age Pixel		
		US or			
Pixel Padding Range Limit	(0028,0121)	SS		ANAP	Auto

6.1.1.5 GSPS

6.1.1.5.1 GSPS IOD

Table 6.1-8: IOD of Created GSPS SOP Instances

IE	Module	Reference	Presence of Module
Patient	Patient Identification	Table 6.1-1	ALWAYS
	Extended Patient	Table 6.1-1	If received from MWL
Study	General Study	Table 6.1-1	ALWAYS
	Patient Study	Table 6.1-1	ALWAYS
Series	General Series	Table 6.1-1	ALWAYS
	Presentation Series	Table 6.1-9	ALWAYS
Equipment	General Equipment	Table 6.1-1	ALWAYS
Image	Presentation State	Table 6.1-9	ALWAYS

²⁵ Value is supplied by user of XRDI component in case of XRDI configuration



HE/001355

Page 83 of 97

IE	Module	Reference	Presence of Module
	Display Shutter	Table 6.1-9	When shutter is applied
	Bitmap Display Shutter	Table 6.1-9	When shutter is applied
	Overlay Plane	Table 6.1-9	When shutter is applied
	Displayed Area	Table 6.1-9	ALWAYS
	Graphic Annotation	Table 6.1-9	When graphic annotations are present
	Graphic Layer	Table 6.1-9	When graphic annotations are present
	Modality LUT	Table 6.1-9	ALWAYS
	Softcopy VOI LUT	Table 6.1-9	ALWAYS
	Softcopy Presentation LUT	Table 6.1-9	ALWAYS
	Spatial Transformation	Table 6.1-9	ALWAYS
	SOP Common	Table 6.1-1	ALWAYS

6.1.1.5.2 GSPS Modules

Table 6.1-9: GSPS Modules of Created SOP Instances

Attribute Name	Tag	VR	Value	Presence of Value	Source		
Series							
	Pres	sentation Seri	es				
Modality	(0008,0060)	CS	PR	ALWAYS	Fixed		
	Pres	sentation Sta	ite				
	Presentation S	State Identifica	ation Module				
Instance Number	(0020,0013)	IS		ALWAYS	Auto		
Content Label	(0070,0080)	CS	GSPS	ALWAYS	Auto		
Content Description	(0070,0081)	LO		Empty	Empty		
Presentation Creation Date	(0070,0082)	DA		ALWAYS	Auto		
Presentation Creation Time	(0070,0083)	TM		ALWAYS	Auto		
Content Creator's Name	(0070,0084)	PN		VNAP	Auto		
	Presentation S	State Relation	ship Module				
Referenced Series Sequence	(0008,1115)	SQ		ALWAYS	Auto		
>Series Instance UID	(0020,000E)	UI		ALWAYS	Auto		
>Referenced Image Sequence	(0008,1140)	SQ		ALWAYS	Auto		
>>Referenced SOP Class UID	(0008,1150)	UI		ALWAYS	Auto		
>>Referenced SOP Instance UID	(0008,1155)	UI		ALWAYS	Auto		
>> Referenced Frame Number	(0008,1160)	IS		ALWAYS	Auto		
	Preser	ntation State I	Mask				
Mask Subtraction Sequence	(0028,6100)	SQ		ANAP	Auto		
>Mask Operation	(0028,6101)	CS		ANAP	Auto		
> Contrast Frame Averaging	(0028,6112)	US		ANAP	Auto		
Recommended Viewing Mode	(0028,1090)	CS		ANAP	Auto		
Display Shutter							
Shutter Shape	(0018,1600)	CS		ANAP	User		
Shutter Left Vertical Edge	(0018,1602)	IS		ANAP	User		
Shutter Right Vertical Edge	(0018,1604)	IS		ANAP	User		
Shutter Upper Horizontal Edge	(0018,1606)	IS		ANAP	User		
Shutter Lower Horizontal Edge	(0018,1608)	IS		ANAP	User		
Vertices of the Polygonal Shutter	(0018,1620)	IS		ANAP	User		



Attribute Name	Tag	VR	Value	Presence of Value	Source				
	Bitma	p Display Shu	utter						
Shutter Shape	(0018,1600)	CS	BITMAP	ANAP	User				
Shutter Presentation Value	(0018,1622)	US	0	ANAP	User				
Shutter Overlay Group	(0018,1623)	US	6000	ANAP	Auto				
	Overlay Plane								
Overlay Rows	(60xx,0010)	US		ANAP	Auto				
Overlay Columns	(60xx,0011)	US		ANAP	Auto				
Overlay Description	(60xx,0022)	LO	Background darkening	ANAP	Auto				
Overlay Type	(60xx,0040)	CS	G	ANAP	Auto				
Overlay Subtype	(60xx,0045)	LO	AUTOMATED	ANAP	Auto				
Overlay Origin	(60xx,0050)	SS	1	ANAP	Auto				
Overlay Bits Allocated	(60xx,0100)	US	1	ANAP	Auto				
Overlay Bit Position	(60xx,0102)	US	0	ANAP	Auto				
Overlay Activation Layer	(60xx,1001)	CS		ANAP	Auto				
Overlay Label	(60xx,1500)	LO	Mask image	ANAP	Auto				
Overlay Data	(60xx,3000)	OB or OW		ANAP	Auto				
	Di	isplayed Area	l						
Displayed Area Selection Sequence	(0070,005A)	SQ		ALWAYS	Auto				
>Referenced Image Sequence	(0008,1140)	SQ		ANAP	Auto				
>>Referenced SOP Class UID	(0008,1150)	UI		ANAP	Auto				
>>Referenced SOP Instance UID	(0008,1155)	UI		ANAP	Auto				
>Displayed Area Top Left Hand Corner	(0070,0052)	SL		ALWAYS	Auto				
>Displayed Area Bottom Right Hand Corner	(0070,0053)	SL		ALWAYS	Auto				
>Presentation Size Mode	(0070,0100)	CS	SCALE TO FIT	ALWAYS	Auto				
>Presentation Pixel Spacing	(0070,0101)	DS		ALWAYS	Auto				
> Presentation Pixel Aspect Ratio	(0070,0102)	IS		ANAP	Auto				
> Presentation Pixel Magnification Ratio	(0070,0103)	FL		ANAP	Auto				
	Spatia	al Transforma	ition						
Image Rotation	(0070,0042)	US		ANAP	User				
Image Horizontal Flip	(0070,0041)	CS		ANAP	User				
	Gra	phic Annotati	on						
Graphic Annotation Sequence	(0070,0001)	SQ		ALWAYS	User				
>Referenced Image Sequence	(0008,1140)	SQ		ALWAYS	Auto				
>>Referenced SOP Class UID	(0008,1150)	UI		ALWAYS	Auto				
>>Referenced SOP Instance UID	(0008,1155)	UI		ALWAYS	Auto				
>>Referenced Frame number	(0008,1155)	IS							
>Graphic Layer	(0070,0002)	CS		ALWAYS	Auto				
>Text Object Sequence	(0070,0008)	SQ		ANAP	Auto				
>>Bounding Box Annotation Units	(0070,0003)	CS	PIXEL	ANAP	Auto				
>>Anchor Point Annotation Units	(0070,0004)	CS	PIXEL	ANAP	Auto				
>>Unformatted Text Value	(0070,0006)	ST		ANAP	Auto				
>>Bounding Box Top Left Hand Corner	(0070,0010)	FL		ANAP	Auto				
>>Bounding Box Bottom Right Hand Corner	(0070,0011)	FL		ANAP	Auto				
>>Bounding Box Text Horizontal	(0070,0012)	CS		ANAP	Auto				



Attribute Name	Tag	VR	Value	Presence of Value	Source		
Justification							
>>Anchor Point	(0070,0014)	FL		ANAP	Auto		
>>Anchor Point Visibility	(0070,0015)	CS		ANAP	Auto		
>Graphic Object Sequence	(0070,0009)	SQ		ANAP	Auto		
>>Graphic Annotation Units	(0070,0005)	CS		ANAP	Auto		
>>Graphic Dimensions	(0070,0020)	US		ANAP	Auto		
>>Number of Graphic Points	(0070,0021)	US		ANAP	Auto		
>>Graphic Data	(0070,0022)	FL		ANAP	Auto		
>>Graphic Type	(0070,0023)	CS		ANAP	Auto		
>>Graphic Filled	(0070,0024)	CS		ANAP	Auto		
	Softcop	y Presentatio	n LUT				
Presentation LUT Shape	(2050,0020)	CS	IDENTITY	ALWAYS	Auto		
	G	raphic Layer					
Graphic Layer Sequence	(0070,0060)	SQ		ALWAYS	Auto		
>Graphic Layer	(0070,0002)	CS		ALWAYS	Auto		
>Graphic Layer Order	(0070,0062)	IS		ALWAYS	Auto		
>Graphic Layer Recommended Display Grayscale Value	(0070,0066)	US		ANAP	Auto		
>Graphic Layer Recommended Display RGB Value	(0070,0067)	US		ANAP	Auto		
>Graphic Layer Description	(0070,0068)	LO		ANAP	Auto		
	N	Modality LUT					
Rescale Intercept	(0028,1052)	DS		ANAP	Auto		
Rescale Slope	(0028,1053)	DS		ANAP	Auto		
Rescale Type	(0028,1054)	LO		ANAP	Auto		
VOILUT							
VOI LUT Sequence	(0028,3010)	SQ		ANAP	Auto		
>LUT Descriptor	(0028,3002)	SS		ANAP	Auto		
>LUT Explanation	(0028,3003)	LO		ANAP	Auto		
>LUT Data	(0028,3006)	SS		ANAP	Auto		
Window Center	(0028,1050)	DS		ANAP	Auto		
Window Width	(0028,1051)	DS		ANAP	Auto		
Window Center & Width Explanation	(0028,1055)	LO		ANAP	Auto		

6.1.1.6 X-Ray Radiation Dose SR Storage

6.1.1.6.1 X-Ray Radiation Dose SR IOD

Table 6.1-10: IOD of Created X-Ray Radiation Dose SR SOP Instances

IE	Module	Reference	Presence of Module
Patient	Patient	Table 6.1-11	
	Patient Identification	Table 6.1-11	
	Patient Demographic	Table 6.1-11	
	Patient Medical	Table 6.1-11	
Study	General Study	Table 6.1-11	
	Patient Study	Table 6.1-11	



Page 86 of 97

Agfa HealthCare 10 May, 2011

IE	Module	Reference	Presence of Module
Series	SR Document Series	Table 6.1-11	
Equipment	General Equipment	Table 6.1-11	
	Enhanced General Equipment	Table 6.1-11	
Document	SR Document General	Table 6.1-11	
	SR Document Content	Table 6.1-12	
	SOP Common	Table 6.1-11	

6.1.1.6.2 X-Ray Radiation Dose SR Modules

Table 6.1-11: X-Ray Radiation Dose SR Modules of Created SOP Instances

Attribute Name	Tag	VR	Value	Presence of Value	Source				
Patient									
	Patient Identification								
Patient's Name	(0010,0010)	PN		VNAP	User / MWL				
Patient ID	(0010,0020)	LO		VNAP	User / MWL				
Issuer of Patient ID	(0010,0021)	LO		ANAP	MWL				
Other Patient IDs	(0010,1000)	LO		ANAP	MWL / MWL				
Other Patient Names	(0010,1001)	PN		ANAP	MWL				
Patient's Birth Name	(0010,1005)	PN		ANAP	MWL				
Patient's Mother's Birth Name	(0010,1060)	PN		ANAP	MWL				
Medical Record Locator	(0010,1090)	LO		ANAP	MWL				
	Р	atient I	Demographic						
Patient's Age	(0010,1010)	AS		ANAP	User / MWL				
Occupation	(0010,2180)	SH		ANAP	MWL				
Confidentiality Constraint on Patient Data Description	(0040,3001)	LO		ANAP	MWL				
Patient's Birth Date	(0010,0030)	DA		VNAP	User / MWL				
Patient's Birth Time	(0010,0032)	TM		VNAP	User / MWL				
Patient's Sex	(0010,0040)	CS		VNAP	User / MWL				
Patient's Insurance Plan Code Sequence	(0010,0050)	SQ		ANAP	MWL				
> Code Sequence									
> Patient's Primary Language Code Modifier Sequence	(0010,0102)	SQ		ANAP	MWL				
>> Code Sequence									
Patient's Size	(0010,1020)	DS		ANAP	User / MWL				
Patient's Weight	(0010,1030)	DS		ANAP	User / MWL				
Patient's Address	(0010,1040)	LO		ANAP	MWL				
Military Rank	(0010,1080)	LO		ANAP	User / MWL				
Branch of Service	(0010,1081)	LO		ANAP	User / MWL				
Country of Residence	(0010,2150)	LO		ANAP	MWL				
Region of Residence	(0010,2152)	LO		ANAP	MWL				
Patient's Telephone Numbers	(0010,2154)	SH		ANAP	MWL				
Ethnic Group	(0010,2160)	SH		ANAP	User / MWL				
Patient's Religious Preference	(0010,21F0)	LO		ANAP	MWL				
Patient Comments	(0010,4000)	LT		ANAP	User / MWL				
Patient's Institution Residence	(0038,0400)	LO		ANAP	MWL				



Attribute Name	Tag	VR	Value	Presence of Value	Source
Referenced Patient Sequence	(0008,1120)	SQ		ANAP	MWL
>Referenced SOP Class UID	(0008,1150)	UI		ANAP	MWL
>Referenced SOP Instance UID	(0008,1155)	UI		ANAP	MWL
		Patie	nt Medical	<u>'</u>	
Medical Alerts	(0010,2000)	LO		ANAP	MWL
Contrast Allergies	(0010,2110)	LO		ANAP	MWL
Smoking Status	(0010,21A0)	CS		ANAP	User / MWL
Pregnancy Status	(0010,21C0)	US		ANAP	User / MWL
Last Menstrual Date	(0010,21D0)	DA		ANAP	User / MWL
Special Needs	(0038,0050)	LO		ANAP	MWL
Patient State	(0038,0500)	LO		ANAP	MWL
Additional Patient's History	(0010,21B0)	LT		ANAP	MWL
Sex neutered	(0010,2203)	CS		VNAP	
	1 ()		Study	•	
			eral Study		
Study Instance UID	(0020,000D)	UI		ALWAYS	MWL / Auto
Study Date	(0008,0020)	DA		VNAP	Auto
Study Time	(0008,0030)	TM		VNAP	Auto
Referring Physician's Name	(0008,0090)	PN		VNAP	User / MWL
Referring Physician Identification	(0000,000)				
Sequence	(0008,0096)	SQ		ANAP	MWL
Study ID	(0020,0010)	SH		VNAP	Auto / MWL
Accession Number	(0008,0050)	SH		VNAP	User / MWL
Study Description	(0008,1030)	LO		ANAP	Auto
Physician(s) of Record	(0008,1048)	PN		ANAP	MWL
Physician(s) of Record Identification Sequence	(0008,1049)	SQ		ANAP	MWL
Name of Physician(s) Reading Study	(0008,1060)	PN		ANAP	MWL
Physician(s) Reading Study Identification Sequence	(0008,1062)	SQ		ANAP	User
Referenced Study Sequence	(0008,1110)	SQ		ANAP	MWL
>Referenced SOP Class UID	(0008,1150)	UI		ANAP	MWL
>Referenced SOP Instance UID	(0008,1155)	UI		ANAP	MWL
Procedure Code Sequence	(0008,1032)	SQ		ANAP	MWL
		Patie	ent Study		
Admitting Diagnoses Description	(0008,1080)	LO		ALWAYS	MWL
Admitting Diagnoses Code					
Sequence	(0008,1084)	SQ		ALWAYS	MWL
			Series		
			ument Series	41344345	
Modality	(0008,0060)	CS		ALWAYS	
Series Instance UID	(0020,000E)	UI	Different for each image	ALWAYS	Auto
Series Number	(0020,0011)	IS		ALWAYS	Auto
Series Date	(0008,0021)	DA		ANAP	
Series Time	(0008,0031)	TM		ANAP	
Series Description	(0008,103E)	LO	Radiation Dose Information	ALWAYS	
Series Description Code Sequence	(0008,103F)	SQ		ANAP	
Referenced Performed Procedure Step Sequence	(0008,1111)	SQ		ALWAYS	



Attribute Name	Tag	VR	Value	Presence of Value	Source				
>Referenced SOP Class UID	(0008,1150)	UI		ALWAYS					
>Referenced SOP Instance UID	(0008,1155)	UI		ALWAYS					
Equipment									
	(Genera	l Equipment						
Institution Name	(0008,0080)	LO		ANAP	MWL/ Config				
Institution Address	(0008,0081)	ST		ANAP	MWL /Config				
Station Name	(0008,1010)	SH		ANAP	Auto				
Institutional Department Name	(0008,1040)	LO		ANAP	MWL/ Config				
Gantry ID	(0018,1008)	LO		ANAP	Auto				
Spatial Resolution	(0018,1050)	DS		ANAP					
Date of Last Calibration	(0018,1200)	DA		ANAP					
Time of Last Calibration	(0018,1201)	TM		ANAP					
Pixel Padding Value	(0028,0120)			ALWAYS					
	Enhar	nced G	eneral Equipment						
Manufacturer	(0008,0070)	LO		ALWAYS					
Manufacturer's Model Name	(0008,1090)	LO		ALWAYS					
Device Serial Number	(0018,1000)	LO		ALWAYS					
Software Versions	(0018,1020)	LO		ALWAYS					
		Do	cument	1	-				
	SF	R Docu	ment General						
Instance Number	(0020,0013)	CS		ALWAYS	Auto				
Preliminary Flag	(0040,A496)	CS		ANAP					
Completion Flag	(0040,A491)	CS		ALWAYS					
Completion Flag Description	(0040,A492)	LO		ANAP					
Verification Flag	(0040,A493)	CS		ALWAYS					
Content Date	(0008,0023)	DA		ALWAYS					
Content Time	(0008,0033)	TM		ALWAYS					
Verifying Observer Sequence	(0040,A073)	SQ		ALWAYS					
>Verifying Observer Name	(0040,A075)	PN		ALWAYS					
>Verifying Observer Identification Code Sequence	(0040,A088)	SQ		VNAP					
>>Include 'Code Sequence Macro'									
>Verifying Organization	(0040,A027)	LO		ALWAYS					
>Verification DateTime	(0040,A030)	DT		ALWAYS					
Author Observer Sequence	(0040,A078)	SQ		ANAP					
> Code sequence									
Participant Sequence	(0040,A07A)	SQ		ANAP					
>Participation Type	(0040,A080)	CS		ALWAYS					
>Participation DateTime	(0040,A082)	DT		VNAP					
>Include 'Identified Person or Device Macro'									
Custodial Organization Sequence	(0040,A07C)	SQ		ANAP					
>Institution Name	(0008,0080)	LO		VNAP					
>Institution Code Sequence	(0008,0082)	SQ							
>>Include 'Code Sequence Macro'									
Predecessor Documents Sequence	(00.15.15.55)								
[1n]	(0040,A360)	SQ		ALWAYS					
> Study Instance UID	(0020,000D)	UI		ALWAYS					
> Referenced Series Sequence [1n]	(0008,1115)	SQ		ALWAYS					



Attribute Name	Tag	VR	Value	Presence of Value	Source
>> Series Instance UID	(0020,000E)	UI		ALWAYS	
>> Retrieve AE Title	(0008,0054)	AE		ANAP	
>> Retrieve Location UID	(0040,E011)	UI		ANAP	
>> Storage Media File-Set ID	(0088,0130)	SH		ANAP	
>> Storage Media File-Set UID	(0088,0140)	UI		ANAP	
>> Referenced SOP Sequence	(0008,1199)	SQ		ALWAYS	
>>> Referenced SOP Class UID	(0008,1150)	UI		ALWAYS	
>>> Referenced SOP Instance UID	(0008,1155)	UI		ALWAYS	
>>> Purpose of Reference Code Sequence	(0040,A170)	SQ		ANAP	
>>>> Include 'Code Sequence Macro'					
>>> Referenced Digital Signature Sequence	(0400,0402)	SQ		ANAP	
>>> Digital Signature UID	(0400,0100)	UI		ALWAYS	
>>> Signature	(0400,0120)	ОВ		ALWAYS	
>>> Referenced SOP Instance MAC Sequence	(0400,0403)	SQ		ANAP	
>>>> MAC Calculation Transfer Syntax UID	(0400,0010)	UI		ALWAYS	
>>> MAC Algorithm	(0400,0010)	CS		ALWAYS	
		AT		ALWAYS	
>>> Data Elements Signed	(0400,0020)			_	
>>> MAC	(0400,0404)	OB		ALWAYS	
Identical Documents Sequence >Include ' Hierarchical SOP Instance Reference Macro'	(0040,A525)	SQ		ALWAYS	
Referenced Request Sequence [1n]	(0040,A370)	SQ		ALWAYS	
>Study Instance UID	(0020,000D)	UI		ALWAYS	
>Referenced Study Sequence	(0008,1110)	SQ		VNAP	
>> Include 'SOP Instance Reference Macro'					
>Accession Number	(0008,0050)	SH		VNAP	
>Issuer of Accession Number Sequence	(0008,0051)	SQ		ANAP	
>>Include HL7v2 Hierarchic Designator Macro					
>Placer Order Number/Imaging Service Request	(0040,2016)	LO		VNAP	
>Order Placer Identifier Sequence	(0040,0026)	SQ		ANAP	
>>Include HL7v2 Hierarchic Designator Macro					
>Filler Order Number/Imaging Service Request	(0040,2017)	LO		VNAP	
>Order Filler Identifier Sequence >>Include HL7v2 Hierarchic Designator Macro	(0040,0027)	SQ		ANAP	
>Requested Procedure ID	(0040,1001)	SH		VNAP	
>Requested Procedure Description	(0032,1060)	LO		ALWAYS	
>Requested Procedure Code					
Sequence	(0032,1064)	SQ		VNAP	
>>Include 'Code Sequence Macro' >Reason for the Requested	(0040 4000)	1.0		ALMANO	
Procedure >Reason for Requested Procedure	(0040,1002)	LO		ALWAYS	
Code Sequence	(0040,100A)	SQ		ALWAYS	



Attribute Name	Tag	VR	Value	Presence of Value	Source
>>Include 'Code Sequence Macro'					
Performed Procedure Code					
Sequence [0n]	(0040,A372)	SQ		ALWAYS	
> Code Value	(0008,0100)	SH		ALWAYS	
> Coding Scheme Designator	(0008,0102)	SH		ALWAYS	
> Coding Scheme Version	(0008,0103)	SH		ALWAYS	
> Code Meaning	(0008,0104)	LO		ALWAYS	
Current Requested Procedure Evidence Sequence	(0040,A375)	SQ		ALWAYS	
>Include ' Hierarchical SOP Instance Reference Macro'					
Pertinent Other Evidence	(0040 4305)	00		A1 \A/A\/C	
Sequence >Include ' Hierarchical SOP	(0040,A385)	SQ		ALWAYS	
Instance Reference Macro'					
Referenced Instance Sequence	(0008,114A)	SQ		ALWAYS	
>Include 'SOP Instance Reference Macro'					
>Purpose of Reference Code					
Sequence	(0040,A170)	SQ		ALWAYS	
		SOP	Common	<u> </u>	
SOP Class UID	(0008,0016)	UI		ALWAYS	
SOP Instance UID	(0008,0018)	UI		ALWAYS	
Specific Character Set	(0008,0005)	CS		ALWAYS	
Instance Creation Date	(0008,0012)	DA		ANAP	
Instance Creation Time	(0008,0013)	TM		ANAP	
Instance Creator UID	(0008,0014)	UI		ANAP	
Related General SOP Class UID	(0008,001A)	UI		ANAP	
Original Specialized SOP Class UID	(0008,001B)	UI		ANAP	
Coding Scheme Identification					
Sequence	(0008,0110)	SQ		ANAP	
>Coding Scheme Designator	(0008,0102)	SH		ALWAYS	
>Coding Scheme Registry	(0008,0112)	LO		ALWAYS	
>Coding Scheme UID	(0008,010C)	UI		ALWAYS	
>Coding Scheme External ID	(0008,0114)	ST		VNAP	
>Coding Scheme Name	(0008,0115)	ST		ANAP	
>Coding Scheme Version	(0008,0103)	SH		ANAP	
>Coding Scheme Responsible	(0000 0440)	СТ		ANAD	
Organization	(0008,0116)	ST		ANAP	
Timezone Offset From UTC	(0008,0201)	SH		ANAP	
Contributing Equipment Sequence > Purpose of Reference Code	(0018,A001)	SQ		ALWAYS	
Sequence	(0040,A170)	SQ		ALWAYS	
>> Code Value, Code Meaning,	(**************************************				
> Manufacturer	(0008,0070)	LO		ALWAYS	
>Institution Name	(0008,0080)	LO		ANAP	
>Institution Address	(0008,0081)	ST		ANAP	
>Station Name	(0008,0081)	SH		ANAP	
>Institutional Department Name	(0008,1010)	LO		ANAP	
'	, ,				
>Operators' Name	(0008,1070)	PN		ANAP	
>Operator Identification Sequence	(0008,1072)	SQ		ANAP	



Document No.001355, Revision 1.0 Livelink NodelD 32631858

Attribute Name	Tag	VR	Value	Presence of Value	Source
>>Include 'Person Identification Macro'				ANAP	
>Manufacturer's Model Name	(0008,1090)	LO		ANAP	
>Device Serial Number	(0018,1000)	LO		ANAP	
>Software Versions	(0018,1020)	LO		ANAP	
>Spatial Resolution	(0018,1050)	DS		ANAP	
>Date of Last Calibration	(0018,1200)	DA		ANAP	
>Time of Last Calibration	(0018,1201)	TM		ANAP	
>Contribution DateTime	(0018,A002)	DT		ANAP	
>Contribution Description	(0018,A003)	ST		ANAP	
Instance Number	(0020,0013)	IS		ANAP	
SOP Instance Status	(0100,0410)	CS		ANAP	
SOP Authorization DateTime	(0100,0420)	DT		ANAP	
SOP Authorization Comment	(0100,0424)	LT		ANAP	
Authorization Equipment Certification Number	(0100,0426)	LO		ANAP	
> Include 'Digital Signatures Macro'					
Encrypted Attributes Sequence	(0400,0500)	SQ		ALWAYS	
> Code sequence					
Original Attributes Sequence	(0400,0561)	SQ		ANAP	
> Code sequence					
HL7 Structured Document Reference Sequence	(0040,A390)	SQ		ALWAYS	



HE/001355 Page 92 of 97

Agfa HealthCare 10 May, 2011

Table 6.1-12: SR Document Content

Report	Line	Reference	Attribute	VM	Req	Condition	Value	Units
ID	Number	ID			Type			
1		TID 10001	X-Ray Radiation Dose	1	M			
1.1	1	113701	X-Ray Radiation Dose Report					
			Container					
1.2	2	121058	Procedure reported	1	M		"Projection X-Ray" / "Mammography"	
1.2.1	3	G-C0E8	Has Intent	1	M		"Diagnostic Intent"	
1.3	4	TID 1002	Observer Context	1-n	M			
1.3.1	1	121005	Observer Type	1	MC	IF Observer type is device	"Device"	
1.3.2	3	TID 1004	Device Observer Identifying	1	MC	IFF row 1 value is "Device"		
			Attributes Container					
1.3.2.1	1	121012	Device Observer UID	1	M		"1.3.51.0.7.1104921769.4906.39497.36025.41322.419	
							11.30231"	
1.3.2.2	2	121013	Device Observer Name	1	U		NX workstation Name	
1.3.2.3	3	121014	Device Observer Manufacturer	1	U		"Agfa"	
1.3.2.4	4	121015	Device Observer Model Name	1	U		"NX"	
1.3.2.5	5	121016	Device Observer Serial Number	1	U		XX-XX-XX-XX-XX	
1.4	5	113705	Scope of Accumulation	1	М		"Performed Procedure Step"	
1.4.1	6	121126	Performed Procedure Step SOP	1	М		MPPSInstanceUID	
			instance UID					
1.5	7	TID 10002	Accumulated X-Ray Dose	1	MC	IFF single plane system		
			Data					
1.5.1	1	113702	Accumulated X-Ray Dose Data	1	М			
			Container					
1.5.2	2	113764	Acquisition Plane	1	M		"Single Plane"	
1.5.3	3	122505	Calibration Container	1-n	MC	IFF Calibration Data is available		
1.5.3.1	4	113794	Dose Measurement Device	1	M		"Dosimeter"	
1.5.3.2	5	113723	Calibration Date	1	М			
1.5.3.3	6	122322	Calibration Factor	1	М			No units
1.5.3.4	7	113763	Calibration Uncertainty	1	М			Percent
1.5.3.5	8	113724	Calibration Responsible Party	1	М			
1.5.4	10	TID 10004	Accumulated Projection X-	1	MC	XOR row 11, 12; IFF TID(10001) Row		
			Ray Dose			2 = "Projection X-Ray"		
1.5.4.1	1	113722	Dose Area Product Total	1	М			Gym2
1.5.4.2	2	113725	Dose (RP) Total	1	MC	IF any of the values of TID (10001)		Gy
			, ,			Row 14 are not "MPPS Content". May		'
						be present otherwise.		



Page 93 of 97

Document No.001355, Revision 1.0 Livelink NodelD 32631858

Report ID	Line Number	Reference ID	Attribute	VM	Req Type	Condition	Value	Units
1.5.4.3	6	113727	Acquisition Dose Area Product Total	1	М			Gym2
1.5.4.4	7	113729	Acquisition Dose (RP) Total	1	MC	IF any of the values of TID (10001) Row 14 are not "MPPS Content". May be present otherwise.		Gy
1.5.4.5	8	113855	Total Acquisition Time	1	M			S
1.5.4.6	11	113780	Reference Point Definition	1	MC	IF Row 2 or Row 7 is present AND Row 10 is not present		
1.5.5	11	TID 10005	Accumulated Mammography X-Ray Dose	1	MC	XOR row 10, 12; IFF TID(10001) Row 2 = "Mammography"		
1.5.5.1	1	111637	Accumulated Average Glandular Dose	1-2	М			dGy
1.5.5.2	2	G-C171	Laterality	1	М		"Left breast" / "Right breast" / "Both breasts"	
1.6	10	TID 10003	Irradiation Event X-Ray Data	1-n	М		Ŭ T	
1.6.1	1	113706	Irradiation Event X-Ray Data Container	1	М			
1.6.2	2	113764	Acquisition Plane	1	М		"Single Plane"	
1.6.3	3	111526	DateTime Started	1	М			
1.6.4	4	113721	Irradiation Event Type	1	М		"Stationary Acquisition"	
1.6.4.1	7	G-C171	Laterality	1	UC	IF anatomy is bi-lateral	"Right" / "Left" / "Right and left" / "Unilateral"	
1.6.5	8	113780	Reference Point Definition	1	MC	IF Row 13 or Row 14 is present AND Row 9 is not present		
1.6.6	10	113769	Irradiation Event UID	1	М			
1.6.7	11	122130	Dose Area Product	1	MC	IFF TID(10001) Row 2 = "Projection X-Ray"		Gym2
1.6.8	12	111631	Average Glandular Dose	1	MC	IFF TID(10001) Row 2 = "Mammography"		dGy
1.6.9	13	113738	Dose (RP)	1	MC	IFF TID(10001) Row 2 = "Projection X-Ray" AND any of the values of TID (10001) Row 14 are not "MPPS Content"		Gy
1.6.10	14	111636	Entrance Exposure at RP	1	MC	IFF TID(10001) Row 2 = "Mammography"		mGy
1.6.11	15	112011	Positioner Primary Angle	1	UC	XOR row 19		0
1.6.12	16	112012	Positioner Secondary Angle	1	UC	XOR row 19		0
1.6.13	20	113790	Collimated Field Area	1	U			m2
1.6.14	21	113771	X-Ray Filters Container	1-n	U			
1.6.14.1	22	113772	X-Ray Filter Type	1	U		"Strip filter" / "Wedge filter" / "Butterfly filter" / "No filter"	



Page 94 of 97

Document No.001355, Revision 1.0 Livelink NodelD 32631858

Report ID	Line Number	Reference ID	Attribute	VM	Req Type	Condition	Value	Units
1.6.14.2	23	113757	X-Ray Filter Material	1	U			
1.6.14.3	24	113758	X-Ray Filter Thickness Minimum	1	U			mm
1.6.14.4	25	113773	X-Ray Filter Thickness Maximum	1	U			mm
1.6.15	30	113733	KVP	1-n	U			kV
1.6.16	31	113734	X-Ray Tube Current	1-n	U			mA
1.6.17	32	113735	Exposure Time	1	U			ms
1.6.18	34	113736	Exposure	1	U			uAs
1.6.19	35	113766	Focal Spot Size	1	U			mm
1.6.20	36	113742	Irradiation Duration	1	U			mA
1.6.21	37	113767	Average X-Ray Tube Current	1	U			
1.6.22	45	123014	Target Region	1	М			
1.6.23	46	111632	Anode Target Material	1	U			
1.6.24	47	111633	Compression Thickness	1	U			mm
1.6.25	53	TID 1021	Device Participant	1	MC	Required if the irradiating device is not the recording device XOR row 54; IF TID (10001) Row 2 is not "Cassette-based X-Ray"		
1.6.25.1	1	113876	Device Role in Procedure	1	M	-	"Irradiating Device"	
1.6.25.2	2	113877	Device Name	1	U			
1.6.25.3	3	113878	Device Manufacturer	1	M			
1.6.25.4	4	113879	Device Model Name	1	M			
1.6.25.5	5	113880	Device Serial Number	1	M			
1.6.25.6	6	121012	Device Observer UID	1	М			
1.6.26	55	113795	Acquired Image	1-n	MC	IFF image object is created for this irradiation event		
1.6.27	56	113845	Exposure Index	1	U			No units
1.6.28	57	113846	Target Exposure Index	1	U			No units
1.6.29	58	113847	Deviation Index	1	U			No units
1.7	14	113854	Source of Dose Information	1-n	M		"Automated Data Collection"	



6.2 Attribute Mapping

The relationships between attributes received via Modality Worklist, stored in acquired images and communicated via MPPS are summarized in Table 6.2-1.

Table 6.2-1: Attribute Mapping between Modality Worklist, Image and MPPS

Modality Worklist	Image IOD	MPPS IOD
Patient Name	Patient Name	Patient Name
Patient ID	Patient ID	Patient ID
Patient's Birth Date	Patient's Birth Date	Patient's Birth Date
Patient's Sex	Patient's Sex	Patient's Sex
Patient's Weight	Patient's Weight	
Referring Physician's Name	Referring Physician's Name	
		Scheduled Step Attributes Sequence
Study Instance UID	Study Instance UID	> Study Instance UID
Referenced Study Sequence	Referenced Study Sequence	> Referenced Study Sequence
Accession Number	Accession Number	> Accession Number
	Request Attributes Sequence	
Requested Procedure ID	> Requested Procedure ID	> Requested Procedure ID
Requested Procedure Description		> Requested Procedure Description
Scheduled Procedure Step ID	> Scheduled Procedure Step ID	> Scheduled Procedure Step ID
Scheduled Procedure Step Description	> Scheduled Procedure Step Description	> Scheduled Procedure Step Description
Scheduled Protocol Code Sequence	> Scheduled Protocol Code Sequence	
	Performed Protocol Code Sequence	Performed Protocol Code Sequence
	Study ID	Study ID
	Performed Procedure Step ID	Performed Procedure Step ID
	Performed Procedure Step Start Date	Performed Procedure Step Start Date
	Performed Procedure Step Start Time	Performed Procedure Step Start Time
	Performed Procedure Step Description	Performed Procedure Step Description
	Comments on the Performed Procedure Step	Comments on the Performed Procedure Step
		Performed Series Sequence
Scheduled Performing Physician's Name	Performing Physician's Name	> Performing Physician's Name
Requested Procedure Code Sequence		Procedure Code Sequence
	Referenced Study Component Sequence	
	> Referenced SOP Class UID	SOP Class UID
	> Referenced SOP Instance UID	SOP Instance UID
	Protocol Name	Protocol Name



6.3 Grayscale Image Consistency

The display monitor attached to NX 2.0.8600/3.0.8600 can be calibrated according to the Grayscale Standard Display Function (GSDF).



6.4 Veterinary Extensions

This section lists the DICOM attributes that are supported by NX 2.0.8600/3.0.8600 for the veterinary market. The attributes have been incorporated based on DICOM correction item CP-643.

Attribute Name Tag		VR	Value	Presence of Value	Source				
Patient									
Patient species description	(0010,2201)	LO			User/MWL				
Patient breed description	(0010,2292)	LO		ANAP	User/MWL				
Breed registration sequence	(0010,2294)	SQ		ANAP	User/MWL				
> Breed registration number	(0010,2295)	LO			User/MWL				
> Breed registry code sequence	(0010,2296)	SQ			User/MWL				
Responsible person	(0010,2297)	PN		ANAP	MWL				
Responsible person Role	(0010,2298)	PN		ANAP	MWL				
Responsible organization	(0010,2299)	LO		ANAP	MWL				
Patient's Sex Neutered	(0010,2203)	CS		ANAP	User/MWL				





Details as of PDF Creation Date

Document Metadata

Boodinent Metadata	
Title:	001355_NX 2.0.8600/3.0.8600 DICOM Conformance Statement
Livelink ID:	32631858
Version#:	6
Version Date:	2011/04/28 04:34 PM CET
Status:	Approved on 2011/05/10 10:44 AM CET
Owner:	Peter Buytaert (awabr)
Created By:	Peter Buytaert (awabr)
Created Date:	2011/03/04 04:35 PM CET
PDF Creation Date:	2011/05/10 10:45 AM CET

This document was approved by:

Signatures:

- 1. John Gibbs (ambcj) on 2011/05/03 09:43 AM CET
- 2. Ludo De Potter (amets) on 2011/05/03 11:17 AM CET
- 3. Bruno Laffin (nawyv) on 2011/04/29 04:24 PM CET
- 4. Koen Fabri (amlse) on 2011/05/06 01:51 PM CET

Detailed Approver History:

Approval Workflow started on 2011/04/28 04:37 PM CET

- Approval task originally assigned to and completed by John Gibbs (ambcj) on 2011/05/03 09:43 AM CET
- Approval task originally assigned to and completed by Ludo De Potter (amets) on 2011/05/03 11:17 AM CET
- Approval task originally assigned to and completed by Koen Fabri (amlse) on 2011/05/06 01:51 PM CET
- Approval task originally assigned to and completed by Bruno Laffin (nawyv) on 2011/04/29 04:24 PM CET

Version & Status History

Version#	Date Created	Status
6	2011/04/28 04:34 PM CET	Approved - 2011/05/10
	ĺ	

5	2011/04/14 04:47 PM CET	
4	2011/03/22 05:05 PM CET	Approval Cancelled - 2011/04/14 Reviewed - 2011/03/28
3	2011/03/18 02:48 PM CET	
2	2011/03/04 04:40 PM CET	
1	2011/03/04 04:35 PM CET	